# 2014 FIA World Rally Championship Sporting Regulations

# **INDEX**

GENE	GENERAL PRINCIPLES		
1.	GENERAL CHAMPIONSHIP CONDITIONS10		
1.1	APPLICATION		
1.2	OFFICIAL LANGUAGE		
1.3	INTERPRETATION		
1.4	DATE OF APPLICATION		
2.	DEFINITIONS		
2.1	BULLETIN		
2.2	COMMUNICATION		
2.3	CONTROL AREAS11		
2.4	CREW		
2.5	DECISION		
2.6	END OF THE RALLY		
2.7	EUROPE		
2.8	LINKS		
2.9	NEUTRALISATION		
2.10	PARC FERMÉ		
2.11 2.12	PROHIBITED SERVICE RECONNAISSANCE		
2.12	RECONNAISSANCE TIMETABLE		
2.13	REGROUP		
2.15	ROAD SECTION		
2.16	SECTION OF THE RALLY		
2.17	SERVICE		
2.18	START OF RALLY12		
2.19	SUPER SPECIAL STAGE		
2.20	TESTING		
2.21	TIME CARD		
OFFI	CIALS		
3.	OFFICIALS AND DELEGATES		
3.1	STEWARDS		
3.2	FIA DELEGATES		
3.3	COMPETITORS' RELATIONS OFFICER(S) (CRO)		
ELIGI	BLE CARS		
4.	CARS ELIGIBLE TO ENTER WRC RALLIES13		
4.1	ADDITIONAL REQUIREMENTS FOR WORLD RALLY CARS AND S2000-RALLY (1.6L TURBO) CARS		
4.2	ADDITIONAL REQUIREMENTS FOR CARS TO PARTICIPATE IN THE FIA WRC 2 CHAMPIONSHIP		
4.3 4.4	ADDITIONAL REQUIREMENTS FOR CARS TO PARTICIPATE IN THE FIA WRC 3 CHAMPIONSHIP		
4.4	CLASSES OF CARS14		
CHAN	IPIONSHIPS & POINTS		
_	THE OHAMBIONOUS DECLUBERATION		
<b>5</b> .	THE CHAMPIONSHIP REQUIREMENTS		
5.1	CANDIDATE RALLIES		

Application from: 01/01/2014 Published on: 10/12/2013

5.2

**REPORTS** 

5.3 5.4 5.5	CANCELLATION OF A CHAMPIONSHIP RALLY ATTRIBUTION OF CHAMPIONSHIP POINTS15 REGIONAL CHAMPIONSHIP RALLIES WITHIN THE WORLD RALLY CHAMPIONSHIP
6.	FIA WORLD RALLY CHAMPIONSHIP FOR DRIVERS AND FIA WORLD RALLY CHAMPIONSHIP FOR CO-DRIVERS15
6.1 6.2	QUALIFYING RALLIES CLASSIFICATIONS
7.	FIA WORLD RALLY CHAMPIONSHIP FOR MANUFACTURERS
7.1 7.2 7.3	ANNOUNCEMENT PARTICIPATION – MANUFACTURER PARTICIPATION – WRC TEAM
8.	FIA SUPPORT CHAMPIONSHIPS (FIA WORLD RALLY CHAMPIONSHIP 2, FIA WORLD RALLY CHAMPIONSHIP 3)
8.1 8.2 8.3	ANNOUNCEMENT PARTICIPATION POINTS17
9.	JUNIOR WRC CHAMPIONSHIP
10.	DEAD HEAT IN THE CHAMPIONSHIP
10.1 10.2	DRIVERS AND CO-DRIVERS MANUFACTURERS, WRC TEAMS, WRC 2 TEAMS OR WRC 3 TEAMS
11.	CRITERIA FOR PRIORITY DRIVERS
11.1 11.2 11.3 11.4	FIRST PRIORITY DRIVERS (P1) SECOND PRIORITY DRIVERS (P2)
12.	PROCEDURE CONCERNING THE CHOICE OF ITINERARY
12.1 12.2 12.3	GENERAL FIA INSPECTION RESPECT OF THE OFFICIAL ITINERARY AND SPORTING PROGRAMME
13.	RALLY CHARACTERISTICS
13.1 13.2 13.3 13.4	RALLY CONFIGURATION PROGRAMME FOR THE RALLIES19 'POWER' STAGE PRESS CONFERENCES
STAI	NDARD DOCUMENTS AND FIA VISA
14.	GENERAL 20
14.1 14.2 14.3	FIA STANDARD DOCUMENTS ROAD BOOK TIME CARDS
15.	ISSUING OF AN FIA VISA

-	ITINERARY		
15.2 15.3	SAFETY PLAN		
15.4	SUPPLEMENTARY REGULATIONS		
INSU	RANCE		
16.	INSURANCE COVER		
16.1	DESCRIPTION OF INSURANCE COVER		
16.2 16.3	PUBLIC LIABILITY COVER EXCLUSION OF COVER		
10.0	EXCESSION OF SOVER		
CAR	DENTIFICATION		
17.	SEASONALLY ALLOCATED COMPETITION NUMBERS22		
17.1	MANUFACTURER TEAMS		
17.2 17.3	PRIORITY 3 (P3) NUMBER REQUESTS		
17.3	NUMBER REQUESTS		
18.	COMPETITION NUMBERS AND ADVERTISING		
18.1	GENERAL		
18.2	FRONT DOOR PANELS		
18.3 18.4	REAR WINDOW SIDE WINDOWS		
18.5	ROOF PANEL		
18.6	EDONT DI ATE		
18.7	RESTRICTIONS ON ADVERTISING23		
18.8 18.9	ORGANISER'S OPTIONAL ADVERTISING CHAMPIONSHIP WINDSCREEN IDENTIFICATION		
10.9	CHAMPIONSHIP WINDSCREEN IDENTIFICATION		
19.	DRIVER'S AND CO-DRIVER'S NAMES		
19.1	REAR SIDE WINDOWS		
19.2	DOOR PLATES AND COMPETITION NUMBERS24		
DRIV	NG CONDUCT		
20.	BEHAVIOUR		
20.1	GENERAL RULES		
20.2	EXCESSIVE SPEED DURING RECONNAISSANCE		
20.3 20.4	EXCESSIVE SPEED DURING THE RALLY25 TRAFFIC LAWS		
20.4	TRAFFIC LAWS		
ENTR	RIES		
21.	ENTRY PROCEDURE		
21.1	SUBMISSION OF ENTRY FORMS		
21.2	AMENDMENTS ON THE ENTRY FORM		
21.3	ASN AUTHORISATIONS		
21.4 21.5	CHANGE OF COMPETITOR AND/OR CREW MEMBER(S) COMPETITORS' AND CREW MEMBERS' UNDERTAKINGS		
<b>41.5</b>			
22.	ENTRY CLOSING DATES26		

22.1 22.2	RESPECT OF CLOSING DATES FOR ENTRIES ENTRY CLOSING DATES
23.	ENTRY FEES
23.1	PUBLICATION OF ENTRY FEES
23.2	ACCEPTANCE OF ENTRY FORM
23.3	REFUND OF ENTRY
23.4	PARTIAL REFUND OF ENTRY
24.	CLASSES
24.1	CHANGE OF CLASS ENTERED
RECC	DNNAISSANCE
25.	RECONNAISSANCE
25.1	RECONNAISSANCE CARS
25.2	TYRES FOR RECONNAISSANCE CARS27
25.3	RESTRICTION OF RECONNAISSANCE
25.4	RUNNING OF RECONNAISSANCE
25.5	PARTICIPATION IN RECONNAISSANCE ONLY
SCRL	JTINEERING CHECKS
26.	BEFORE THE START OF THE COMPETITIVE ELEMENT OF THE RALLY
_0.	
26.1	GENERAL
26.2	TIMETABLE
27.	DURING THE RALLY
27.1	ADDITIONAL CHECKS
27.1	RESPONSIBILITY OF THE CREWS
21.2	RESPONSIBILITY OF THE GREWS
28.	FINAL CHECKS
28.1	FINAL PARC FERMÉ
28.2	SELECTION OF CARS
SHAK	(EDOWN
29.	SHAKEDOWN
29.1	RUNNING OF SHAKEDOWN
29.2	REQUIREMENTS
29.3	DISCLAIMER
29.4	BREAKDOWN DURING SHAKEDOWN
29.5	TECHNICAL REQUIREMENTS
29.6	SERVICE DURING SHAKEDOWN
30.	FREE PRACTICE
CONT	TROLS
55111	
31.	CONTROLS - GENERAL REQUIREMENTS

31.1

SIGNAGE OF CONTROLS

31.2 31.3 31.4 31.5 31.6 31.7 31.8	PROTECTIVE BARRIERS STOPPING TIME IN CONTROL AREAS READINESS TO WORK SEQUENCE OF CONTROLS AND DIRECTION MARSHALS' INSTRUCTIONS MEDIA ZONES	30
32.	PASSAGE CONTROLS	
33.	TIME CONTROLS	
33.1	OPERATION	
33.2	CHECK-IN PROCEDURE	
33.3	TIME CONTROL FOLLOWED BY A SPECIAL STAGE	
34.	EXCLUSION FOR LATENESS	31
34.1	MAXIMUM PERMITTED LATENESS	
34.2	EARLY ARRIVAL	
34.3	NOTIFICATION OF EXCLUSIONS	
35.	REGROUPING CONTROLS	
35.1	PROCEDURE AT A REGROUP	
35.2	EXIT FROM A REGROUP	
SPE	CIAL STAGES	
36.	GENERAL	
36.1	TIMING	
	FIA OFFICIALS AND DELEGATES	
36.3	EVACUATION BY HELICOPTER	
37.	SPECIAL STAGE START	32
37.1	START POINT	
37.2	START PROCEDURE	
37.3	MANUAL START PROCEDURE	
37.4	DELAYED START THROUGH FAULT OF CREW	
37.5 37.6	DELAY OF A SPECIAL STAGE FALSE START	
38.	SPECIAL STAGE FINISH	
38.1	FINISH LINE	
38.2	STOP POINT	
39.	INTERRUPTION OF A SPECIAL STAGE	33
40.	COMPETITOR SAFETY	
40.1	EQUIPMENT OF THE CREWS	
40.2	SOS/OK SIGNS	
40.3	ACCIDENT REPORTING	
40.4	RED TRIANGLE	
40.5	USE OF YELLOW FLAGS	
40.6	YELLOW FLAG POINTS DURING RECONNAISSANCE	2.4

41.	SUPER SPECIAL STAGES			
41.1	CHARACTERISTICS OF A SUPER SPECIAL STAGE			
41.2	RUNNING OF A SUPER SPECIAL STAGE			
41.3	SAFETY			
PARC	FERMÉ			
42.	RULES OF PARC FERMÉ			
42.1	APPLICATION			
42.2	PERSONNEL ALLOWED IN THE PARC FERMÉ			
42.3	PUSHING A CAR IN THE PARC FERMÉ			
42.4	CAR COVERS			
42.5	REPAIRS IN PARC FERMÉ			
42.6	PARC FERME AFTER THE END OF THE RALLY35			
STAF	RTS AND RESTARTS			
40	OFDEMONIAL CTART			
43.	CEREMONIAL START			
44.	START AREA			
44.1	RALLY START			
44.2	SECTION START			
<b>45</b> .	START ORDER AND INTERVALS			
45.1	REPOSITIONING OF DRIVERS			
45.2	START ORDER OF THE RALLY			
45.3	START ORDER FOR SUBSEQUENT DAYS			
45.4	START INTERVALS			
46.	RE-START AFTER RETIREMENT / RALLY 2			
46.1	GENERAL			
46.2	PENALTIES			
47.	REPAIRS PRIOR TO A RESTART37			
47.	REPAIRS PRIOR TO A RESTART			
47.1	SERVICE LOCATION AND TIME ALLOWED			
47.2	TECHNICAL REQUIREMENTS OF REPAIRED CARS			
47.3	REPAIRS PRIOR TO RESTARTING SECTION 2			
47.0	REFAIRO FRIOR TO REGIARTING DEGITION 2			
SER\	/ICE			
48.	SERVICING – GENERAL CONDITIONS			
48.1	PERFORMING OF SERVICE			
	TEAM PERSONNEL & SERVICE RESTRICTIONS			
48.3	LIMITATION ON NUMBER OF PERSONNEL38			
49.	SERVICE PARKS			
49.1	SERVICE PARKS – GENERAL			
49.1 49.2				
	SERVICE PARK SCHEDULES			
49.3	SERVICE PARK IDENTIFICATION			
49.4	SPEED INSIDE SERVICE PARKS			
49.5	EXTERNAL ASSISTANCE LAYOUT OF SERVICE PARKS			
44 h	LATUULUE SERVILE PARRS			

<b>50</b> .	EMPTYING AND/OR REFILLING THE TANK IN THE SERVICE PARK	39
51.	FLEXISERVICE - 45'	
51.1	GENERAL	
51.2	RUNNING OF FLEXI-SERVICE AND TIME SCHEDULES (P1 AND P2 DRIVERS)	
51.3	RUNNING OF FLEXISERVICE AND TIME SCHEDULES(P3 AND NON-PRIORITY DRIVERS)	
52.	REMOTE SERVICE ZONES (RSZ)	
52.1	GENERAL	
52.2	NUMBER OF TEAM PERSONNEL	40
52.3	ELIGIBLE EQUIPMENT AND TOOLS	
	RSZ VEHICLE PASS TYRE FITTING ZONE (TFZ)	
	LIGHT FITTING ZONE (LFZ)	
02.0	Elem I II III 2 2 3 1 2 1	
53.	SERVICING: ADDITIONAL REQUIREMENTS FOR SUPPORT CHAMPIONSHIPS	
	SPACE ALLOCATED	
53.2	NUMBER OF ELIGIBLE SERVICE VEHICLES	
RESU	LTS & ADMINISTRATIVE REQUIREMENTS AFTER THE RALLY	
54.	RALLY RESULTS	41
	FOT A DI JOUINIO DEGLII TO	
	ESTABLISHING RESULTS	
_	PUBLICATION OF RESULTS DEAD HEAT IN A CHAMPIONSHIP RALLY	
54.4	FAIR AND IMPARTIAL COVERAGE	
55.	PROTESTS AND APPEALS	
55.1	LODGING A PROTEST OR APPEAL	
55.2	PROTEST FEES	
55.3 55.4	DEPOSIT EXPENSES	
55.5	APPEALS	
56.	RALLY PRIZE-GIVINGS	
	PODIUM CEREMONY	
56.2	PRIZE-GIVING	
57.	ANNUAL FIA PRIZE-GIVING	42
57.1	ATTENDANCE REQUIREMENTS	
	ABSENCE	
FUEL	- REFUELLING	
58.	REFUELLING PROCEDURES	
<b>50.</b> 4	LOCATION	
58.1 58.2	LOCATION PROCEDURE	
J0.Z	FROCEDURE	
59.	FUEL USE	43

**TYPES OF FUEL** 

59.1

59.2 59.3	ORDERING OF FIA FUEL TECHNICAL REQUIREMENTS		
TYRE	S AND WHEELS		
60.	GENERAL		
60.1	FOR ALL TYPES OF CARS AND ALL COMPETITORS		
60.2	ALL COMPETITORS ENTERED WITH A WRC CAR44 ALL COMPETITORS ENTERED WITH AN S2000-RALLY CAR45		
60.3			
	ALL COMPETITORS ENTERED WITH R5 AND R4 CARS		
	ALL PRIORITY DRIVERS ENTERED WITH A GROUP N CAR		
60.4	NON-PRIORITY DRIVERS ENTERED WITH A 4X4 GROUP N CAR		
	NON-PRIORITY DRIVERS ENTERED WITH A 4X4 GROUP N CAR  NON-PRIORITY DRIVERS ENTERED WITH A 2WD CAR46		
60.5	PRIORITY DRIVERS ENTERED WITH A 2WD CAR		
60.6	DRIVERS ENTERED WITH R-GT CARS		
60.7	CONTROL		
60.8	TYRE MARKING ZONES47		
60.9	ROAD SECTIONS		
60.10	TYRE PRESSURE ADJUSTMENT		
	SPARE WHEELS		
60.12	TYRE SUPPLIER AT SPECIAL STAGE STOP POINT		
61.	TYRE SUPPLY		
61.1	NOMINATED TYRE COMPANIES		
62.	TYRE QUANTITIES48		
62.1	TYRE QUANTITIES FOR 2014		
MECI	HANICAL COMPONENTS		
63.	MECHANICAL COMPONENTS		
63.1	ENGINE REPLACEMENT - ALL COMPETITORS		
63.2	TURBOCHARGERS – NON MANUFACTURER ENTRIES		
63.3	TRANSMISSIONS - NON MANUFACTURER ENTRIES		
63.4	ADDITIONAL REQUIREMENTS		
64.	MECHANICAL COMPONENTS – MANUFACTURERS' AND WRC TEAMS' CARS		
	NOMINATED FOR SCORING MANUFACTURERS' POINTS49		
64.1	LIMITATION OF THE NUMBER OF ENGINES		
64.2	SEALING OF THE ENGINE		
64.3	CHASSIS REPLACEMENT		
64.4	RESTRICTIONS ON CHASSIS		
64.5	LIMITATION OF TRANSMISSION & SPARE PARTS		
	TRANSMISSIONS		
	SPARE PARTS		
64.8	SHOCK ABSORBER AND SYSTEM OF CONNECTION TO THE HUB CARRIER (MANUFACTURERS ONLY)		
65.	ADDITIONAL CAR REQUIREMENTS		
65.1	ON-BOARD CAMERAS		
65.2	TRACKING SYSTEM		
65.3	ACCIDENT DATA RECORDERS51		
	NOISE LEVEL IN THE SPECIAL STAGES		

# TESTING

66.	<b>TEST</b>	ING
00.	ILJI	IIVG

66.1	PERMITTED	<b>TESTING</b>	SITES
------	-----------	----------------	-------

- 66.2 BANNED TESTING
- 66.3 DURATION
- 66.4 TEST RESTRICTIONS FOR PRIORITY 3 DRIVERS

# **APPENDICES**

INDEX		52
APPENDIX I	CONTROL SIGNS	53
APPENDIX II	STANDARD DOCUMENTS  1. SUPPLEMENTARY REGULATIONS  2. BULLETINS  3. RALLYE GUIDE 1 & 2  4. ITINERARY  5. ROAD BOOK  6. TIME CARD  7. STANDARD ENTRY FORM  8. ENTRY LISTS  9. START LISTS & RESULTS OF THE RALLY  10. MEDIA SAFETY BOOK	545862656772
APPENDIX III	SAFETY	78
APPENDIX IV	PODIUM CEREMONY	86
APPENDIX V	TYRES	88
APPENDIX VI	ENTRY FEES, ADMINISTRATIVE PACKAGE AND PERMANENT PASSES	90
APPENDIX VII	START LIGHT SEQUENCE	91
APPENDIX VIII	JUNIOR WRC CHAMPIONSHIP	TBA
ΔΡΡΕΝΟΙΧ ΙΧ	WRC RIGHTS	92

# 2014 FIA World Rally Championship Sporting Regulations

# **GENERAL PRINCIPLES**

# 1. GENERAL CHAMPIONSHIP CONDITIONS

The FIA organises the FIA World Rally Championship (the Championship) which is the property of the FIA. The World Rally Championship is governed by the FIA International Sporting Code and its appendices (the Code) and these regulations which consist of articles applicable to one or more of the following specific Championships/Cups:

- \* FIA World Rally Championship for Drivers
- \* FIA World Rally Championship for Co-Drivers
- \* FIA World Rally Championship for Manufacturers
- \* FIA WRC 2 Championship for Teams
- \* FIA WRC 2 Championship for Drivers
- \* FIA WRC 2 Championship for Co-Drivers
- \* FIA WRC 2 Production Car Cup for Drivers
- \* FIA WRC 2 Production Car Cup for Co-Drivers
- \* FIA WRC 3 Championship for Teams
- \* FIA WRC 3 Championship for Drivers
- \* FIA WRC 3 Championship for Co-Drivers
- \* FIA Junior WRC Championship for Drivers
- \* FIA Junior WRC Championship for Co-Drivers

The Championship comprises the number of rallies entered on the FIA annual calendar.

# 1.1 APPLICATION

**1.1.1** Only the FIA may grant waivers to these regulations.

Any breach of these regulations will be reported to the Stewards, who may impose a penalty as in Arts. 12.2 and 12.3 of the International Sporting Code. Any case not provided for in the regulations will be studied by the Stewards, who alone have the power to make decisions (Art. 11.9 of the Code).

- **1.1.2** The clerk of the course is charged with the application of these regulations and the rally supplementary regulations before and during the running of the rally. He must inform the Stewards of any important incidents that have occurred which require the application of these regulations or the rally supplementary regulations.
- **1.1.3** Anything that is not expressly authorised by these regulations is forbidden.

# 1.2 OFFICIAL LANGUAGE

The various documents, and in particular the supplementary regulations and any bulletins, must be written at least in the language of the organising country and in English. In the event of any dispute concerning the interpretation of the regulations, only the English text will be binding.

# 1.3 INTERPRETATION

Should any dispute arise as to the interpretation of these regulations, only the FIA has the authority to make a decision.

# 1.4 DATE OF APPLICATION

These regulations come into force on 1 January 2014.

#### 2. DEFINITIONS

# 2.1 BULLETIN

Official written document intended to modify, clarify or complete the supplementary regulations of the rally as detailed in Appendix II.

#### 2.2 COMMUNICATION

Official written document of an informative nature which may be issued by either the clerk of the course or the Stewards.

# 2.3 CONTROL AREAS

The area between the first yellow warning sign and the final beige sign with three transverse stripes is considered as the control area.

# 2.4 **CREW**

A crew is made up of two persons on board each car nominated as driver and co-drivers. Unless otherwise stated, either member of the crew may drive during the rally and each one must hold an FIA driver's competition licence for the current year, which is valid for the rally. The driver assumes the competitor's responsibility when the latter is not on board the car during the rally.

#### 2.5 DECISION

A document issued by the clerk of the course or the Stewards to announce their findings following an enquiry, hearing or investigation.

#### 2.6 END OF THE RALLY

The rally ends upon posting of the Final Official Classification. The competition element of the rally finishes at the final time control.

#### 2.7 EUROPE

For the purpose of these regulations, 'Europe' shall be considered to include the countries of the EU, EFTA and Turkey.

# 2.8 LINKS

A minimum of two (2) rallies joined for the purposes of limiting the use of engines or transmissions or components.

# 2.9 NEUTRALISATION

The time during which a crew is stopped by the organisers for whatever reason where parc fermé rules apply.

# 2.10 PARC FERMÉ

An area in which any operation, checking, tuning or repair on the car is not allowed unless expressly provided for by these regulations or by the supplementary regulations of the rally and where only authorised officials are admitted.

# 2.11 PROHIBITED SERVICE

The use or receipt by the crew of any manufactured materials (solid or liquid, other than drinking water supplied by the organisers), spare parts, tools or equipment other than those carried in the competing car or the presence of team personnel as defined in Art. 48.2.

# 2.12 RECONNAISSANCE

The presence on a special stage in any way whatsoever of an FIA priority driver and/or co-driver at any time or of any non-priority crew member intending to enter a rally after the announcement of the itinerary.

#### 2.13 RECONNAISSANCE TIMETABLE

The timetable specified in the supplementary regulations during which the crews may familiarise themselves with the rally route.

# 2.14 REGROUP

A stop scheduled by the organisers under parc fermé conditions having a time control at the entrance and exit to enable the schedule to be followed and/or to regroup the cars still in the rally. The stopping time may vary from crew to crew.

# 2.15 ROAD SECTION

The parts of an itinerary which are not used as special stages.

# 2.16 SECTION OF THE RALLY

Each part of the rally separated by a regroup.

# 2.17 SERVICE

Any work on a competing car except where limited in Art. 48.

# 2.18 START OF THE RALLY

The rally starts from the day of administrative checks or reconnaissance (whichever is the earlier). The competition element of the rally starts at the first time control.

# 2.19 SUPER SPECIAL STAGE

Any variation from the running of a special stage as described in Arts. 36 to 41 of these regulations and detailed in the rally supplementary regulations.

# 2.20 TESTING

The combined presence of a competitively driven World Rally Car, or any car prepared to WRC technical regulations specification belonging to the same family as a World Rally Car, by a team registered for the Manufacturers' Championship or personnel employed by or contracted to that team, when outside the itinerary of a rally.

#### 2.21 TIME CARD

A card intended for the stamps and entry of times recorded at the different control points scheduled on the itinerary.

# **OFFICIALS**

# 3. OFFICIALS AND DELEGATES

# 3.1 STEWARDS

The panel of Stewards (the Stewards) shall always comprise three members. The Chairman and one member shall be appointed by the FIA and be of a different nationality from that of the organising country. The third member shall be appointed by the ASN of the country organising the rally. There must be a permanent communication link between the Stewards and the clerk of the course. During the running of the rally at least one of the Stewards must be in the vicinity of the rally HQ.

# 3.2 FIA DELEGATES

The following delegates may be appointed by the FIA and each of them will draw up a report covering his/her responsibilities at the rally:

### 3.2.1 FIA Sporting delegate

The FIA Sporting delegate will liaise with the clerk of the course and all other appointed FIA officials and delegates.

# 3.2.2 FIA Technical delegate

The FIA Technical delegate will liaise with the clerk of the course and will be the chief scrutineer responsible for all technical matters.

# 3.2.3 FIA Safety delegate

The FIA Safety delegate is specifically responsible for monitoring the safety of the public and media. He has the power to delay the start of a special stage by a maximum of 30 minutes if he considers that the safety conditions are not satisfactory.

#### 3.2.4 FIA Media delegate

The FIA Media delegate will be in charge of all the media matters including pre-rally and post-rally FIA Press Conferences.

# 3.2.5 FIA Medical delegate

The FIA Medical delegate will liaise with the (rally) chief medical officer regarding all medical aspects including any pre-rally briefings.

# 3.3 COMPETITORS' RELATIONS OFFICER(S) (CRO)

The principal duty of the CRO is to provide information or clarifications in connection with the regulations and the running of the rally to the competitors. There must be at least one CRO at each rally who must be easily identifiable by the competitors.

# **ELIGIBLE CARS**

# 4. CARS ELIGIBLE TO ENTER WRC RALLIES

- World Rally Cars homologated before 31.12.2013, complying with homologation extension 100/01 KSR and its WR extension, and with the 2013 Appendix J, Art. 255A.
- World Rally Cars homologated as from 01.01.2014, complying with homologation extension 200/01 WRC and with the 2014 Appendix J, Art. 255A.
- S2000 cars conforming to the 2013 Appendix J, Art. 254A and Art.255A.
- Group A Kit Cars with a corrected cylinder capacity of less than 1600cc.
- Group RGT cars conforming to the 2014 Appendix J, Art. 256
- Group R cars (R1/R2/R3/R3T/R3D) conforming to the 2014 Appendix J, Art. 260 and 260D
- Group R4 cars conforming to the 2014 Appendix J, Art. 260
- Group R5 cars conforming to the 2014 Appendix J, Art. 261
- Group A cars with a corrected cylinder capacity of up to 2000cc conforming to the 2014 Appendix J, Art. 255
- Group N cars conforming to the 2014 Appendix J, Art. 254.

# Remark concerning R4 cars:

- These regulations will not be continued after 2014.
- As from 01.01.2015, R4 cars will be eligible in the events of non-European FIA regional championships only.
- Cars with a National R4 homologation will also be eligible in these events as from 01.01.2015.

# 4.1 ADDITIONAL REQUIREMENTS FOR WORLD RALLY CARS AND \$2000-RALLY (1.6L TURBO) CARS

- **4.1.1** The homologation of a World Rally Car will be completed only after a Manufacturer has registered for the current Championship for Manufacturers.
- **4.1.2** Exceptionally, in the first Championship year of homologation, a new Manufacturer may register as a WRC Team under Art. 7.3 and score Manufacturers' points on a maximum of 7 nominated rallies.
- **4.1.3** For WRC Teams and competitors ineligible to score Manufacturer's points entered with a World Rally Car, it will be possible to use lapsed errata without any penalty.
- **4.1.4** For competitors entered with a Super 2000-Rally car (1.6L turbo) conforming to Article 255A of the 2013 Appendix J, it will be possible to use lapsed errata without any penalty.

# 4.2 ADDITIONAL REQUIREMENTS FOR CARS TO PARTICIPATE IN THE FIA WRC 2 CHAMPIONSHIP

All cars must comply with the 2014 FIA Appendix J regulations for:

- Group R5 cars (complying with Art. 261) or
- Group R4 cars (complying with Art. 260) or
- Four-wheel drive Group N cars (complying with Art. 254) or
- Super 2000-Rally cars conforming to the 2013 Appendix J, Art. 254 A
- Super 2000-Rally cars conforming to the 2013 Appendix J, Art. 255A, fitted with a restrictor complying with Art. 255A-5.1.1-b except for the following points:
  - a) The maximum internal diameter of the restrictor is 30 mm.
  - b) The external diameter of the restrictor at its narrowest point must be less than 36 mm. The diameter must be maintained over a distance of 5 mm to each side of the narrowest point.

The diameter of the turbocompressor restrictor may be revised by the FIA at any time without notice.

# 4.3 ADDITIONAL REQUIREMENTS FOR CARS TO PARTICIPATE IN THE FIA WRC 3 CHAMPIONSHIP

All cars must comply with the 2014 FIA Appendix J regulations for:

- 2WD Group R cars (complying with Art. 260 and Art. 260D).

# 4.4 CLASSES OF CARS

CLASSES	GROUPS
RC1	World Rally Cars: 1.6 T engine
	S2000-Rally: 1.6T engine with a 30mm restrictor
	S2000-Rally: 2.0 Atmospheric
RC2	Group R5 (VR5)
	Group R4 (VR4)
	Group N over 2000cc (current N4)
RGT	RGT cars
	Group A over 1600cc and up to 2000cc
	Super 1600
DC2	R2 (over 1600cc and up to 2000cc – VR2C)
RC3	R3 (atmo / over 1600cc and up to 2000cc – VR3C)
	R3 (turbo / up to 1620cc / nominal – VR3T)
	R3 (diesel / up to 2000cc / nominal – VR3D)
	Group A up to 1600cc
RC4	R2 (over 1390cc and up to 1600cc – VR2B)
RC4	Kit-car up to 1600cc
	Group N over 1600cc and up to 2000cc
RC5	Group N up to 1600cc
Roo	R1 (up to 1600cc –VR1A/VR1B)

# **CHAMPIONSHIPS & POINTS**

# 5. THE CHAMPIONSHIP REQUIREMENTS

# 5.1 CANDIDATE RALLIES

In order to be considered a World Rally Championship rally, the following outline shall be respected. More details on this complete process are available from the FIA.

- **5.1.1** To be considered as an Applicant rally, the ASN of the rally shall register its interest with the Championship Promoter (the Promoter) and the FIA.
- **5.1.2** The Applicant rally shall then submit a confidential business plan to the Promoter with a copy to FIA.
- **5.1.3** After agreeing the business plan with the Promoter, the title of 'WRC Candidate Rally may be used and details of the proposed itinerary shall be submitted to the FIA.
- **5.1.4** At a mutually agreed time, the FIA will send appropriate delegates to inspect the proposed route and facilities. The costs of this inspection will be charged to the ASN.
- **5.1.5** Within 18 months of inspection, the Candidate rally shall run under observation of the FIA. The costs of this once-only observation shall be borne by the ASN.
- **5.1.6** An existing rally must be within a Regional Rally calendar to be considered as a WRC Candidate rally. The WRC regulations shall be followed for the Candidate rally as far as reasonably possible.
- **5.1.7** Following a successful candidate rally, the organiser shall enter into a contract with the Promoter and with the FIA before possible inclusion on the calendar.
- **5.1.8** The observation process will involve reports by FIA-appointed delegates.

# 5.2 REPORTS

- **5.2.1** For each rally, a report will be drawn up by the FIA in association with FIA officials, and reviewed by the relevant FIA Commission.
- **5.2.2** Any Championship rally shown by the report to have failed either to comply with the regulations or to attain an adequate standard against the points observed may not be accepted in the Championship in further years.

# 5.3 CANCELLATION OF A CHAMPIONSHIP RALLY

Any Championship rally which is cancelled will not be entered in the Championship in subsequent years, except in a case of force majeure as recognised by the FIA.

# 5.4 ATTRIBUTION OF CHAMPIONSHIP POINTS

**5.4.1** For each Championship title, points will be awarded for each rally taking into account the general classification according to the following scale:

1 <sup>st</sup>	25	points
2 <sup>nd</sup>	18	points
3 <sup>ra</sup>	15	points
4 <sup>th</sup>	12	points
5 <sup>th</sup>	10	points
6 <sup>th</sup>	8	points
7 <sup>th</sup>	6	points
8 <sup>th</sup>	4	points
9th	2	points
10 <sup>th</sup>	1	point

- **5.4.2** Should one of the rallies counting towards the Championship not be able to be run in its entirety, full points shall be awarded based on the established classification.
- **5.4.3** For the World Rally Championships for Drivers and for Co-Drivers, additional points as per the following scale will be awarded according to the classification of the 'Power Stage' as in Art 13.3.

1 <sup>st</sup>	3 points
2 <sup>nd</sup>	2 points
3 <sup>rd</sup>	1 point

# 5.5 REGIONAL CHAMPIONSHIP RALLIES WITHIN THE WORLD RALLY CHAMPIONSHIP

Organisers of FIA Regional Championship rallies must advise the FIA should they plan to incorporate a round of that Regional Championship within the structure of a World Rally Championship rally.

# 6. FIA WORLD RALLY CHAMPIONSHIP FOR DRIVERS AND FIA WORLD RALLY CHAMPIONSHIP FOR CO-DRIVERS

#### 6.1 QUALIFYING RALLIES

The FIA World Rally Championships for Drivers and Co-Drivers comprise the same rallies as those counting for the World Rally Championship for Manufacturers.

# 6.2 CLASSIFICATIONS

The classification will be established taking into account the total number of rallies. The driver and the codrivers having totalled the highest number of points at the end of the year will be declared World Rally Champion Driver and World Rally Champion Co-Driver.

# 7. FIA WORLD RALLY CHAMPIONSHIP FOR MANUFACTURERS

# 7.1 ANNOUNCEMENT

A Manufacturer or a WRC Team may compete in the Championship. The Championship consists of the same rallies as those counting for the World Rally Championships for Drivers and for Co-Drivers. All the results will be taken into account when drawing up the final classification of the Championship. The Manufacturer or WRC Team having totalled the highest number of points at the end of the year is declared World Rally Champion Manufacturer.

# 7.2 PARTICIPATION – MANUFACTURER

# A Manufacturer:

- **7.2.1** Undertakes to take part in all the rallies of the Championship with a minimum of two (2) World Rally Cars complying with the 2014 Appendix J, Article 255A.
- **7.2.2** Wishing to score points in the Championship must register for the Championship with the FIA no later than 13 December 2013 using a registration form available from the FIA.
- **7.2.3** Will be awarded points according to Art. 5.4 of these regulations. For any one Manufacturer, only 2 nominated drivers (see Art. 7.2.6) will score points according to their relative position.
- **7.2.4** Must pay the registration fee of €311,510.

- **7.2.5** Must give the name of the competitor at the time of registration. This name must include the name of the car manufacturer.
- **7.2.6** Must inform the FIA of the names of the drivers entered to score points in each rally before the closing date of entries of the rally concerned. At least one driver must be nominated for a minimum of 10 rallies in any championship year.
- **7.2.7** Which does not take part in a Championship rally will be fined the amount of the registration fee and must pay each organiser the due entry fee per rally missed and will be excluded.

#### 7.3 PARTICIPATION – WRC TEAM

#### A WRC Team:

- **7.3.1** Undertakes to take part in a minimum of 7 nominated rallies including one outside Europe with one, two or more World Rally cars of the same make.
- **7.3.2** Will be eligible to score Manufacturers' points only if cars of the same homologation number (homologation extension 100/01 KSR and its WR extension or homologation extension 200/01 WRC) are used as those of a Manufacturer under Art. 7.2 or as a new Manufacturer under Art. 4.1.2.
- **7.3.3** Wishing to score points in the Championship may register at any time before the closing of entries of the 5<sup>th</sup> rally of the Championship, using a registration form available from the FIA. Points will accrue only from those rallies nominated following registration.
- **7.3.4** Which wishes to score points may do so provided such rallies are nominated at the time of registration.
- **7.3.5** Will be awarded points according to Art. 5.4 of these regulations. For any one WRC Team, a maximum of 2 nominated drivers (see Art. 7.3.8) will score points according to their relative position.
- **7.3.6** Must pay the registration fee of €21,810 for one car or €43,620 for two cars in order to score Manufacturers' points, irrespective of the number of the rallies entered.
- **7.3.7** Must give the name of the competitor at the time of the registration. When entering two cars, this name must be the same for both cars.
- **7.3.8** Must inform the FIA of the names of the driver(s) of either the one or two cars nominated, according to whether one or two cars have been entered in the Championship, for the purpose of scoring points before the closing date of entries of the rally concerned.
- **7.3.9** Which does not take part in a Championship rally it has nominated will be fined the amount of the registration fee and must pay each nominated rally organiser the due entry fee per rally missed and will be excluded from the classification of the Championship.

# 8. FIA SUPPORT CHAMPIONSHIPS (FIA WORLD RALLY CHAMPIONSHIP 2, FIA WORLD RALLY CHAMPIONSHIP 3)

# 8.1 ANNOUNCEMENT

- **8.1.1** The FIA WRC 2 Championship is a Championship for Teams, Drivers and Co-Drivers taking part in the qualifying rallies using eligible cars as in Art. 4.2.
- **8.1.2** The FIA WRC 3 Championship is a Championship for Teams, Drivers and Co-Drivers taking part in the qualifying rallies using eligible cars as in Art. 4.3.
- **8.1.3** Hereafter, "the Support Championships" denotes rules which are common to WRC 2 and WRC 3.

# 8.2 PARTICIPATION

- **8.2.1** In order to score points in the Support Championships, teams and/or competitors must register with the FIA before the closing date of entries of the first rally entered. Registration for each Championship, set at €5,000 for WRC 2 and €2,500 for WRC 3, may be made in the name of a driver or in the name of a team.
- **8.2.2** Any team registered in WRC 2 and/or WRC 3 may not score points with more than two (2) cars in each championship rally.
- **8.2.3** In order to score WRC 2 or WRC 3 Championship points, the entry in individual rallies must be made using the Support Championship standard entry form in the name of the competitor as stated on the licence used to register in each Support Championship. This standard entry form must be sent to the rally organiser and to the FIA.
- **8.2.4** WRC 2 and WRC 3 registered competitors wishing to enter a rally without scoring WRC 2 and WRC 3 Championship points shall use the entry form provided by the rally organiser.

# 8.3 POINTS

- **8.3.1** For the awarding of points, a separate classification of the registered teams, drivers and codrivers eligible to score points in that specific rally will be drawn from the general classification. Points scored in the Support Championships shall always be in the name of the team, driver and co-driver.
- **8.3.2** The WRC 2 Champion titles for Teams, Drivers and Co-Drivers will be awarded to the team, driver and co-driver who have scored the highest number of points from 6 of the first 7 rallies which they have entered to score points. On the remaining rallies they may neither score nor detract points from other registered drivers.
- **8.3.3** The WRC 3 Champion titles for Teams, Drivers and Co-Drivers will be awarded to the team, driver and co-driver who have scored the highest number of points from the 5 of the first 6 rallies which they have entered to score points. On the remaining rallies they may neither score nor detract points from other registered drivers.
- **8.3.4** A separate classification for the drivers with Group N Cars eligible in Class RC2 entered in the WRC 2 will be drawn from the general classification and points will be awarded for the FIA Production Car Cup according to the same scale as for the Championship. The Production Car Cup will be awarded to the driver and co-driver who have scored the highest number of points from the results obtained.

# 9. JUNIOR WRC CHAMPIONSHIP

All regulations concerning the FIA Junior WRC Championship are contained in Appendix VIII.

# 10. DEAD HEAT IN THE CHAMPIONSHIP

#### 10.1 DRIVERS AND CO-DRIVERS

For drawing up the final classification of a Championship, the rule for deciding between drivers and codrivers who have scored exactly the same points total shall be:

- **10.1.1** According to the greater number of first places, then second places, then third places, etc., achieved in the final classifications on their respective Championship, counting only those rallies which have served to make up their points total;
- **10.1.2** According to the greater number of highest places achieved in the final classifications on their respective Championship, counting only those rallies in which each of the drivers and co-drivers concerned have taken part, one 11<sup>th</sup> place being worth more than any number of 12<sup>th</sup> places, one 12<sup>th</sup> place being worth more than any number of 13<sup>rd</sup> places, and so on.
- **10.1.3** In the event of a further tie, the FIA itself will decide the winner and decide between any other tying drivers and co-drivers, on the basis of whatever other considerations it thinks appropriate.

# 10.2 MANUFACTURERS, WRC TEAMS, WRC 2 TEAMS OR WRC 3 TEAMS

The rule for deciding between registered Manufacturers, WRC Teams, WRC 2 Teams or WRC 3 Teams which have scored exactly the same points total shall be as follows:

- **10.2.1** According to the greater number of highest places achieved in the qualifying rounds of each Manufacturer, WRC Team, WRC 2 Team or WRC 3 Team, taking into account only the highest place per rally for each Manufacturer, WRC Team, WRC 2 Team or WRC 3 Team.
- **10.2.2** According to the number of 11<sup>th</sup> places, 12<sup>th</sup> places, etc., one 11<sup>th</sup> place being worth more than any number of 12<sup>th</sup> places and so on.
- **10.2.3** In the event of a further tie, the FIA itself will decide the winner and decide between any other tying Manufacturers, WRC Teams, WRC 2 Teams or WRC 3 Teams on the basis of whatever other considerations it thinks appropriate.

# 11. CRITERIA FOR PRIORITY DRIVERS

# 11.1. FIRST PRIORITY DRIVERS (P1)

Drivers of World Rally cars, who are or have been:

- **11.1.1** Nominated by a registered Manufacturer or WRC Team for the purpose of scoring points for the FIA World Rally Championship for Manufacturers.
- **11.1.2** Entered by a registered Manufacturer or WRC Team but not for scoring points in the Manufacturers' Championship.
- **11.1.3** Classified among the first ten in a World Championship Rally during one of the two previous Championship years or during the current Championship year.

# 11.2 SECOND PRIORITY DRIVERS (P2)

Drivers of World Rally cars who are or have been:

- **11.2.1** The winner of a Support Championship in either of the two previous Championship years.
- **11.2.2** Proposed by an organiser to the FIA and whose entry is supported by a letter from the drivers' ASN and whose results justify P2 inclusion.

# 11.3 THIRD PRIORITY DRIVERS (P3)

**11.3.1** Drivers who are eligible to score points on rallies of the Support Championships.

#### 11.4 ROUTE NOTE CARS

**11.4.1** For sections of a rally run entirely on asphalt, one route note car may be used for each driver entered with a World Rally car.

Such cars shall:

- Contain no more than 2 persons.
- Comply with the requirements for reconnaissance cars as in Art. 25.1.
- Carry any required FIA signage on each front door including 'Safe Drive' logos.
- Operate the speed control device as used during reconnaissance.
- Respect the speed limit for the special stages which will be announced by the clerk of the course.
- Operate within a schedule issued by the organisers and run under the authority of the clerk of the course.
- Respect the list of route note exchange points which may be issued by the clerk of the course.
- Cover no more than one passage of each special stage.
- In no way interfere with the schedule of the rally.
- Be used only for their allocated World Rally Car driver and withdrawn if this driver retires from the event.
- **11.4.2** The rally organisation may also run its own route note car to provide advisory route notes for the other competitors.

# 12. PROCEDURE CONCERNING THE CHOICE OF ITINERARY

# 12.1 GENERAL

The suitability of the special stages to be used in a rally is the sole responsibility of the organiser of the rally, who should avoid roads which may not comply with the FIA regulations and/or recommendations. Safety is of paramount importance when selecting stages. The selection of the rally route should avoid public roads which may include high spectator traffic density.

#### 12.2 FIA INSPECTION

- **12.2.1** The route of any rally new to the Championship may be inspected by the FIA as required in WRC Art. 5.1.4. Thereafter, the selection of stages in future WRC rounds remains the responsibility of the organiser who may request the FIA to send a safety observer (at the organiser's cost).
- **12.2.2** Should a rally report comment adversely on the stages of an itinerary, the FIA may require an inspection prior to the next edition of the rally. Such inspection shall be at the organiser's expense.
- **12.2.3** An FIA inspection report or the inclusion of any stage in a Championship rally in no way guarantees or implies that a stage can be considered safe.

# 12.3 RESPECT OF THE OFFICIAL ITINERARY AND SPORTING PROGRAMME

- **12.3.1** Except in a case of force majeure, the clerk of the course must ensure that the itinerary is respected.
- **12.3.2** No objections made immediately before or during the running of the rally will be taken into consideration unless approved by the FIA Safety delegate.

# 13. RALLY CHARACTERISTICS

# 13.1 RALLY CONFIGURATION

**13.1.1** The surfaces of a rally may be mixed but must remain the same between two overnight regroups (minimum 45' service). Within a special stage the road surfaces must not be mixed.

However, for the use of limited sections of asphalt on gravel stages, a request for a waiver may be sent to the FIA.

**13.1.2** The total distance of the special stages shall be between 300 km and 500 km.

- A minimum ratio of 25% of special stages shall be respected on the overall distance of the event.
- There shall be no single special stage minimum or maximum distance. However, there shall be no more than 80 km of special stages between visits to service parks or remote service zones.
- No one stage or part of a stage may be run more than twice in a rally, super special stages excluded.

# 13.2 PROGRAMME FOR THE RALLIES

Other than respecting the following criteria, organisers are encouraged to evolve their own rally characteristics and may devise their own rally programme/itinerary.

**13.2.1** The timetable of a rally shall be in the following order:

- Reconnaissance
- Administration (may also take place prior to the start of reconnaissance)
- Scrutineering
- Shakedown (as detailed in Art. 29)
- Ceremonial Start
- Rally normally concluding with a mandatory 'Power' stage as in Art. 13.3
- Podium Ceremony
- **13.2.2** Rallies may competitively run over 3 or 4 days, including section starts or section finishes.
- 13.2.3 Rallies must finish on a Sunday.
- **13.2.4** The arrival of the first car into final service shall be subject to agreement between the FIA and the organiser.
- **13.2.5** The podium ceremony shall be held within 1 hour of the arrival of the first car into final service.
- **13.2.6** The reconnaissance schedule shall take place over 2 days. Organisers may, however, submit justification to vary this to the FIA.

#### 13.3 'POWER STAGE'

#### 13.3.1 Announcement:

On each World Rally Championship rally, the organiser shall include one special stage called a 'Power Stage' with the purpose of enhancing TV coverage.

#### 13.3.2 Characteristics

This stage shall:

- Normally be the last stage of the rally.
- Be run at a time in agreement with the Promoter and the FIA.
- Be run as a stage of the event for all classified competitors.
- Competitors shall run in the order of the previous section except for those cars identified by the Promoter to run in a different order.
- Be representative of the rally.
- Be of a distance of at least 10 km.
- Be preceded by a regroup of at least 30 minutes.
- Be timed to the elapsed millisecond.
- Be chosen in consultation with and after the approval of the FIA and the Promoter.
- **13.3.3** Details of the running of the stage must be included in the Supplementary regulations.

# 13.3.4 Attribution of 'Power Stage' points.

Points will be awarded according to the scale as described in Art. 5.4.3.

For the purpose of allocating points, the Power Stage Classification shall be calculated using the stage time plus any other time penalty accrued on this stage, including any false start penalty.

To score points, a driver must be classified in the Final Official Classification of the rally and must not have retired the previous day.

If the Power Stage is definitively stopped before all P1 and P2 drivers eligible to start the Power Stage have had the opportunity to complete the stage, the FIA may decide that no points are awarded for the Power Stage.

# 13.4 PRESS CONFERENCES

# 13.4.1 Pre-rally Press Conference

At each Championship rally, a maximum of 6 WRC drivers/co-drivers/team personnel and 3 Support Championship drivers will be selected by the FIA Media delegate to attend a press conference. This will take place in the media centre at a time agreed between the organiser and the FIA Media delegate, as detailed in the supplementary regulations.

# 13.4.2 Post-rally Press Conference

The top 3 crews, a representative of the winning competitor and the winning Support Championship crew(s) must attend a press conference to take place in the media centre after the finish of each Championship rally.

#### 13.4.3 'Meet the Crews'

The top 3 crews classified at the end of each section before an overnight regroup, except the final section of the rally, must attend a 'Meet the Crews' session for media and spectators. This will take place in the service park (usually the 'WRC stage') at a time and location advised to the relevant teams by the FIA Media delegate. Other selected drivers and team personnel must make themselves available to attend these sessions if requested by the FIA Media delegate.

The organisers may use the option of driver interviews in their service area on arrival to service, provided that these are screened live on a giant video screen in the service area (and possibly the Media Centre). This procedure must be mentioned in the supplementary regulations of the rally.

# 13.4.4 Autograph Signing Session

All priority drivers and their co-drivers must be available for signing autographs in front of their team area for at least 10 minutes following their arrival at their service bay.

# 13.4.5 Organiser's Promotional Activities

Organisers may liaise with the Promoter to organise the participation of crews and team members in reasonable promotional activities during reconnaissance or the rally. Adequate time for such requests must be allowed for in any schedules, and those involved must be notified at least 15 days before the start of the rally.

# STANDARD DOCUMENTS AND FIA VISA

# 14. GENERAL

#### 14.1 FIA STANDARD DOCUMENTS

The format and procedure of the following documents as in Appendix II must be followed:

- Supplementary regulations (electronic and printed format)
- Bulletins (electronic and printed format)
- Rally Guide 1 & 2 (electronic format)
- Itinerary (electronic and printed format)
- Road Book (printed format)
- Time card (printed format)
- Standard entry form (electronic and printed format)
- Entry lists (electronic format)
- Start lists and results at the rally (electronic and printed format)
- Media Safety Book (electronic and printed format)

Documents which are published electronically shall not be amended once published on the organisers' website unless all competitors and officials are informed and the amendments are highlighted. Any documents which require FIA approval prior to publication shall not be amended without approval from the FIA.

# 14.2 ROAD BOOK

All crews will receive a road book containing a detailed description of the itinerary. This itinerary and the road direction diagrams must be followed. Any deviation will be reported to the Stewards.

# 14.3 TIME CARDS

- **14.3.1** Each crew is responsible for:
- Its time card.
- Submitting the time card at the controls and for the accuracy of the entries.
- Any entries made on the time card.
- **14.3.2** The appropriate marshal is the only person allowed to make entries on the time card, except for the sections marked "for competitor's use".
- **14.3.3** The absence of a stamp or signature from any control, the absence of a time entry at a time control, or the failure to hand in the time card at each control will result in the exclusion of the crew concerned pronounced by the clerk of the course at the end of a section.
- **14.3.4** Any divergence between the times entered on the crew's time card and those entered on the official documents of the rally will form the subject of an inquiry by the clerk of the course.

# 15. ISSUING OF AN FIA VISA

Before issuing a visa, the FIA will evaluate the following documents:

# 15.1 ITINERARY

**15.1.1** An electronically transmitted version of the itinerary and maps is to be submitted to: the FIA, the FIA Sporting delegate, the FIA Safety delegate, the registered Manufacturers, the registered WRC Teams, the Promoter, the FIA Timing and Tracking supplier and the tyre and fuel suppliers at least 5 months before

the start of the rally. Should an organiser want to relocate a service park during a rally, as per Art. 49.1, a request must be submitted to the FIA and the Promoter at least 7 months before the start of the rally.

- **15.1.2** New special stages (including those run in the opposite direction) are to be identified.
- **15.1.3** New special stages are to be described from the point of view of safety.
- **15.1.4** The deadline for any comments or major modifications is 2 weeks after submission to the FIA.

# 15.2 SAFETY PLAN

**15.2.1** An electronically mailed or hard copy draft of the safety plan must be submitted directly to the FIA, the FIA Medical delegate, FIA Safety delegate and the Promoter at least 3 months before the start of the rally.

This draft shall include:

- The complete rally itinerary
- Precise detail of the areas admitted and prohibited to the public on the special stages.
- A proposed date and time for a pre-rally medical briefing and a pre-rally extrication training exercise.
- Any special safety plans made for stages run in darkness.

A reply shall be given within the following four weeks.

**15.2.2** The presence of a medically equipped helicopter is required. The draft plan shall detail the positioning sites for such helicopters.

# 15.3 MEDICAL QUESTIONNAIRE

- 15.3.1 2 months before the start of the rally, a fully completed FIA medical questionnaire must be sent to the FIA. Any change of receiving hospital(s) less than 2 months prior to the rally must be notified to the FIA.
- **15.3.2** No less than 21 days prior to the rally, the chief medical officer must write to the hospitals selected requesting that the emergency services be placed on standby, and must receive a written reply.
- **15.3.3** For candidate rallies, preliminary inspection requirements by the FIA Medical delegate of the rally medical services and selected hospitals are detailed in Appendix H Supplement 8.

# 15.4 SUPPLEMENTARY REGULATIONS

See Appendix II.

# INSURANCE

# 16. INSURANCE COVER

# 16.1 DESCRIPTION OF INSURANCE COVER

The supplementary regulations must give details concerning insurance cover taken out by the organisers. The certificate shall name the competitors, the Promoter, the FIA and the officials of the rally (description of the risks and sums covered).

#### 16.2 PUBLIC LIABILITY COVER

- **16.2.1** The insurance premium which must be included in the entry fee must guarantee adequate cover for civil liability towards third parties (public liability). A total minimum of €10 million Public Liability cover is recommended.
- **16.2.2** Public Liability cover shall be in addition to and without prejudice to any personal insurance policy held by a competitor or any other person or legal entity taking part in the rally.
- **16.2.3** The insurance cover must at least be in effect during the shakedown and then, for competitors running within the itinerary of the rally, from the start of the competition element until the end of the rally or at the moment of permanent retirement or exclusion. Cars having retired and re-started shall not be considered to have permanently retired.

# 16.3 EXCLUSION OF COVER

The service vehicles and cars used for reconnaissance, even those bearing special plates issued by the organisers, are not covered by the insurance policy of the rally.

# CAR IDENTIFICATION

# 17. SEASONALLY ALLOCATED COMPETITION NUMBERS

#### 17.1 MANUFACTURER TEAMS

The World Champion driver of the previous season is allocated number 1. The second driver of the World Champion's team is allocated number 2. Using the same system, the numbers are then allocated by the FIA according to the classification of the previous year's Manufacturers' Championship. Remaining P1 & P2 drivers, other than those using a number under Art. 17.3, shall be allocated sequential numbers by the organiser up to number 30.

# 17.2 PRIORITY 3 (P3)

**17.2.1** Competition numbers between 31 and 50 for WRC 2 competitors and between 51 and 70 for WRC 3 competitors will be allocated rally by rally, according to the provisional classification of the Championships concerned. Greater numbers may be allocated if required.

# 17.3 NUMBER REQUESTS

P1, P2 and P3 drivers may request a specific number which differs from the above provided that:

- The application is endorsed by the Promoter.

# 18. COMPETITION NUMBERS AND ADVERTISING

# 18.1 GENERAL

- **18.1.1** The organiser will provide each crew with number identification, which must be affixed to their car in the stated positions prior to scrutineering:
- **18.1.2** Any advertising within this identification is obligatory and may not be refused by the competitors.

#### 18.2 FRONT DOOR PANELS

- **18.2.1** Two front door panels measuring 67 cm wide by 17 cm high including a 1 cm white surround. Each of these panels shall comprise a matt black competition number box which shall always be at the front of the panel. Numerals will be fluorescent yellow (PMS 803), 14 cm high and with a stroke width of 2 cm. The remainder of this door panel is reserved for the organiser.
- **18.2.2** Each panel shall be placed horizontally at the leading edge of each front door, with the number at the front. The top of the plate shall be between 7 cm and 10 cm below the lower limit of the window.
- **18.2.3** No signage, other than the colour scheme of the car, shall be placed within 10 cm of this panel.
- **18.2.4** Competitors eligible to score points in the Manufacturers, WRC 2, WRC 3 or Junior WRC Championships must affix a championship identification sticker (measuring  $67 \times 4 \text{ cm}$ ) provided by the event organiser. This sticker must be affixed immediately below the front door panel.

#### 18.3 REAR WINDOW

One rear window panel measuring a maximum of 30 cm wide and 10 cm high shall be positioned at the top of the rear window, and positioned £left £or right £as indicated in the supplementary regulations. An adjacent area of 15 cm² shall contain a fluorescent orange (PMS 804) 14 cm high competition number on a clear background. This number may be reflective and must be visible from the rear at eye level.

# 18.4 SIDE WINDOWS

Two numbers for each rear side window which shall be 20 cm high with a stroke width of 25 mm, coloured fluorescent orange (PMS 804), and may be reflective. These numbers shall be placed on the rear side windows adjacent to the crew's name.

# 18.5 ROOF PANEL

- **18.5.1** One roof panel, 50 cm wide by 52 cm high, to be placed on the roof with the top towards the front of the car. A matt black competition number, 5 cm wide by 28 cm high, will be displayed on a matt white background 50 cm wide by 38 cm high.
- **18.5.2** Any organiser advertising must fit into an area of the same width (50 cm) and 14 cm high (or 2 x 7 cm high), situated above and/or below the numbers.

### 18.6 FRONT PLATE

One plate fitting into a rectangle 43 cm wide by 21.5 cm high which shall include at least the competition number and full name of the rally.

# 18.7 RESTRICTIONS ON ADVERTISING

**18.7.1** Competitors are allowed to affix any kind of advertising to their cars, provided that:

- It is authorised by the national laws and the FIA regulations.
- It is not likely to give offence.
- It is not political or religious in nature.
- It respects Art. 18.2.3.
- It does not interfere with the crew's vision through the windows.
- **18.7.2** The name of an automobile manufacturer may not be associated with the name of a rally or appear in the organiser's compulsory advertising spaces.
- **18.7.3** The text of any obligatory organiser advertising must be clearly indicated in the supplementary regulations, or, if in an official bulletin, before the close of entries for the rally.

#### 18.8 ORGANISER'S OPTIONAL ADVERTISING

- **18.8.1** The organiser may require competitors to carry optional advertising. If a competitor declines this advertising the entry fee may not be more than doubled. In any case this additional charge is limited to €2.000.
- **18.8.2** No additional fee for optional advertising referring to a make of automobile, tyres, fuel or lubricant may be imposed on a competitor if the competitor refuses such advertising.
- **18.8.3** Competitors who accept the organiserS optional advertising as specified in the supplementary regulations must reserve space for it.
- **18.8.4** Optional advertising shall not be imposed as specified in Appendix VI.

# 18.9 CHAMPIONSHIP WINDSCREEN IDENTIFICATION

- **18.9.1** A space (10 cm high and the full width of the windscreen) will be reserved for the Championship Promoter below the existing 10 cm high reservation for Competitors at the top of the windscreen on condition that it complies with the national laws of the country of the rally.
- **18.9.2** Each car entered in a rally must use the appropriate sticker sets provided by the Promoter.

# 19. DRIVER'S AND CO-DRIVER'S NAMES

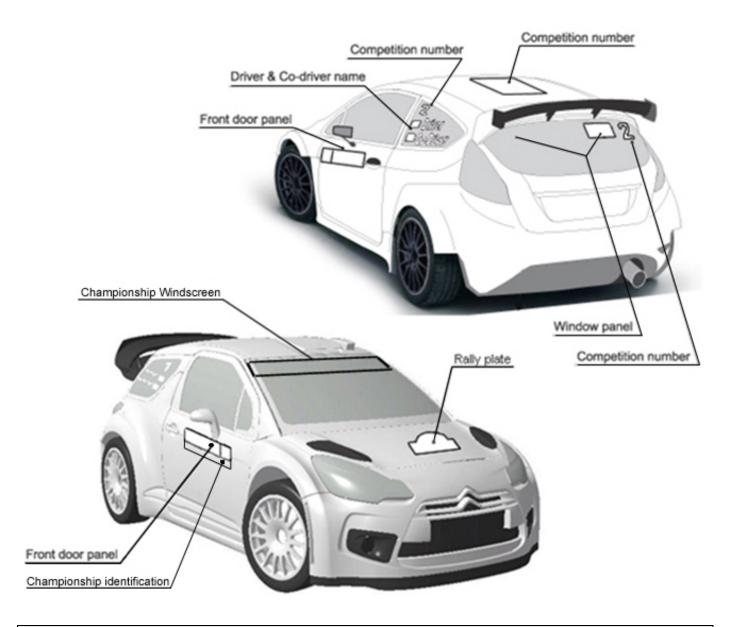
#### 19.1 REAR SIDE WINDOWS

The first initial(s) and surname of both driver and the co-driver, followed by the national flags of their passport nationalities, must appear on the rear side window on both sides of the car, adjacent to the competition number. The names must be:

- In white Helvetica.
  - In upper case for the initial(s) and first letter of each name with the remainder in lower case.
- 6 cm high and with a stroke width of 1.0 cm.

The driver's name shall be the upper name on both sides of the car.

# 19.2 DOOR PLATES AND COMPETITION NUMBERS



# **DRIVING CONDUCT**

# 20. BEHAVIOUR

# 20.1 GENERAL RULES

- **20.1.1** Crews must always behave in a sporting manner.
- **20.1.2** Cars may only be towed, transported or pushed in order to bring them back onto the rally road or to clear the rally route.
- **20.1.3** Exhibition driving may only be performed when permitted by the supplementary regulations of the rally.
- **20.1.4** Crews must always drive in the direction of the special stage (except solely to effect a turn round) under pain of exclusion pronounced by the clerk of the course.
- **20.1.5** On a road section that is a public road, a competition car may only be driven on four freely rotating wheels and tyres. Any infringements will be reported to the Stewards who may impose a penalty.

# 20.2 EXCESSIVE SPEED DURING RECONNAISSANCE

- **20.2.1** It is emphasised that reconnaissance is not practice. All the road traffic laws of the country in which the rally runs must be strictly adhered to and the safety and rights of other road users must be respected.
- **20.2.2** Speeding during reconnaissance will incur a fine applied by the clerk of the course as follows:

Per km per hour over the speed limit:

All drivers €25

**20.2.3** The amount of the fine will be unaltered by any fine imposed by the police.

**20.2.4** The fine will be doubled in case of a second offence committed in the same rally.

# 20.3 EXCESSIVE SPEED DURING THE RALLY

**20.3.1** Speeding during a rally as the first traffic infringement will incur a fine applied by the clerk of the course as follows:

Per km per hour over the speed limit:

All drivers €25

**20.3.2** The amount of the fine will be unaltered by any fine imposed by the police.

#### 20.4 TRAFFIC LAWS

**20.4.1** Throughout the rally, both crew members must have a valid driving licence and must observe the national traffic laws. Infringements will be referred to the clerk of the course.

**20.4.2** In the case of an infringement of the traffic laws committed by a crew participating in the rally, the police officers or officials having noted the infringement must inform the offender thereof, in the same way as for normal road users.

**20.4.3** Should the police or the officials decide against stopping the driver in the wrong, they may nevertheless request the application of any penalties set out in the supplementary regulations of the rally, subject to the following:

- that the notification of the infringement is made through official channels and in writing, before the posting of the provisional final classification
- that the statements are sufficiently detailed for the identity of the offending driver to be established beyond all doubt, and that the place and time of the offence are precise
- that the facts are not open to various interpretations.
- **20.4.4** For the first infringement other than speeding: a penalty will be applied by the Stewards.
- **20.4.5** For the second infringement: a 5-minute time penalty.
- **20.4.6** For the third infringement: exclusion applied only by the Stewards.

# **ENTRIES**

# 21. ENTRY PROCEDURE

# 21.1 SUBMISSION OF ENTRY FORMS

Any FIA competition licence-holder wishing to take part in a rally must send the due entry fee and the completed entry form to the rally secretariat before the closing date, as specified in the supplementary regulations. If this application is sent by fax or electronically, the original must reach the organisers within 7 days following the close of entries.

# 21.2 AMENDMENTS ON THE ENTRY FORM

A competitor may freely replace the car declared on the entry form with another from the same group and the same class, up to the moment of scrutineering.

# 21.3 ASN AUTHORISATIONS

For foreign competitors, drivers and co-drivers, authorisation must be given according to Art. 3.9 of the Code.

# 21.4 CHANGE OF COMPETITOR AND/OR CREW MEMBER(S)

A change of competitor is permitted up to the close of entries.

After the close of entries, one member of the crew may be replaced with the agreement of:

- the organisers, before the start of the administrative checks.
- the Stewards, after the commencement of these checks and before the publication of the list of crews eligible to take the start.

Only the FIA may authorise the replacement of both crew members or the competitor.

# 21.5 COMPETITORS' AND CREW MEMBERS' UNDERTAKINGS

By the very fact of signing the entry form, the competitor and the crew submit themselves to the sporting jurisdictions specified in the Code and its appendices, these regulations and the supplementary regulations of the rally.

# 22. ENTRY CLOSING DATES

# 22.1 RESPECT OF CLOSING DATES FOR ENTRIES

Closing dates for entries in each individual rally must be respected, irrespective of the Championship registration deadlines.

#### 22.2 ENTRY CLOSING DATES

The standard closing date for entries shall be 4 weeks before the start of reconnaissance.

#### 23. ENTRY FEES

# 23.1 PUBLICATION OF ENTRY FEES

- **23.1.1** Entry fees must be specified in the supplementary regulations.
- 23.1.2 Reference to Appendix VI of these regulations shall be made for priority drivers.

# 23.2 ACCEPTANCE OF ENTRY FORM

An entry application will be accepted only if accompanied by the total entry fees or by a receipt issued by the competitor's ASN.

# 23.3 REFUND OF ENTRY

Entry fees will be refunded in full:

- To candidates whose entry has not been accepted.
- In the case of the rally not taking place.

# 23.4 PARTIAL REFUND OF ENTRY

Entry fees may be partially refunded following such conditions as provided for in the supplementary regulations.

# 24. CLASSES

# 24.1 CHANGE OF CLASS ENTERED

At the time of scrutineering, if a car as presented does not correspond to the group and/or class in which it was entered, the Stewards may transfer it to the appropriate group and/or class recommended by the scrutineers.

# RECONNAISSANCE

# 25. RECONNAISSANCE

#### 25.1 RECONNAISSANCE CARS

Common requirements for all cars used for reconnaissance:

- The car must be painted in a single colour, with no advertising, stickers, etc.
- Underbody protection is authorised (complying with the Group N regulations).
- Two additional road-homologated headlamps are authorised.
- The crew may use a "light" intercommunication system (without helmets).
- On-board navigation equipment may be fitted.

Cars which conform to the following specifications may be used:

# 25.1.1 Standard Cars

- Totally unmodified standard cars as offered for sale to the general public with a normally aspirated petrol or turbo diesel engine having a maximum cylinder capacity of 2000cc.
- SUV type vehicles.

# 25.1.2 Production cars

- The engine shall be a series production engine (complying with the Group N regulations).
- The gearbox shall be a series production gearbox (complying with the Group N regulations).
- The exhaust shall be a series production exhaust with a maximum noise level within the permitted legal tolerances of the organising country.

- Suspensions shall comply with the Group N regulations.
- The fitting of a steel safety rollbar complying with Arts. 253-8.1 to 8.3 of Appendix J is authorised.
- Bucket seats in colours similar to those of the interior of the car are authorised.
- The rims are free within the limits of Appendix J. Group N.

# 25.2 TYRES FOR RECONNAISSANCE CARS

Tyres used for reconnaissance shall be:

- Road-homologated series production tyres for asphalt.
- Free tyres for gravel, unless otherwise detailed in the supplementary regulations.

# 25.3 RESTRICTION OF RECONNAISSANCE

Any driver, or his co-driver, who is, or who in the last two years has been a priority driver, who has entered or intends to enter a WRC rally and who wishes to drive on any road which is or might be used as a special stage in that rally, may only do so after he has obtained the organiser's written permission. This shall not apply when the person is known to live in the area. The written permission must then be sent to the FIA. Failure to respect this rule shall result in the driver being reported to the Stewards.

# 25.4 RUNNING OF RECONNAISSANCE

#### 25.4.1 Timetable

Reconnaissance must take place according to a timetable set by the organiser. Participation in reconnaissance is not compulsory.

# 25.4.2 Respect of reconnaissance timetable

Only with the express authorisation of the clerk of the course may any person connected with an entered crew travel on or over the route of a special stage of the rally (except on foot) from the end of reconnaissance.

# 25.4.3 Number of passages

Each crew is limited to two passages on each special stage (special stages run twice are considered to be one special stage). During reconnaissance there shall be control marshals at the start and stop point of each special stage to record the number of passages. Further checks may also be carried out within special stages.

# 25.4.4 Speed during reconnaissance

The organiser may determine a speed limit in the special stages. Such limits must appear in the supplementary regulations and may be checked at any time during reconnaissance or by use of GPS recorders to be carried at least in the cars of Priority drivers. The use of such recorders may involve a fee.

#### 25.4.5 Shakedown

It is not mandatory to include shakedown in the reconnaissance schedule.

# 25.4.6 Service during reconnaissance

During the reconnaissance timetable, service of reconnaissance cars may only be provided by a maximum of 2 technicians per crew using a vehicle of a maximum of 3.5 tonnes and carrying all necessary service equipment on board.

A car pass will be issued by the organiser for this purpose.

This vehicle may travel on the special stages only to recover their reconnaissance car.

#### 25.4.7 Crew

During each passage through a special stage, a maximum of 2 persons (the crew) are permitted in the car.

# 25.5 PARTICIPATION IN RECONNAISSANCE ONLY

Any driver holding the appropriate international licence may apply to take part in reconnaissance for a rally. The regulations on reconnaissance must be respected in their entirety, the organiser must approve the application and if a fee applies, it shall be mentioned in the supplementary regulations.

# **SCRUTINEERING CHECKS**

# 26. BEFORE THE START OF THE COMPETITIVE ELEMENT OF THE RALLY

# 26.1 GENERAL

**26.1.1** Cars may be presented at scrutineering by a representative of the team unless otherwise detailed in supplementary regulations.

**26.1.2** At scrutineering, competitors must produce all items of clothing including helmets and head retaining device intended to be used. Compliance with Appendix L Chapter III will be checked.

**26.1.3** All cars must have their sump guards removed for sealing of gearboxes and differentials, and be kept with the car for the purpose of weighing.

- **26.1.4** The crew must show the car's complete certified homologation form.
- **26.1.5** The Manufacturers or WRC Teams registered in the Championship may present a signed Certificate of Technical Conformity.
- **26.1.6** Scrutineers will require the car to be identified. The chassis and cylinder block will be marked.
- **26.1.7** After scrutineering, if a car is found not to comply with technical and/or safety regulations, the Stewards may set a deadline before which the car must be made to comply, or may refuse the start.

# 26.2 TIMETABLE

A timetable for sealing components and checking the weight of cars entered by Manufacturers and WRC Teams shall be issued in the supplementary regulations or in a bulletin.

# 27. DURING THE RALLY

#### 27.1 ADDITIONAL CHECKS

Checks on safety items, including clothing, as well as on the car, may be carried out at any time during the rally including shakedown.

# 27.2 RESPONSIBILITY OF THE CREWS

- **27.2.1** The competitor is responsible for the technical conformity of his car throughout the rally.
- **27.2.2** Should identification marks (see Arts. 26.1.6 and 63) be affixed, it is the responsibility of the competitor to see that these are preserved intact from pre-rally scrutineering until the end of the rally or until it will be allowed by these regulations to cut the seals. Should they be missing, this will be reported to the Stewards.
- **27.2.3** It is also the responsibility of the competitor to see to it that any part of the car which has been handled during checking is reinstalled correctly.
- **27.2.4** Any fraud discovered, and in particular identification marks presented as original which have been tampered with, will be reported to the Stewards.

# 28. FINAL CHECKS

# 28.1 FINAL PARC FERMÉ

- **28.1.1** After finish formalities, cars must be placed in a parc fermé where they must remain until released by the Stewards.
- **28.1.2** The provisional official classification shall be published at the time specified in the supplementary regulations (or in a bulletin) which shall be as soon as practical after the last car has checked in at the final control, even if final scrutineering remains in progress.
- **28.1.3** When the protest time limit has expired, the Stewards may open the parc fermé, even if final scrutineering remains in progress.

# 28.2 SELECTION OF CARS

Post-rally scrutineering involving the dismantling of a car may be carried out either at the discretion of the Stewards or following a protest, or upon the recommendation of the clerk of the course to the Stewards.

# **SHAKEDOWN**

# 29. SHAKEDOWN

# 29.1 RUNNING OF SHAKEDOWN

- **29.1.1** The shakedown stage shall be run as if it were a stage run during the rally and include all the appropriate safety measures.
- **29.1.2** The shakedown stage may be run using a super special stage or part of a stage of the itinerary of the rally.

# 29.2 SHAKEDOWN REQUIREMENTS

- **29.2.1** A shakedown stage will be organised with the purpose of being both a media and promotional opportunity and for competitors to trial their cars.
- **29.2.2** P1 and P2 drivers shall complete a minimum of 4 passages of the shakedown stage.
- **29.2.3** For P3 and non-priority drivers, participation is optional.

**29.2.4** The ideal timeframe shall allow: 2 hours for P1 and P2 drivers, a further 2 hours for all Priority drivers and an optional final 2 hours for all non-priority drivers.

# 29.3 DISCLAIMER

Any passenger on board the car during shakedown who is not entered for the rally must have signed a disclaimer provided by the organiser.

# 29.4 BREAKDOWN DURING SHAKEDOWN

A competitor whose car breaks down during the shakedown shall nevertheless be required to attend the ceremonial start as outlined in Art. 43.

#### 29.5 TECHNICAL REQUIREMENTS

Before the shakedown the cars must pass scrutineering. For applicable cars, the engine, the complete transmission and the mechanical parts mentioned in Arts. 63 to 65 of these regulations must be sealed.

# 29.6 SERVICE DURING SHAKEDOWN

Service may be only carried out in the main service park, unless otherwise permitted in the supplementary regulations of the rally. Limitation on the number of personnel as per Art. 48.3 will not apply.

# 30. FREE PRACTICE / QUALIFYING

The organisation of a Free Practice / Qualifying stage for P1 and P2 drivers is no longer applicable for 2014.

# **CONTROLS**

# 31. CONTROLS - GENERAL REQUIREMENTS

# 31.1 SIGNAGE OF CONTROLS

All controls, i.e. passage and time controls, start and finish of special stages, regrouping and neutralisation control areas shall be indicated by means of FIA-approved standardised signs complying with the drawings and distances in Appendix I.

# 31.2 PROTECTIVE BARRIERS

An area of at least 5 m both before and after a control shall be protected by barriers on both sides of the road to enable control duties to be carried out.

# 31.3 STOPPING TIME IN CONTROL AREAS

The stopping time within any control area is limited to the time necessary for carrying out control operations.

# 31.4 READINESS TO WORK

- **31.4.1** Controls shall be ready to function at least 30 minutes before the target time for the passage of the first competing car.
- **31.4.2** Unless the clerk of the course decides otherwise, they will cease to operate 15 minutes plus exclusion time after the due time of arrival of the last competing car.

# 31.5 SEQUENCE OF CONTROLS AND DIRECTION

- **31.5.1** Crews must check in in the correct sequence of controls and in the direction of the rally route.
- **31.5.2** It is prohibited to re-enter a control area.

# 31.6 MARSHALS' INSTRUCTIONS

- **31.6.1** Crews are obliged to follow the instructions of the marshals of any control. Failure to do so will be reported to the Stewards.
- **31.6.2** All control officials must be identifiable. At each control, the chief official must wear a distinctive tabard.

# 31.7 MEDIA ZONES

A barriered media zone will be established prior to the yellow time control board at service parks, remote services or regroup parks and within the holding park before the podium procedure at the finish. Access to this media zone shall be limited to personnel holding the appropriate pass.

# 31.8 ON-BOARD CAMERA DATA EXCHANGE POINTS

On-board camera data may be exchanged when in the presence of a member of the team in the media zone, in regroups or parc fermés and at the exit of remote refuel zones.

The organisers may also establish on-board camera (OBC) data exchange points within the itinerary. Such points must be notified in a Communication from the clerk of the course and are solely for the exchange of video data.

# 32. PASSAGE CONTROLS

At these controls, identified by the signs shown in Appendix I, the marshals must simply stamp and/or sign the time card as soon as it is handed in by the crew, without mentioning the time of passage.

#### 33. TIME CONTROLS

# 33.1 OPERATION

At these controls, the marshals shall mark on the time card the time at which the card was handed in. Timing will be recorded to the complete minute.

#### 33.2 CHECK-IN PROCEDURE

- **33.2.1** The check-in procedure begins at the moment the car passes the time control area entry board.
- **33.2.2** Between the area entry board and the control, the crew is forbidden to stop for any reason or to drive at an abnormally slow speed.
- **33.2.3** The actual timing and entry of the time on the time card may only be carried out if the two crew members and the car are in the control area and within the immediate vicinity of the control table.
- **33.2.4** The check-in time shall correspond to the exact moment at which one of the crew members hands the time card to the appropriate marshal.
- **33.2.5** Then, either by hand or by means of a print-out device, the appropriate marshal shall mark on the card the actual time at which the card was handed in, and nothing else.
- **33.2.6** The target check-in time is the time obtained by adding the allowed target time to the special stage start time or to the previous TC time, these times being expressed to the minute.
- **33.2.7** The target check-in time is the responsibility of the crews alone, who may consult the official clock on the control table. The marshals may not give them any information on this target check-in time.
- 33.2.8 The crew will not incur any penalty for checking in before time if the car enters the control area during the target check-in minute or the minute preceding it.
- **33.2.9** The crew will not incur any penalty for lateness if the act of handing the card to the appropriate marshal takes place during the target check-in minute.
- **33.2.10** Any difference between the actual check-in time and the target check-in time shall be penalised as follows:
  - a) For late arrival: 10 seconds per minute or fraction of a minute.
  - **b)** For early arrival: 1 minute per minute or fraction of a minute.
- **33.2.11** Provided that it has been stated in the supplementary regulations of the rally or is indicated in a later bulletin, the organisers may authorise crews to check in before time without incurring any penalty.
- **33.2.12** If it is found that a crew has not observed the rules for the check-in procedure, the chief marshal at the control must make this the subject of a written report to be sent immediately to the clerk of the course.
- **33.2.13** At the discretion of the clerk of the course, a crew which has been penalised for early arrival may be neutralised for the amount of time necessary for it to leave at the time originally envisaged.

# 33.3 TIME CONTROL FOLLOWED BY A SPECIAL STAGE

When a time control is followed by a start control for a special stage, the following procedure shall be applied:

**33.3.1** At the time control at the finish of a road section, the appropriate marshal will enter on the time card both the check-in time of the crew and its provisional stage start time. There must be a 3-minute gap to allow the crew to prepare for the stage start and come to the start line.

- **33.3.2** If two or more crews check in on the same minute, their provisional start times for that special stage shall be in the order of their relative arrival times at the preceding time control. If the arrival times at the preceding time control are the same, then the times at the time control previous to that one will be taken into account, and so on.
- **33.3.3** Having checked in at the time control, the competing car shall be driven to the start control of the special stage from where the crew shall start according to the procedure laid down in these regulations (see Art. 37).
- **33.3.4** If there is a difference between the provisional and actual start times, the time entered by the marshal at the start of the special stage shall be binding, unless the Stewards decide otherwise.
- **33.3.5** The stage start time shall then be the start time for calculating the check-in time at the next time control.

# 34. EXCLUSION FOR LATENESS

# 34.1 MAXIMUM PERMITTED LATENESS

Any lateness exceeding 30 minutes on the target time between two time controls, or at the end of each section or an accumulative lateness exceeding 30 minutes in all the sections between two overnight regroups, will result in the competitor concerned being excluded by the clerk of the course. The crew may nevertheless re-start the rally under the provisions of Art. 46. In calculating such exclusion, the actual time and not the penalty time (10 seconds per minute) applies.

#### 34.2 EARLY ARRIVAL

Early arrival shall under no circumstances permit crews to reduce the lateness counting towards exclusion.

#### 34.3 NOTIFICATION OF EXCLUSIONS

Exclusion for exceeding the maximum permitted lateness may only be announced at the end of a section.

# 35. REGROUPING CONTROLS

# 35.1 PROCEDURE AT A REGROUP

- **35.1.1** On arrival at regroup controls, crews will receive instructions concerning their starting time. They must then drive their car as directed by marshals.
- **35.1.2** All crews must be prepared to be present for up to 5 minutes in an autograph zone, organised adjacent to the TC and accessible to the public.

# 35.2 EXIT FROM A REGROUP

Except after an overnight regroup, the cars shall re-start in the order of arrival at the regroup.

# **SPECIAL STAGES**

# 36. GENERAL

# 36.1 TIMING

For special stages, timing will be to the tenth of a second.

For the "Power Stage", timing will be to the thousandth of a second.

#### 36.2 FIA OFFICIALS AND DELEGATES

When carrying out their duties, the entry of FIA officials and delegates onto the route of special stages must take place at the latest 30 minutes before the start time of the final course car (car n° 0) although the FIA Safety delegate may have a later time for entry to the special stages. If car n° 0 catches up with them while on the route of a special stage, they must stop, park and wait for the sweeper car to pass before continuing.

# 36.3 EVACUATION BY HELICOPTER

If evacuation by helicopter is foreseen, the following must be respected:

**36.3.1** When weather conditions prevent the use of a helicopter, a special stage may be delayed or terminated (on the joint decision of the clerk of the course and the chief safety officer) if the transfer time by

ambulance to the selected hospital is greater than the time deemed appropriate after consultation with the chief medical officer.

**36.3.2** The presence of a helicopter does not remove the obligation to plan land evacuation in the presence of a doctor proficient in resuscitation and experienced in the pre-hospital treatment of accident victims, possibly assisted by a paramedic qualified in resuscitation, for a casualty needing intensive care during transport.

# 37. SPECIAL STAGE START

#### 37.1 START POINT

Special stages commence from a standing start, with the car placed on the starting line.

#### 37.2 START PROCEDURE

The electronic start procedure shall be clearly visible to the crew from the start line and may be displayed as a countdown clock and/or a sequential light system. If the start light sequence is different from that in Appendix VII, it must be described in the supplementary regulations.

# 37.3 MANUAL START PROCEDURE

In the event of having to use a manual start procedure after handing the time card back to the crew, the start marshal will count down aloud: 30" - 15" - 10" and the last five seconds one by one. When the last 5 seconds have elapsed, the starting signal shall be given.

#### 37.4 DELAYED START THROUGH FAULT OF CREW

- **37.4.1** In the event of a start delayed through a fault of the crew, the marshal will enter a new time on the time card, the penalty then being 1 minute per minute or fraction of a minute late.
- **37.4.2** Any crew refusing to start a special stage at the time allocated to it will be reported to the Stewards, whether the special stage is run or not.
- **37.4.3** Any car not able to start from the start line within 20 seconds of the signal to do so will be excluded and the car immediately removed to a safe place.

# 37.5 DELAY OF A SPECIAL STAGE

When the running of a stage has been delayed for more than 20 minutes, the spectators must be advised that the stage is about to recommence before the passage of the next competing car. Alternatively the stage shall be stopped.

# 37.6 FALSE START

A false start, particularly one made before the signal has been given, will be penalised as follows:

1<sup>st</sup> offence: 10 seconds. 2<sup>nd</sup> offence: 1 minute. 3<sup>rd</sup> offence: 3 minutes.

Further offences: at the Stewards' discretion.

These penalties do not prevent the Stewards from imposing heavier penalties if they judge it necessary.

# 38. SPECIAL STAGE FINISH

# 38.1 FINISH LINE

Special stages must end in a flying finish. Stopping between the yellow warning sign and the stop sign is forbidden and will be reported to the Stewards. Timing will be recorded at the finish line, using electronic beams, and be backed up by stopwatches. The timekeepers must be positioned level with the finish line, indicated by the sign bearing a chequered flag on a red background.

# 38.2 STOP POINT

The crew must report to the stop point indicated by a red "STOP" sign to have its finishing time entered on the time card (hour, minute, second, and tenth of a second). If the timekeepers cannot give the exact finishing time to the marshals immediately, the latter may only stamp the crew's time card and the time will be entered at the next neutralisation area or regrouping control.

# 39. INTERRUPTION OF A SPECIAL STAGE

When a special stage is interrupted or stopped for any reason, each crew affected will be allocated a time which is judged the fairest. However, no crew which is solely or jointly responsible for stopping a stage may benefit from this measure.

# 40. COMPETITOR SAFETY

#### 40.1 EQUIPMENT OF THE CREWS

Whenever a car is in motion on a special stage, the crew must wear homologated crash helmets, all required safety clothing and equipment in compliance with Appendix L Chapter III - Drivers' Equipment as intended by the equipment manufacturer and have their safety belts fastened. Any infringement will be penalised by the clerk of the course who may also refer the matter to the Stewards.

# 40.2 SOS/OK SIGNS

- **40.2.1** Each competing car shall carry a red "SOS" sign and on the reverse a green "OK" sign measuring at least 42 cm x 29.7 cm (A3).
- **40.2.2** In the case of an accident where urgent medical attention is required, when possible the red "SOS" sign should be immediately displayed to the following cars and to any helicopter attempting to assist.
- **40.2.3** Any crew which has the red "SOS" sign displayed to them, or which sees a car which has suffered a major accident where both crew members are seen inside the car but are not displaying the red "SOS" sign, shall immediately and without exception stop to render assistance. All following cars shall also stop. The second car at the scene shall proceed to inform the next radio point. Subsequent cars shall leave a clear route for emergency vehicles.
- **40.2.4** In the case of an accident where immediate medical intervention is not required, the "OK" sign must be clearly shown by a crew member to the following vehicles and to any helicopter attempting to assist.
- **40.2.5** If the crew leaves the vehicle, the "OK" sign must be displayed so that it is clearly visible to other competitors.
- **40.2.6** Any crew which is able but fails to comply with the above rules will be reported to the clerk of the course.
- **40.2.7** The road book shall contain a page giving the accident procedure.
- **40.2.8** Any crew retiring from a rally must report such final retirement to the organisers as soon as possible, save in a case of force majeure. Any crew failing to comply will be subject to a penalty at the Stewards' discretion.

# 40.3 ACCIDENT REPORTING

If a crew is involved in an accident in which a member of the public sustains physical injury, the procedure as laid down in Art. 40.2.3 must be followed.

# 40.4 RED TRIANGLE

**40.4.1** Each competing car must carry a red reflective triangle which, in the event of the car stopping in a special stage, must be placed in a conspicuous position by a member of the crew at least 50 metres before the car's position, in order to warn following drivers. Any crew failing to comply may be subject to a penalty at the discretion of the Stewards.

**40.4.2** This triangle must be placed even if the stopped car is off the road.

# 40.5 USE OF YELLOW FLAGS

- **40.5.1** On passing a displayed yellow flag, the driver must immediately reduce speed, maintain this reduced speed until the end of the special stage, and follow the instructions of any marshals or intervention car drivers. Flags will be displayed at all radio points preceding the incident. Failure to comply with this rule will entail a penalty at the discretion of the Stewards.
- **40.5.2** A crew which has been shown the yellow flag will be given a notional time for the stage, as in Art. 39.
- **40.5.3** The yellow flag will be displayed to crews only on the instruction of the clerk of the course. The flags may only be displayed at radio points marked in the road book and by a marshal wearing a distinctive jacket of the colour stipulated in Appendix H and on which is marked the radio point symbol. The time of deployment of the flag will be recorded and notified to the clerk of the course who may allocate each crew affected a time which is judged to be the fairest.
- **40.5.4** No flag other than the yellow flag may be deployed at any point in a special stage.

- **40.5.5** A yellow flag must be available at each stage radio point (situated at approximately 5 km intervals).
- **40.5.6** If different signalling systems (e.g. flashing lights) are used in super special stages, full details must be included in the supplementary regulations.
- **40.5.7** If a stage is interrupted or stopped and the crews are required to pass through the special stage, a yellow flag must be displayed at the start to inform the drivers how they must proceed.

# 40.6 YELLOW FLAG POINTS DURING RECONNAISSANCE

During reconnaissance, a sign bearing the radio post symbol must be displayed at the location of each radio point. This sign may be smaller than that used in the rally but must be clearly visible to crews performing reconnaissance in order that the locations may be noted.

# 41. SUPER SPECIAL STAGES

# 41.1 CHARACTERISTICS OF A SUPER SPECIAL STAGE

- **41.1.1** When more than one car starts at the same time, the track design at each starting point must be similar. The same starting procedure must apply to each car. It is permitted to stagger the starting line for the cars to equalise the length of the stage from the different starting positions.
- **41.1.2** The running of a super special stage is optional.

# 41.2 RUNNING OF A SUPER SPECIAL STAGE

The specific regulations regarding the running, starting order and time intervals of a super special stage are entirely at the discretion of the organiser. However, this information must be included in the supplementary regulations of the rally.

# 41.3 SAFETY

- **41.3.1** A system of yellow flags deployed by marshals or of yellow lights must be positioned to signal competitors to stop or slow. See also Art. 40.5.6.
- **41.3.2** To ensure safety, the car of a competitor who fails to complete the stage will be transported to the end of the stage by the organisers.

# **PARC FERME**

# 42. RULES OF PARC FERME

# 42.1 APPLICATION

Cars are subject to parc fermé rules:

- **42.1.1** From the moment they enter a regroup park between two sections, until they leave it.
- **42.1.2** From the moment they enter and/or check in at a control area until they leave it.
- **42.1.3** From the moment they reach the end of the competitive element of the rally until the Stewards have authorised the opening of the parc fermé.

# 42.2 PERSONNEL ALLOWED IN THE PARC FERMÉ

- **42.2.1** As soon as they have parked their car in the parc fermé, the drivers must stop the engine and the crew must leave the parc fermé. Nobody, except the officials of the rally carrying out a specific function, is allowed in the parc fermé.
- **42.2.2** Crews may enter the parc fermé 10 minutes before their starting time.

# 42.3 PUSHING A CAR IN THE PARC FERMÉ

Only the officials on duty and/or the members of the crew are authorised to push a competing car inside a parc fermé.

# 42.4 CAR COVERS

Car covers may not be used.

# 42.5 REPAIRS IN PARC FERME

**42.5.1** If the scrutineers consider that the state of a car has become sufficiently defective that safety might be affected, with the permission of the FIA Technical delegate and in the presence of a scrutineer, one team member may repair or exchange those FIA-homologated safety items in conformity with

Appendix J, which are included in an FIA technical list and mounted in the car (i.e. seat belt, extinguisher, etc.).

**42.5.2** With the prior consent of the clerk of the course and under the supervision of an authorised marshal or scrutineer, the crew and up to 3 team personnel may change the window(s).

**42.5.3** If the time taken for completion of the above repairs results in delay beyond the originally scheduled start time, the crew will be given a new start time from completion of the repair, the penalty for which is 1 minute per minute or fraction of a minute.

# 42.6 PARC FERME AFTER THE END OF THE RALLY

Tracking system devices and on-board cameras may be removed in the parc fermé only with the agreement of the FIA Technical delegate and under the control of the marshals.

# STARTS AND RESTARTS

# 43. CEREMONIAL START

A ceremonial start may be organised to improve the promotional and media interest of the rally. The start interval and order for a ceremonial start are at the discretion of the organiser.

The schedule and the place of any ceremony must be indicated in the supplementary regulations. Where a crew in its competing car is unable to participate in the ceremonial start, it shall be permitted to start the remainder of the rally at its allocated start time provided that the Stewards are notified and subject to passing the necessary scrutineering checks. The crew concerned must still attend the ceremonial start wearing overalls and at their due time.

# 44. START AREA

#### 44.1 RALLY START

Before the start of the competitive element of the rally, the organisers may assemble all the competing cars in a starting area into which cars must be driven a maximum of 4 hours before the start time as detailed in the supplementary regulations. The exclusively pecuniary penalties for late arrival in the starting area shall be specified in the supplementary regulations.

#### 44.2 SECTION START

Any crew reporting more than 30 minutes late at the start of a section shall not be allowed to start that section.

# 45. START ORDER AND INTERVALS

#### 45.1 REPOSITIONING OF DRIVERS

The clerk of the course may, for reasons of safety and with the knowledge of the Stewards, reposition drivers or change the time interval between cars.

# 45.2 START ORDER OF THE RALLY

# 45.2.1 P1 and P2 drivers

P1 and P2 drivers shall start the rally in the order of the provisional classification of the World Rally Championship for Drivers for the current year. For the first round of the Championship, the start order shall be that of the final classification of the previous year. The FIA shall decide the order of drivers who have not been classified in the previous World Rally Championship for Drivers.

#### 45.2.2 P3 drivers

P3 drivers shall start the first section of the rally in the order of the provisional classification of their respective Championships for the current year. For the first round of the Championship, the start order shall be that of the final classification of the previous year. The FIA shall decide the order of drivers who have not been classified in the previous year.

# 45.2.3 Other drivers

All other drivers shall start as recommended by the organiser.

# 45.3 START ORDER FOR SUBSEQUENT DAYS

**45.3.1** The start order for the first section on subsequent second days shall be based on the classification at the finish of the final special stage of the previous day excluding super special stages if run at the end of the day.

# 45.3.2 P1 and P2 drivers

P1 and P2 drivers shall normally re-start as a merged group in reverse order according to their overall classification.

# 45.3.3 P3 drivers

P3 drivers shall normally re-start as a merged group after the P1 and P2 drivers in the order of their provisional classification as stated in Art. 45.4.1.

# 45.3.4 Other drivers

All other drivers shall normally re-start after the P1, P2 and P3 drivers in the order of their provisional classification as stated in Art. 45.4.1.

# 45.3.5 P1 and P2 drivers re-starting under Rally 2

P1 and P2 drivers who retired the previous day shall re-start the subsequent day after the group of P1 and P2 drivers.

# 45.4 START INTERVALS

- **45.4.1** P1, P2 and P3 drivers on the start list and on the re-start lists will have an interval between their start times of at least 2 minutes.
- **45.4.2** All other cars will start with an interval of at least 1 minute.

# 46. RE-START AFTER RETIREMENT / RALLY 2

# 46.1 GENERAL

- **46.1.1** Unless stated differently in the rally supplementary regulations, a crew which has failed to complete a section may be assumed to re-start the rally from the start of the next section following the overnight regroup unless they confirm otherwise with the clerk of the course by completing of the form located in the rear of the road book and lodging it with the organiser as soon as possible before the publication of the re-start list.
- **46.1.2** After the clerk of the course has been informed of a retirement, the crew must hand in their time card. When retirement is on a special stage, that stage time will not be recorded.
- **46.1.3** In the case of exclusion under Art. 34 of these regulations, the competitor concerned will be allowed to re-start after the next overnight regroup. The time penalty will be applied from the TC at which the competitor concerned has exceeded the maximum permitted lateness.
- **46.1.4** Any crew which has retired from a section on the last day of the rally will not be classified.

# 46.2 PENALTIES

For all crews which re-start a time penalty will be applied. This time penalty will be as follows:

- **46.2.1** For every stage or super special stage missed: 5 minutes.
- **46.2.2** However, should the first special stage or super special stage that is missed be that run as Section 1 when followed by an overnight regroup before Section 2 or the last stage before an overnight regroup, the penalty will be 10 minutes. This 10 minute penalty can be applied only once in a rally.
- **46.2.3** This time penalty will be added to the fastest time of the drivers' priority group (P1, P2, P3 split as WRC 2 and WRC 3) for each missed stage, which shall include the special stage or super special stage on which the crew has retired. For non-priority drivers, this time penalty will be added to the fastest time achieved in its class by a non-priority driver.
- **46.2.4** Should retirement occur after the last special stage or super special stage before an overnight regroup, the crew will nonetheless be deemed to have missed that last special stage or super special stage.
- **46.2.5** In the case of Super Special stages, should two such stages each of less than 2.5 km be run consecutively, any priority crew unable to complete either the first or the second passage of the SSS will be allocated the fastest aggregate times of the driver's priority group plus half the time penalty in Arts. 46.2.1 or 46.2.2 of these regulations for each special stage missed. In the case of non-priority drivers, this time penalty will be added to the fastest time achieved in its class by a non-priority driver.

# 47. REPAIRS PRIOR TO A REISTART

# 47.1 SERVICE LOCATION AND TIME ALLOWED

**47.1.1** The car of any FIA priority driver wishing to re-start must be serviced in the rally service park. After retirement, the vehicle must remain where it has retired until permission has been received from the clerk of the course to remove it directly to the parc fermé.

Service of retired cars of any FIA priority driver must respect all the relevant conditions of these regulations. The car may be removed once for service at any time from the parc fermé for a maximum of 3 hours (including the 45' flexi-servicing and any maximum lateness allowed between two time controls). However, all cars must be returned to the parc fermé at least 4 hours before the start of the next section after an overnight regroup.

**47.1.2** There are no restrictions on service of retired cars of other crews but their cars must be present in the parc fermé at least 4 hours before the time of the start of the next section after an overnight regroup.

# 47.2 TECHNICAL REQUIREMENTS OF REPAIRED CARS

- **47.2.1** Only when a repaired car has passed inspection by the scrutineers may it re\_start the next section as indicated above.
- **47.2.2** The same engine block and bodyshell must be used throughout the rally.
- **47.2.3** The change of an engine after the start of the competition element of the rally is not permitted.
- **47.2.4** Only those components which have been sealed at initial scrutineering may be used throughout the Rally. Such components must remain in their sealed state.

# 47.3 REPAIRS PRIOR TO REISTARTING SECTION 2

The following applies when a crew does not complete a stage or a super special stage run as Section 1 followed by an overnight regroup before Section 2.

# 47.3.1 FIA Priority drivers:

If the car cannot be repaired within the 3 hours of service or is not present in the parc fermé 4 hours before the start of Section 2, it will not be permitted to relistart. However, as the car has already started, it will collect a penalty as detailed in Art. 46.2 for each stage missed in the remaining sections before the next overnight regroup. The car will then have additional service possible as per normal procedure and be permitted to start the following day. The car must remain in the parc fermé at all times except during the permitted service times.

# 47.3.2 Non-Priority drivers:

If the car is not present in the parc fermé 4 hours before the start of Section 2, it will not be permitted to restart. However, as the car has already started, it will collect a penalty as detailed in Art. 46.2 for each stage missed in the remaining sections before the next overnight regroup. The car will then have additional service possible as per normal procedure and be permitted to start, provided that it is present in the parc fermé 4 hours before the re-start.

# SERVICE

# 48. SERVICING - GENERAL CONDITIONS

# 48.1 PERFORMING OF SERVICE

- **48.1.1** From TC0, service of a competing car may be carried out only in service parks and remote service zones with the exception of repairs to retired cars of non-priority drivers intending to re-start.
- **48.1.2** The crew, using solely the equipment on board and with no external physical assistance, may perform service on the car at any time, other than where this is specifically prohibited.

# 48.2 TEAM PERSONNEL & SERVICE RESTRICTIONS

- **48.2.1** The presence of team personnel or any team conveyance (including helicopters) is prohibited within 1 kilometre of its competing car except:
- In service parks and in remote service zones
- In refuel zones
- For one team member per car in official car wash areas
- Where permitted by bulletin
- In special stages (from the yellow sign at the beginning of the time control to the stop sign at the end of the special stage)
- Whilst the cars are in a media zone

- Where the competing cars following the route as prescribed in the road book are required to use the same road(s) at the same time as team personnel, provided that they do not stop at the same location at the same timeÈ
- **48.2.2** The passing of food, drink, clothing and information (data card, road book, etc.) to or from the crew is permitted in service parks, remote service zones or whilst the cars are in a media zone.
- **48.2.3** It is permitted to have a competition car linked by a cable to a computer that is positioned inside the service zone and operated by a person without an armband. This person may not touch the car or any parts to be fitted to the rally car.

# 48.3 LIMITATION ON NUMBER OF PERSONNEL

**48.3.1** Competitors of P1 drivers may have up to eight persons working on their cars, plus one medical assistant who shall deal with medical and driver equipment matters. Except in the refuel and tyre marking zones, or when driving a car between the parc fermé and the service park, these persons must wear armbands provided by the FIA.

# 49. SERVICE PARKS

# 49.1 SERVICE PARKS - GENERAL

Throughout the rally there shall be one main service park. Organisers may, however, submit to the FIA promotional justification to support relocation during a rally.

#### 49.2 SERVICE PARK SCHEDULES

The schedule for each car in the service park is as follows:

- **49.2.1** 15 minutes before the first SS following an overnight regroup.
- Not mandatory for section 1, except after a competitive element of the rally and an overnight parc fermé.
- Technical checks may be carried out within the parc fermé.
- **49.2.2** 30 minutes between two groups of stages
- Optional if remote service zone(s) is/are used.
- Preceded by a 3-minute technical zone which may be within a regroup.
- **49.2.3** 45 minutes at the end of each section before an overnight regroup except after the final section of the rally.
- 10-minute technical checks to be carried out in the parc fermé preceding flexi-service.
- **49.2.4** 10-minute service prior to the finish.
- Preceded by a 3-minute technical zone which may be within a regroup.

# 49.3 SERVICE PARK IDENTIFICATION

Service parks are indicated in the rally itinerary with a time control at the entrance and exit (the 25 m distance referred to in Appendix I shall be reduced to 5 m).

# 49.4 SPEED INSIDE SERVICE PARKS

The speed of cars in the service parks may not exceed 30 kph. Failure to comply with this limit shall result in a penalty applied by the Stewards.

# 49.5 EXTERNAL ASSISTANCE

Inside the service park, it is permitted to tow, transport or push a car.

# 49.6 LAYOUT OF SERVICE PARKS

- **49.6.1** The organiser must allocate a 'Service Park Zone' (defined by length, width and location) to each competing team within the service park. Any team vehicles must be parked within their 'zone'. These vehicles must carry Service or Auxiliary plates.
- **49.6.2** Any vehicles not parked totally within the area allocated must be parked in an adjacent parking area with pedestrian access to the service park. These vehicles will be allocated an Auxiliary plate.
- **49.6.3** Organisers are encouraged to work with the Promoter to maximise promotional opportunities and viewing for spectators in the service park. Where possible, this shall include competitor access to their allocated service area from the back to enable the public to have access to crews and teams.
- **49.6.4** All competitors entered in Support Championships (WRC 2 and/or WRC 3) must be in the same area of the service park unless otherwise permitted as per Art. 49.6.5.
- **49.6.5** A Manufacturer or WRC Team may send a request to the event organiser and the Promoter to service an additional car or cars in its service area.

# 50. EMPTYING AND/OR REFILLING THE TANK IN THE SERVICE PARK

When necessary as part of service, changing of fuel tank, changing of fuel pump, changing of fuel filter, changing of any other item of the fuel circuit, emptying and/or refilling is permitted in a service park provided that:

- The work is carried out with the knowledge of the organiser
- Fire extinguisher with operator on standby to be provided by the competitor
- No other work is carried out on the car while the fuel circuit is open and/or during the emptying and/or refilling operation
- A suitable safety perimeter is established around the car
- Only sufficient fuel is added to reach the next refuel zone.

# 51. FLEXI-SERVICE - 45'

# 51.1 GENERAL

Flexi-servicing of 45' shall permit the removal of the competing cars from a parc fermé to an adjacent service park, with common entry and exit time controls. Any variations must be approved by the FIA and published in the rally supplementary regulations. Technical checks lasting 10 minutes must be included in the parc fermé before the flexi-service taking place before an overnight regroup.

# 51.2 RUNNING OF FLEXI-SERVICE AND TIME SCHEDULES (P1 AND P2 DRIVERS)

- **51.2.1** Crews must check into service at their due time, park their car in their allocated bay and submit their time card to the rally official in attendance without carrying out any work on the car.
- **51.2.2** When the service commences the start time of actual service will be marked on the time card by the rally official. It is the competitor's responsibility to obtain this time from the rally official.
- **51.2.3** The competing car may be driven by an authorised representative of the competitor only once from the service park to the parc fermé, respecting all the formalities of time card presentation and related penalties.
- **51.2.4** Early check-in at the time control after flexi-service is permitted without penalty.
- **51.2.5** The operational window of flexi-servicing time starting from the arrival of the first car into the parc fermé is left to the discretion of the organiser but must be declared on the rally itinerary.
- **51.2.6** Each competitor will be responsible for the time indicated on its time card.

# 51.3 RUNNING OF FLEXI-SERVICE AND TIME SCHEDULES (P3 AND NON-PRIORITY DRIVERS)

- **51.3.1** For the operation of 45' flexi-servicing, crews will enter the parc fermé.
- **51.3.2** Crews may then either enter the service park or leave their car in the parc fermé.
- **51.3.3** The competing car may be driven by an authorised representative of the **competitor** only once from the parc fermé to the service park and vice versa, respecting all the formalities of time card presentation and related penalties,
- **51.3.4** Early check-in at the time control after flexi-service is permitted without penalty.
- **51.3.5** The operational window of flexi-servicing time starting from the arrival of the first car into the parc fermé is left to the discretion of the organiser but must be declared on the rally itinerary.

# 52. REMOTE SERVICE ZONES (RSZ)

# 52.1 GENERAL

Remote service zones may be created which must:

- Be defined by a time control at their entrance and exit.
- Not exceed 15 minutes duration for any one car.
- Allow for the changing of tyres supplied from a service vehicle and any service using the equipment as in Art. 52.3.
- Incorporate a 3-minute technical zone before the entrance time control.
- Incorporate a tyre marking zone after the exit time control.
- Admit only authorised team personnel, as in Art. 52.2, the rally officials and media with appropriate passes.
- To increase promotional value, organisers are encouraged to locate RSZs in town• or centres of population.

# 52.2 NUMBER OF TEAM PERSONNEL

**52.2.1** At a remote service zone, the following may work on their car(s):

- For one car, the crew plus up to 4 team personnel. These team personnel shall remain the same while the car is in the zone.
- For competitors of priority drivers or competitors running multiple entries, the crew plus up to 4 team personnel per car. These team personnel may be exchanged between cars within the zone.
- **52.2.2** In the case of P1 drivers, identification armbands must be visible.
- **52.2.3** The zones must be scheduled so that the same team personnel can attend these zones and the service park when using a provided recommended route. The replenishment of driver drink containers shall not be considered as work on a car.
- **52.2.4** No team personnel other than those permitted under Art. 52.2.1 / 52.2.3 / 52.3.3 may be in the zone.

#### 52.3 ELIGIBLE EQUIPMENT AND TOOLS

**52.3.1** Whilst in a remote service zone the following is permitted:

- The use of jacks, chassis stands, ramps, wheel nut spanners, torque wrench, hand tools and plain water
- The use of equipment or parts and tools carried on board the competing car
- The use of battery Experiment tools including any necessary lighting.
- The addition of plain water to the car systems for which a filling device may be used.
- The use of brake bleeding and car cleaning equipment.
- **52.3.2** Ground sheets must be used.
- **52.3.3** It is permitted to have a competition car linked by a cable to a computer that is positioned inside the remote service zone and operated by a person without an armband. This person may not touch the car or any parts to be fitted to the rally car.

The cable must be connected and disconnected by a person wearing an armband.

- **52.3.4** The installation of extra lights on or into the car is permitted at remote service zones. The extra lights may be transported to the RSZ in a service car.
- **52.3.5** Any equipment or parts from the car may be left in the RSZ and removed after the departure of the car.

#### 52.4 RSZ VEHICLE PASS

One vehicle pass per competing car will be issued by the organiser for transport of team personnel and eligible equipment and tools to the RSZ.

# 52.5 TYRE FITTING ZONE (TFZ)

At each tyre fitting zone:

- No work is allowed within the marked zone other than for the crew alone to change the wheels, and only using equipment carried on board the competing car.
- No team personnel may be present in the zone other than as allowed by Art. 60.8.
- It is compulsory for all cars to pass through the tyre fitting zone and to stop at the tyre marking zone even if wheels are not changed.
- A wheel / tyre marking and barcode reading zone at which each car must stop will be established at the exit of each tyre fitting zone.
- The transportation of the tyres to the TFZ will be specified in the supplementary regulations of each rally.

# 52.6 LIGHT FITTING ZONE (LFZ)

At each light fitting zone:

- No work is allowed within the marked zone other than for the crew and 2 team personnel to fit auxiliary lights, using hand-held tools and under the supervision of rally officials at all times.
- The 2 team personnel may enter the zone only after their respective car has entered the zone and must leave immediately after the auxiliary lights have been fitted.
- The extra lights may be transported to the zone in a service car.

# 53. SERVICING: ADDITIONAL REQUIREMENTS FOR SUPPORT CHAMPIONSHIPS

# 53.1 SPACE ALLOCATED

The minimum total space allocated to a competitor as in Art. 49.6 is specified in WRC Appendix VI.

# 53.2 NUMBER OF ELIGIBLE SERVICE VEHICLES

Only 1 service vehicle or unit per registered driver is authorised in the service space allocated to a competitor. Additional vehicles may be authorised, subject to agreement with the rally organiser.

# **RESULTS & ADMINISTRATIVE REQUIREMENTS AFTER THE RALLY**

# 54. RALLY RESULTS

#### 54.1 ESTABLISHING RESULTS

The results are established by adding together all the special stage times and all the time penalties incurred on road sections together with all other penalties expressed in time.

# 54.2 PUBLICATION OF RESULTS

During the rally, the classifications to be published will be as follows:

- **54.2.1** Unofficial Classifications: classifications distributed by the organiser during the rally.
- **54.2.2** Partial Unofficial Classifications: classifications published at the end of a section before an overnight regroup.
- **54.2.3** Provisional Final Classification: classification published by the organiser at the end of the rally, subject to final scrutineering.
- **54.2.4** Official Final Classification: classification approved by the Stewards.
- **54.2.5** In the event of the time of publication of the Provisional Final Classification being delayed, this new time must be advised by a Communication on the official notice board(s).

# 54.3 DEAD HEAT IN A CHAMPIONSHIP RALLY

In the event of a dead heat, the competitor who sets the best time on the first special stage which is not a super special stage will be proclaimed the winner. If this is not sufficient, the times of the second, third, fourth, etc. special stages shall be taken into consideration.

# 54.4 FAIR AND IMPARTIAL COVERAGE

The organiser of a rally shall ensure that any broadcast coverage is fair and impartial and that it does not misrepresent the results of the rally.

# 55. PROTESTS AND APPEALS

# 55.1 LODGING A PROTEST OR APPEAL

All protests and/or appeals must be lodged in accordance with 13 and 14 of the Code.

# 55.2 PROTEST FEES

The protest fee is €1,000.

#### 55.3 DEPOSIT

If a protest requires the dismantling and reassembly of a clearly defined part of the car, any additional deposit must be specified in the supplementary regulations of the rally.

#### 55.4 EXPENSES

**55.4.1** The expenses incurred in the work and in the transport of the car shall be borne by the claimant if the protest is unfounded, or by the competitor against whom the protest is lodged if it is upheld.

**55.4.2** If the protest is unfounded, and if the expenses incurred by the protest (scrutineering, transport, etc.) are higher than the amount of the deposit, the difference shall be borne by the claimant. Conversely, if the expenses are less, the difference shall be returned.

# 55.5 APPEALS

The International Appeal Deposit is €6,000.

# 56. RALLY PRIZE-GIVINGS

# 56.1 PODIUM CEREMONY

The competitive element of the rally will finish at the last time control. From there, the Championship podium ceremony (Appendix IV) must be followed.

# 56.2 PRIZE-GIVING

Prizes for all competitors will be awarded on the ramp, save for the first, second and third in the overall classification where an "Olympic-style" podium will be used. If an organiser wishes, there may be a social /

sponsor / civic gathering on the same evening. If crew attendance is expected, this must appear in the supplementary regulations.

# 57. ANNUAL FIA PRIZE-GIVING

#### 57.1 ATTENDANCE REQUIREMENTS

The attendance of the following at the annual FIA Prize-Giving Ceremony may be requested by the FIA:

- The driver and the co-driver winning the Drivers' Championship
- The driver and the co-driver finishing second in the Drivers' Championship
- The driver and the co-driver finishing third in the Drivers' Championship
- The driver and the co-driver winning the WRC 2
- A representative of the team winning the WRC 2
- The driver and the co-driver winning the WRC 3
- A representative of the team winning the WRC 3
- The driver and the co-driver winning the Junior WRC Championship
- A senior representative of the Manufacturer winning the Manufacturers' Championship

A penalty may be applied to those who do not attend having been requested by the FIA to do so.

# 57.2 ABSENCE

Save in a case of force majeure, absence will entail a fine imposed by the FIA.

# **FUEL - REFUELLING**

# 58. REFUELLING PROCEDURES

#### 58.1 LOCATION

**58.1.1** Except as detailed for the change of a fuel tank (Art. 50), competitors may refuel only in the designated refuel zones (RZ) or at commercial filling stations on the rally route (} on-] riority driver use only) unless otherwise detailed in the supplementary regulations.

The refuel zones may be located at:

- the exit of service parks
- the exit of remote service zones
- remote locations on the rally route.
- **58.1.2** Any refuel zone shall feature on the itinerary of the rally and in the road book. No more than 2 static RZs between two overnight regroups, one being at the Service Park, may be scheduled.
- **58.1.3** The entry/exit of refuel zones shall be marked by a blue can or pump symbol except commercial filling stations.
- **58.1.4** The presence of a fire appliance and appropriate safety measures is required to be arranged by the organiser at any refuel zone.
- **58.1.5** If there are no filling stations on the route of the rally, the organiser may arrange for the distribution of one supply of fuel, in conformity with Appendix J, to the non-priority drivers via a centralised system. Such refuel points must respect all the same safety conditions as for refuel zones.
- **58.1.6** A car may be pushed out of the RZ by the crew, officials and/or the two team members without incurring a penalty.

#### 58.2 PROCEDURE

- **58.2.1** Only actions inside a RZ directly involved in the refuelling of the competing vehicle are permitted.
- **58.2.2** In all RZs, a 5 kph speed limit will apply.
- **58.2.3** It is recommended that mechanics wear fire-resistant clothing.
- **58.2.4** The responsibility for refuelling is incumbent on the competitor alone.
- **58.2.5** Engines must be switched off throughout the refuelling operation.
- **58.2.6** It is recommended that the crew remain outside the car during refuelling; however, should they remain inside, their safety belts must be unfastened.
- **58.2.7** Solely for the purpose of assisting with the refuelling procedure of their car, two team members of each crew may access the RZ.

# 59. FUEL USE

# 59.1 TYPES OF FUEL

- **59.1.1** All priority drivers must use FIA fuel as provided by the FIA-appointed supplier.
- **59.1.2** Unless otherwise detailed in the rally supplementary regulations, non-priority drivers may use commercially available pump fuel. This fuel must be dispensed directly into the competing car from pumps at filling stations or from organiser distribution points which are marked in the road book.

# 59.2 ORDERING OF FIA FUEL

- **59.2.1** No later than 3 weeks prior to the day of the start of the rally, competitors must notify their fuel requirements to the sole supplier at the address to be given in the supplementary regulations of the rally.
- **59.2.2** Information about times and places of the distribution of FIA fuel throughout the programme of the rally will be given in Rally Guide 2.
- **59.2.3** Competitors are responsible for settling direct with the supplier, or supplier's agent, all matters relating to supply and payment.

# 59.3 TECHNICAL REQUIREMENTS

- **59.3.1** The FIA reserves the right, at all times and without having to state the reasons, to replace the FIA fuel with another fuel conforming to the Code (Appendix J).
- **59.3.2** All competitors are required to fit FIA\_specified refuel couplings, except Non-Priority drivers using a car which retains the standard tank.
- **59.3.3** The FIA cannot be held responsible for any consequences of **using** non-conforming fuel.
- **59.3.4** The FIA reserves the right to check the fuel of any competitor at any time.
- **59.3.5** Cars of priority drivers specifically must be fitted with FIA fuel sample couplings (see FIA Technical List  $N^{\circ}5$ ).
- **59.3.6** The appointed supplier will notify the Championship registered Manufacturers whenever a new batch is introduced. It is the registered Manufacturers' responsibility to check conformity of the fuel before it is used in competition.
- **59.3.7** Cars equipped solely with FIA\_specified refuel couplings and using fuel as per Art. 59.1.2 must transport the adaptor in the car and show it at pre-rally scrutineering.

# TYRES AND WHEELS

# 60. GENERAL

# 60.1 FOR ALL TYPES OF CARS AND ALL COMPETITORS

# 60.1.1 COMPLIANCE

All tyres must comply with this article, read in conjunction with Appendix V.

# 60.1.2 MOULDED TYRES

All cars must be fitted with moulded tyres. Hand cutting or modification of the specified tread pattern is not permitted. Only marked tyres may be used on special stages.

# 60.1.3 TREATMENT OF TYRES

Any chemical and/or mechanical treatment of tyres is prohibited.

Any device for heating the tyres once fitted on the rim is prohibited.

Whether fitted on rims or not, keeping tyres in an artificially heated environment below 35°C is allowed.

#### 60.1.4 BARCODE NUMBER

Each tyre must have a specific moulded barcode number supplied by an FIA-approved barcode supplier. These barcodes will be used to check that the same tyres remain fitted to a particular car between tyre changes and that competitors are not exceeding the maximum quantities allowed. The tyre barcode must always be visible from outside the car.

# 60.1.5 TYRE QUANTITIES

All drivers may use only the maximum quantity of tyres detailed in the rally supplementary regulations.

# 60.1.6 DEVICES FOR MAINTAINING FULL TYRE PERFORMANCE

The use of any device for maintaining the full performance of the tyre with an internal pressure equal to or

less than atmospheric pressure is forbidden. The interior of the tyre (the space between the rim and the internal part of the tyre) must be filled only with air.

# 60.1.7 RIMS

Any device designed to clamp the tyre to the rim is not permitted.

# 60.1.8 TYRE FITTING

The maximum pressure for fitting the tyre onto the rim is 8 bars at 20°C; this pressure must allow the tyre to stick to the outer walls of the rim.

# 60.1.9 TARMAC TYRE

At all times during the event, the tread depth of the tarmac tyres fitted on the car must not be less than 1.6 mm over at least three quarters of the tread pattern. The tyre manufacturer must provide visible control marks.

60.2 ALL COMPETITOR	S ENTERED WITH A WRC CAR
	Type of tyres to be used:  Types must be supplied by an FIA-nominated tyre company. Only tyres approved by the FIA for WRC cars may be used. Only the types of tyres specified in the rally supplementary regulations are allowed. Competitors must order or obtain their tyres from the tyre company no later than 4 weeks prior to a rally held in Europe and 10 weeks before the other rallies. For a given rally, all tyres used by these drivers must come from the same tyre supplier.  P1 drivers:  Manufacturers must nominate one tyre supplier for the 2014 season. At the time of application for entry, the Manufacturer must notify the name of the tyre supplier it has selected both to the FIA and to the tyre supplier concerned. This rule does not apply for WRC Teams and/or P1 drivers not entered by a Manufacturer. Prior to scrutineering at each rally, each tyre company will provide the FIA with a list of barcodes on the basis of which there will be a random procedure (lottery) for the selection of the tyres, overseen by the FIA. Following this selection procedure, the FIA will supply the Manufacturer or WRC Team with a list of barcodes of the tyres that may be used by each driver entered. A driver may only use a tyre that has been registered for his car.
	checking.  - At pre-rally scrutineering, the tyre manufacturer will be recorded by the FIA.
60.2.2 Tarmac tyre (dry and wet)	<ul> <li>Type of tyres that may be used:         <ul> <li>One specification of tyre being of the same construction and pattern, supplied in two compounds at each applicable rally.</li> <li>Tyres available: The quantity of 2<sup>nd</sup> choice compound tyres will not be more than 80% of the total quantity of tyres.</li> <li>For the Monte Carlo Rally only, a third compound will be permitted and specified in the supplementary regulations of the event.</li> </ul> </li> </ul>
	Homologation:  - Tarmac tyres must comply with Appendix V and be homologated by the FIA for WRC cars.
60.2.3 Tarmac tyre (snow / non-studded)	For the Monte Carlo Rally only, an 8"x18" snow type tyre will be permitted.
60.2.4 Tarmac tyre	For the Monte Carlo Rally only, an 8"x18" snow type studded tyre will be permitted.

(snow / studded)	If studded tyres are permitted in a rally, the regulations on studs and the method of checking them must be:  - Advised to the FIA-nominated tyre suppliers with the draft itinerary (See Art. 15.1)  - Stated in the supplementary regulations.
60.2.5 Gravel tyre	Type of tyres that may be used:  One specification of tyre being of the same construction and pattern, supplied in two compounds of which one compound shall be nominated by the FIA for use throughout each rally.  16 tyres of the other compound may be used instead of the nominated compound.
60.2.6 Snow tyre (gravel)	One specification of tyre in one compound suitable for mounting on a 7"x15" rim.  Stud details must be given in the rally supplementary regulations.  If studded tyres are permitted in a rally, the regulations on studs and the method of checking them must be:  - Advised to the FIA-nominated tyre suppliers with the draft itinerary (See Art. 15.1)  - Stated in the supplementary regulations.

# 60.3 ALL COMPETITORS ENTERED WITH AN S2000-RALLY CAR ALL COMPETITORS ENTERED WITH R5 AND R4 CARS ALL PRIORITY DRIVERS ENTERED WITH A GROUP N CAR

ALL PR	IORITY L	DRIVERS ENTERED WITH A GROUP N CAR
tyres		<ul> <li>Type of tyres to be used: <ul> <li>Tyres must be supplied by an FIA-nominated tyre company.</li> <li>Only tyres approved by the FIA for those cars may be used.</li> <li>Only the types of tyres specified in the rally supplementary regulations are allowed.</li> <li>Competitors must order or obtain their tyres from the tyre company no later than 4 weeks prior to a rally held in Europe and 10 weeks before the other rallies.</li> <li>If tyres are purchased before the rally, such tyres must be presented to the supplier before pre-rally scrutineering for barcode checking.</li> <li>At pre-rally scrutineering, the tyre manufacturer will be recorded by the FIA.</li> <li>For a given rally, all tyres used by these drivers must come from the same tyre supplier.</li> </ul> </li> </ul>
60.3.2 Tarmac (and wet)	tyre (dry	<ul> <li>Type of tyres that may be used:         <ul> <li>One specification of tyre being of the same construction and pattern, supplied in two compounds at each applicable event.</li> <li>Tyres available: The quantity of 2<sup>nd</sup> choice compound tyres will not be more than 80% of the total quantity of tyres.</li> <li>For the Monte Carlo Rally only, a third compound will be permitted and specified in the rally supplementary regulations.</li> </ul> </li> <li>Homologation:         <ul> <li>Tarmac tyres must comply with Appendix V and be homologated by the FIA for those cars.</li> </ul> </li> </ul>
60.3.3 Tarmac (snow studded)	tyre / non	For the Monte Carlo Rally only, an 8"x18" snow type tyre will be permitted.
60.3.4 Tarmac (snow / st	tyre tudded)	For the Monte Carlo Rally only, an 8"x18" snow type studded tyre will be permitted.  If studded tyres are permitted in a rally, the regulations on studs and the method of checking them must be:  - Advised to the FIA-nominated tyre suppliers with the draft itinerary (See Art. 15.1)  - Stated in the supplementary regulations.

45/92 Application

60.3.5 Gravel tyre	One specification of tyre being of the same construction and pattern, supplied in two compounds of which one compound shall be nominated by the FIA for use throughout each rally.     16 tyres of the other compound may be used instead of the nominated compound.	
60.3.6 Snow tyre (gravel)	One specification of tyre in one compound suitable for mounting on a 7"x15" rim. Stud details must be given in the rally supplementary regulations.	
	If studded tyres are permitted in a rally, the regulations on studs and the method of checking them must be:  - Advised to the FIA-nominated tyre suppliers with the draft itinerary (See Art. 15.1)  - Stated in the supplementary regulations.	

60.4		DRIVERS ENTERED WITH A 4X4 GROUP N CAR DRIVERS ENTERED WITH A 2WD CAR
60.4.1		Type of tyres to be used:  - Make of tyres: free
60.4.2	Tarmac tyre (dry and wet)	, , , , , , , , , , , , , , , , , , ,
60.4.3	Tarmac tyre (snow)	
60.4.4	Gravel tyre	
60.4.5	Snow tyre (gravel)	If studded tyres are permitted in a rally, the regulations on studs and the method of checking them must be stated in the supplementary regulations.

60.5	PRIORITY DRIV	/ERS ENTERED WITH A 2WD CAR			
60.5.1	For all types of	Type of tyres to be used:			
	tyres	- At pre-rally scrutineering, the tyre manufacturer will be recorded by the			
		FIA.			
		- For a given rally, all tyres used by these drivers must come from the			
		same tyre supplier.			
60.5.2	Tarmac tyre (dry	Homologation:			
	and wet)	Tarmac tyres must comply with Appendix V and be homologated by the FIA (see list			
		published on FIA Website).			
60.5.3	Tarmac tyre	If studded tyres are permitted in a rally, the regulations on studs and the method of			
	(snow)	checking them must be stated in the supplementary regulations.			
60.5.4	Gravel tyre				
60.5.5	Snow tyre (gravel)	If studded tyres are permitted in a rally, the regulations on studs and the method of			
		checking them must be stated in the supplementary regulations.			

60.6	DRIVERS ENTERED WITH R-GT CARS		
60.6.1	For all types of	Type of tyres to be used:	
	tyres	- Make of tyres: free	
60.6.2	Tarmac tyre (dry	Homologation:	
	and wet)	TBC	
60.6.3	Tarmac tyre	If studded tyres are permitted in a rally, the regulations on studs and the method of	
	(snow)	checking them must be stated in the supplementary regulations.	
60.6.4	Gravel tyre		
60.6.5	Snow tyre (gravel)	If studded tyres are permitted in a rally, the regulations on studs and the method of	
		checking them must be stated in the supplementary regulations.	

# 60.7 CONTROL

At any time during the rally, controls may be carried out to check the conformity of the tyres. Any tyre which is not in conformity will be marked with a special stamp and must not be used.

# 60.8 TYRE MARKING ZONES

A wheel/tyre marking and barcode reading zone shall be established at the exit of the service parks or RSZs and at the start of the shakedown. For the sole purpose of assisting the tyre marking/barcode reading procedure, one team member for each crew may access this zone.

# 60.9 ROAD SECTIONS

Non-registered pattern tyres may be used on road sections.

# **60.10 TYRE PRESSURE ADJUSTMENT**

The adjustment of tyre pressure is permitted:

- When the start of a stage is delayed by more than 10 minutes for any competitor.
- In regroups when not followed by a road section before a special stage, super special stage or "Power Stage".

# 60.11 SPARE WHEELS

Cars may carry a maximum of two spare wheels.

Any complete wheel fitted on the car or installed inside the car during servicing must reach the next service park or the next area where a tyre change is authorised. No complete wheel may be loaded on or taken off the car elsewhere than in the service parks or the areas where a tyre change is authorised.

# 60.12 TYRE SUPPLIER AT SPECIAL STAGE STOP POINT

The presence of representatives of the FIAEdesignated tyre supplier is authorised at the stop point of the special stages. At that point, visual and temperature checks may be carried out and the data relating to the company's products collected.

# 61. TYRE SUPPLY

# 61.1 NOMINATED TYRE COMPANIES

**61.1.1** The FIA will annually publish a list of nominated tyre companies. For 2011, the names and addresses of these tyre companies are:

Michelin Competition, 36, Rue du Clos-Four 63040 Clermont Ferrand, France www.michelin.com	DMack Tyres, 42 Millbrook Road, Kingstown Ind. Estate, Carlisle, England CA3 0EU www.dmacktyres.com
Contact: Mr.Jacques Morelli Tel: +33(0)608011350 E-Mail: jacques.morelli@fr.michelin.com	Contact: Mr Dick Cormack Tel: +44(0)1228 672100 E-Mail: dick.cormack@dmacktyres.com
Pirelli Pneumatici S.p.A. Viale Sarca, 222 I- 20126 Milano Italy www.pirelli.com	Hankook Motorsport Mr Tyre Motorsport Ltd Unit B 33 Pitsford Street Hockley B18 6LJ Birmingham United Kingdom www.hankookmotorsport.com
Mr Matteo Braga Tel: +39 335 1854171 E-mail: matteo.braga@pirellif1.com	Mr Paul Nicholls Tel: +44 121 551 4589 E-mail: paul@hankookmotorsport.com

**61.1.2** Each tyre company is authorised to register with the FIA one replacement tarmac and one replacement gravel tyre specification once each season. These specifications shall replace one of the original specifications which thus may not be used concurrently or thereafter.

**61.1.3** Testing of a replacement tyre specification shall be limited to a maximum of 2 consecutive days and be included within the test duration limitations as in Art. 66.3.

# 62. TYRE QUANTITIES

# 62.1 TYRE QUANTITIES FOR 2014

The quantities of new tyres for use at each Championship event shall be detailed in the rally supplementary regulations and be based on the following:

- A maximum of 7 tyre changes is permitted on any one rally
- The maximum quantity of tyres allowed on each rally will be calculated as follows: "X" number of changes multiplied by 4 tyres. 4 extra tyres will be added for competitors who undertake the shakedown.
- All tyre quantities will be detailed in the supplementary regulations of each rally.

# **MECHANICAL COMPONENTS**

# 63. MECHANICAL COMPONENTS

#### 63.1 ENGINE REPLACEMENT - ALL COMPETITORS

- **63.1.1** In the case of engine failure between scrutineering and TC0 it is permitted to replace the engine but a 5-minute penalty will be applied.
- **63.1.2** Other than above, the same engine block must be used from passing scrutineering until the finish of the rally.

# 63.2 TURBOCHARGERS - NON-MANUFACTURER ENTRIES

- **63.2.1** The turbocharger and compressor shall hereinafter be referred to as 'compressor'.
- **63.2.2** The regulations in force concerning the air restrictor and marking remain applicable (Articles 254-6.1 and 255-5.1.8.3 of Appendix J).
- **63.2.3** The compressor fitted to the car and one spare compressor will be checked and sealed at pre-rally scrutineering.
- **63.2.4** The compressors will be marked with the car's number for use exclusively on that car.
- **63.2.5** All used compressors must remain sealed from pre-rally scrutineering until the end of the rally in order that scrutineers may check their conformity.
- **63.2.6** The above rules are also compulsory for all cars whose compressors are not equipped with an air restrictor. In this case, the compressors will be marked only for the purpose of counting them.

# 63.3 TRANSMISSIONS - NON-MANUFACTURER ENTRIES

- **63.3.1** For each car of the FIA priority drivers, one spare gearbox and one set of spare differentials (front and/or centre and/or rear) may be used in each rally.
- **63.3.2** These spare components and those fitted to the car will be marked/sealed at initial scrutineering. The application of this rule to other cars entered is left to the discretion of the organisers in agreement with the FIA.
- **63.3.3** The marking/sealing will permit the competitor to replace the clutch and associated accessories.
- **63.3.4** All the components will be identified by the car's competition number (e.g. Car No.1 Gearbox 1, spare gearbox 1R).
- **63.3.5** All marking/sealing will be carried out in accordance with the details published by the FIA for the different models of car.
- **63.3.6** The gearboxes and differentials may be changed in any service park, provided that the scrutineers have been informed beforehand of the intention to do so.
- **63.3.7** On condition that the seals and markings of a dismounted gearbox/differential(s) remain intact, the parts may be re-used on the same car.
- **63.3.8** The marking/sealing must remain intact from pre-rally scrutineering until the end of the rally. The scrutineers may check the marking/seals at any time and at the end of the rally may disassemble the parts to check their conformity.

# 63.4 ADDITIONAL REQUIREMENTS

Articles 63.2 and 63.3 also apply to cars entered by Manufacturers and WRC Teams ineligible to score manufacturers' points.

# 64. MECHANICAL COMPONENTS – MANUFACTURERS' AND WRC TEAMS' CARS NOMINATED FOR SCORING MANUFACTURERS' POINTS

# 64.1 LIMITATION OF THE NUMBER OF ENGINES

- **64.1.1** Each Manufacturer or WRC Team must use no more than 3 engines per seasonally allocated car number for the season (see also Art. 64.2.3).
- **64.1.2** Each engine will be assigned to a seasonally allocated car number.
- **64.1.3** A Manufacturer or a WRC Team may apply to the FIA for a waiver to use 1 additional engine per team during the year, giving full justification for the request. Once sealed, this engine will be assigned to a seasonally allocated car number.
- **64.1.4** In the case of engine failure between scrutineering and TC0 it is permitted to replace the engine but a 5-minute penalty will be applied. In this case, the original engine may not be used any further during the season.
- **64.1.5** At any one time, no more than 2 engines may be sealed per seasonally allocated car number.

# 64.2 SEALING OF THE ENGINE

- **64.2.1** The engine of each car entered by a Manufacturer or a WRC Team for the purpose of scoring points will be sealed at scrutineering at its first rally and should remain sealed until the end of the last rally of the season (except with approval from the FIA Technical delegate).
- **64.2.2** If a Manufacturer or a WRC Team has used the engines given in Art 64.1.1 and the seals are found to be destroyed without the written approval of the FIA Technical delegate, a 5-minute penalty will be imposed by the Stewards at the next rally.
- **64.2.3** However, these seals may be destroyed without penalty in the following cases:
- When a car does not finish a rally, an extra engine per seasonally allocated car number may be allowed without incurring a penalty. No more than 2 extra engines per seasonally allocated car number and per season may be sealed without incurring any penalty.

When an extra engine is used, the engine which was fitted on a retired car (seasonally allocated car number) may not be used any further during the season (see Art. 64.1.4).

- If a WRC Team uses an engine previously used by a Manufacturer which is still sealed.

# 64.3 CHASSIS REPLACEMENT

The same chassis must be used from passing scrutineering until the finish of the rally.

# 64.4 RESTRICTIONS ON CHASSIS

- **64.4.1** For cars entered by Manufacturers and WRC Teams for the purpose of scoring points in the Manufacturers' Championship, the use of chassis for competing in registered rallies without incurring a penalty will be limited as follows:
- 6 chassis for each Manufacturer.
- 6 chassis for each WRC Team which has nominated 10-13 rallies.
- 3 chassis for each WRC Team which enters only one car and has nominated 10-13 rallies.
- 4 chassis for each WRC Team which has nominated 7, 8 or 9 rallies.
- 2 chassis for a WRC Team which enters only one car and has nominated 7, 8 or 9 rallies.
- **64.4.2** Should the maximum number of chassis be exceeded, a time penalty of 5 minutes will be imposed when each additional chassis is first used.

#### 64.5 LIMITATION OF TRANSMISSION & SPARE PARTS

- **64.5.1** For a Manufacturer or a WRC Team, a list of linked rallies intended to be run with the same transmission and spare parts must be notified to the FIA prior to the first rally in which they will take part as:
- 2 links of 2 rallies per car,1 link of 3 rallies and 1 link of 4 rallies per seasonally allocated car number for a Manufacturer or a WRC Team which has nominated all Championship rallies.
- 4 links of 2 rallies per seasonally allocated car number for a WRC Team which has nominated 10-12 rallies.
- 3 links of 2 rallies per seasonally allocated car number for a WRC Team which has nominated 7, 8 or 9 rallies.

If a car does not finish a rally of a link, new transmission and spare parts may be sealed at scrutineering of the next rally of the link.

**64.5.2** For rallies which are not linked, Arts. 64.7.2 & 63.3 will apply.

# 64.6 TRANSMISSIONS

For Manufacturers and WRC Teams, 2 gearbox and differential assemblies per car will be sealed on the first rally of each link. Only these units must be used on the linked rallies. If 2 gearbox and differential assemblies have been used on the first rally of a link (and/or second rally of a link in case of a link of 3

rallies and/or third rally of a link in case of a link of 4 rallies), only once per season, 2 different gearbox and differential assemblies may be sealed without incurring a penalty (Manufacturers and/or WRC Teams must inform the FIA before pre-rally scrutineering of the second or third rally of the link).

# 64.7 SPARE PARTS

- **64.7.1** For cars entered by a Manufacturer or a WRC Team registered in the Championship, the following parts will be sealed before the first rally of each link:
- 1 front subframe and 1 rear subframe fitted and allocated to each car.
- 2 spare front subframes and 2 spare rear subframes for a 2-car team.
- 1 spare front subframe and 1 spare rear subframe for a 1-car team.
- 1 steering rack fitted and allocated to each car.
- 2 spare steering racks for a 2-car team.
- 1 spare steering rack for a 1-car team.

**64.7.2** For P1 drivers, the following will also be sealed:

- 1 turbocharger fitted on the first driver's car.
- 1 turbocharger fitted on the second driver's car.
- 2 spare turbochargers (which may be used indiscriminately for the first or second driver).
- 1 spare turbocharger for a 1-car team.
- **64.7.3** On the second, third or fourth rally of the link, the following sealed and marked parts will be added to the parts already sealed on the first rally:
- 2 additional front subframes and 2 additional rear subframes for a 2-car team.
- 1 additional front and 1 additional rear subframe for a 1-car team.
- 2 additional steering racks for a 2-car team.
- 1 additional steering rack for a 1-car team.
- 2 additional turbochargers (which may be used indiscriminately for the first or second driver).
- 1 additional turbocharger for a 1-car team.
- **64.7.4** Before the second or third rally of the link, each team must remove as many parts as necessary, in order to have the same number of sealed parts as on the first rally.
- **64.7.5** For Manufacturer and WRC Team drivers who are not eligible to score Manufacturer's points, the following will be sealed:
- 1 turbocharger fitted to the car
- 1 replacement turbocharger.

# 64.8 SHOCK ABSORBER AND SYSTEM OF CONNECTION TO THE HUB CARRIER (MANUFACTURERS ONLY)

For cars entered by a Manufacturer registered in the Championship, only 5 sets of shock absorbers and 5 sets of systems of connection to the hub carrier are authorised per rally for a 2-car team (1 set = 2 front + 2 rear).

The shock absorber itself will be sealed so that it is not possible to open it.

The strut may be disconnected from the shock absorber and the bearings may be changed.

# 65. ADDITIONAL CAR REQUIREMENTS

# 65.1 ON-BOARD CAMERAS

- **65.1.1** If required by the Promoter, a competitor must carry an on-board camera or other recording device. This will be fitted by the supplier of the recording device and must be approved by the scrutineers.
- **65.1.2** The competitor of any car which carries an on-board camera must have the prior agreement of the Promoter. Authorised cameras will be identified by an adhesive decal and must be mounted in the car at the time of scrutineering.
- **65.1.3** Competitors wishing to use a camera must supply the following information to the Promoter (rally@thesportsman.de) at least one week before the start of reconnaissance: competitor's name, car number, competitor's address and use of footage.

#### 65.1.4 Maintenance

With the prior consent of the competitor, the Clerk of the Course may authorise the official TV company to enter the overnight Parc Fermé to maintain the on-board cameras on condition that they are accompanied by a rally scrutineer.

65.1.5 The mountings of the cameras and recorders must be able to withstand a deceleration of 25 g.

# 65.2 TRACKING SYSTEM

All cars must be fitted with an FIA-recognised safety tracking system which has been previously tested satisfactorily in the cars of the registered manufacturers. The installation will be checked at scrutineering.

Instructions regarding collection, return and fitment will be issued by each organiser. Any interference with the system(s) during the rally will result in the competitor being reported to the Stewards.

# 65.3 ACCIDENT DATA RECORDERS

Cars driven by P1 drivers must be equipped with:

- two accident data recorders (IWI type) which must be installed under the seat of each occupant, or
- one accident data recorder (EM Motorsport / MicroADR) which must be installed near to the central tunnel and nearby the driver or co-driver.

It is the responsibility of each concerned competitor to obtain and install these recorders and to check that they are functioning correctly throughout the rally.

#### 65.4 NOISE LEVEL IN THE SPECIAL STAGES

For safety reasons, on special stages only, the possibility of bypassing the exhaust silencer is recommended, provided that the exit of the exhaust gases is in conformity with Appendix J and, for cars fitted with a catalytic converter, that the gases themselves pass through this catalytic converter. At any time on the road sections, the noise level must be in conformity with Appendix J.

# **TESTING**

# 66. TESTING

#### 66.1 PERMITTED TESTING SITES

For Manufacturers or WRC Teams registered in the Championship, testing (as defined in Art. 2.20) is permitted:

- **66.1.1** On a permanent testing site proposed by the Manufacturer or WRC Team before its first rally of the year and notified to the FIA. The permanent testing site must be located in the country where the Manufacturer or WRC Team rally cars are registered.
- **66.1.2** During a calendar year, a P1 driver may use only one permanent testing site.
- 66.1.3 In Finland, France, Germany, Italy, Poland, Portugal, Spain, Sweden and UK.

# 66.2 BANNED TESTING

For Manufacturers or WRC Teams registered in the Championship, testing (as defined in Art. 2.20) is banned:

- **66.2.1** In all other countries.
- **66.2.2** In the country of any World Rally Championship round from the start of reconnaissance until the end of the rally.
- **66.2.3** On any road which is or might be used as a special stage of any current Championship rally.
- **66.2.4** By permanently nominated P1 drivers other than for the team to which they are contracted.
- **66.2.5** Teams organising press, media or PR functions who consider they may be contravening this regulation must first advise the FIA and the FIA Media delegate.

# 66.3 DURATION

- **66.3.1** In order to comply with the limitations on testing, Manufacturers or WRC Teams are required to complete the appropriate forms available from the FIA Technical delegate at least 5 days before the first day of testing.
- **66.3.2** In the case of a Manufacturer, a maximum of 42 days in any calendar year. This clause does not apply to testing as stated in Art. 66.1.1.
- 66.3.3 In the case of WRC Teams, a maximum of 15 days in any calendar year for a 2-car team and a maximum of 10 days for a single car team. This clause does not apply to testing as stated in Art. 66.1.1.
- **66.3.4** One test day will be counted for each World Rally Car present at a testing site.

#### 66.4 TEST RESTRICTIONS FOR P3 DRIVERS

P3 drivers are prohibited from testing in a country of a Championship round during the three weeks preceding the rally except when a request is made by a P3 competitor to the rally organiser concerned. This request must include:

- Exact location (incl. GPS point)
- Start and end date,
- Driver(s) name(s),
- Car(s) chassis number(s).

Any test session is limited to a maximum of 2 days.

The approval must be issued in writing by the rally organiser to the competitor with a copy to the FIA.

# 2014 FIA World Rally Championship Regulations APPENDICES

# INDEX

The title and logo of the event, the official WRC logo and the official FIA logo must appear on the top of any official documents. The event logo should be positioned to the left side and the WRC logo followed by FIA logo to right side.

<b>APPENDIX I:</b>	CONTROL SIGNS	53
	: STANDARD DOCUMENTS	
II - 1	Supplementary Regulations	
II – 2	Bulletins	58
II – 3	Rally Guides 1 & 2	
II – 4	Itinerary	
II – 5	Road Book	
II – 6	Time cards	
II – 7	Standard Entry Forms	
II – 8	Entry Lists	74
II – 9	Start lists & results at the rally	
II <b>–</b> 10	Media Safety Book	77
- Safety plar - Maps - Programme	es on handbooks cuments	
APPENDIX III	I : SAFETY	78
	V: PODIUM CEREMONY	
APPENDIX V	': TYRES	88

APPENDIX VI: ENTRY FEES, PACKAGE AND PERMANENT PASSES ......90

APPENDIX VII: START LIGHT SEQUENCE ......91

APPENDIX VIII: JUNIOR WRC CHAMPIONSHIP ......TBA

APPENDIX IX : WRC RIGHTS ......92

# **APPENDIX I**

# **RALLY CONTROL SIGNS**

Control type	CONTROL ZONE (Diameter of signs : about 70 cm)				
Direction of travel				$\Rightarrow$	
	YELLOW SIGNS Control Area Entry		RED S Compuls		BEIGE SIGN End of Control Area
PASSAGE CONTROL	€25 m	n min→	PC	<b>←</b> 25 m→	
TIME CONTROL	€25 m	min.→	TC	<b>←</b> 25 m→	$\varnothing$
TC AT SERVICE PARK ENTRANCE	(S)	<del>′.</del> 5 m <b>-&gt;</b>	TC	<b>←</b> 5 m→	<b>Ø</b>
TC AT SERVICE PARK EXIT	$\bigcirc$	<b>←</b> 5 m→	TC Usual	ly leads to RZ and/or TZ ←5 m→	
TIME CONTROL AND SS START	<b>←</b> 25m	ı min.→	TC ←50-200m→	SS START ←25 m→	<b>Ø</b>
END OF SS	<b>←10</b>	00 m <b>→</b>	←100-300 m→	<b>STOP</b> ←25 m→	
	ADVANCE INDICATION	EIA CT	FLYING FINISH LINE ANDARD RALLY SIGI	STOP CONTROL	
	(Dian		signs: about 70 cm)		
	WHITE SYMBOL ON YELLOW BACKGROUND *		WHITE or BLUE SYI BLUE or WHITE BA		
TYRE MARKING/ CHECKING			One sign for all tyre of	pperations	$\oslash$
REFUEL ZONE			One sign for all refue	I operations	
RADIO POINT	WARNING SIGN	00 m <b>→</b>	RADIO POINT (See		
MEDICAL VEHICLE POINT	WARNING SIGN ←1	00 m→	MEDICAL VEHICLE	POINT	

Distances shall be respected as near as practically possible.

\* Previous colours/design of these signs may be used until replacements are required.

# **APPENDIX II**

# STANDARD DOCUMENTS

For calculating dates of issue of documents, the start of the rally shall be as in WRC Art. 2.18 (i.e. day of administrative checks or start of reconnaissance).

# 1. SUPPLEMENTARY REGULATIONS

Each rally must produce supplementary regulations (Article 20 of the Code).

An electronic version of the supplementary regulations must reach the FIA at least 3 months before the start of the rally.

Within three weeks following receipt of the draft, the FIA will inform the organiser of any modifications to be made, and will issue a visa authorising their publication.

The supplementary regulations must be both printed in A5 format and appear on the official rally website at least 2 months before the start of the rally.

Printed versions must be distributed at least to all competitors and rally officials within 2 weeks of website publication.

Two copies of the final supplementary regulations must be sent to the FIA upon publication.

# CONTENT

# **INDEX**

# 1. Introduction

1.1 Text similar to:

'This rally will be run in compliance with the FIA International Sporting Code and its appendices, the 2014 FIA World Rally Championship Sporting Regulations, the National Sporting Regulations which comply with the FIA regulations and these Supplementary Regulations.

Modifications, amendments and/or changes to these Supplementary Regulations will be announced only by numbered and dated Bulletins (issued by the organiser or the Stewards)

Additional information will be published in Rally Guide 2, issued on.... [Date of publication] The 2014 FIA World Rally Championship Sporting Regulations can be found at... [FIA website]'

- 1.2 Road surface
- 1.3 Overall SS distance and total distance of the itinerary
- 1.4 Junior WRC start and end dates, including overall SS distance and total distance of the itinerary (where applicable)

# 2. Organisation

- 2.1 FIA titles for which the rally counts
- 2.2 Visa numbers FIA and ASN
- 2.3 Organiser's name, address and contact details (permanent office)
- 2.4 Organisation committee
- 2.5 Stewards
- 2.6 FIA Delegates
- 2.7 Senior officials
- 2.8 HQ location and contact details (tel. & fax)
- 2.9 Official Notice Board location(s)

# 3. Programme, in chronological order (dates and times), giving location as necessary

- Issuing of the road book, map and Rally Guide 2 (now e-version only)
- Closing date for order of extra services in service park
- Closing date for shakedown registration (if required)
- Rally HQ opening/closing
- Collection of material and documents
- Administrative checks
- Collection of tracker systems for reconnaissance
- Start of reconnaissance
- Opening of media centre and media accreditation
- Collection of FIA rally safety tracker systems from SIT Sports truck
- Scrutineering sealing & marking of components
- Team managers' briefing (Manufacturers and WRC Teams)
- Helicopter pilots' briefing
- Shakedown and time-schedule
- FIA Pre-rally Press Conference
- Publication of start list for Ceremonial start (if any) and first Sections
- Finish of rally for Junior WRC (where applicable)
- Ceremonial start (if any)
- Rally start, place and time (including Junior WRC specifications, if different and where applicable)
- Publication of start lists for subsequent Sections following overnight regroups
- Podium Ceremony/Prize-giving
- FIA Post-rally Press Conference
- Final scrutineering for Junior WRC (if applicable)
- Final scrutineering
- Time of Publication of Provisional Final Classification for Junior WRC (if applicable)
- Time of Publication of Provisional Final Classification

#### 4. Entries

- 4.1 Closing date for entries
- 4.2 Entry procedure
- 4.3 Number of competitors accepted and classes
- 4.4 Entry fees / entry packages for Private Competitors
- 4.5 Payment details
- 4.6 Refunds

# 5. Insurance

# 6. Advertising and Identification

# 7. Tyres

7.1 Tyres specified for use during the rally

The following text is recommended to cover the use of tyres:

In addition to complying with Articles 60, 61 and 62 of the 2014 WRC Sporting Regulations, the following quantities are confirmed for use.

# Tyres:

FIA Nominated Tyre Manufacturer	Tyre	Compound
"Tyre Manufacturer's name"	"Tyre name with size"	"H or S or H & S"
Emergency tyre (when applicable)	"Tyre name with size"	"H or S"
"Tyre Manufacturer's name"	"Tyre name with size"	"H or S or H & S"
Emergency tyre (when applicable)	"Tyre name with size"	"H or S"
"Tyre Manufacturer's name"	"Tyre name with size"	"H or S or H & S"
Emergency tyre (when applicable)	"Tyre name with size"	"H or S"
"Tyre Manufacturer's name"	"Tyre name with size"	"H or S or H & S"
Emergency tyre (when applicable)	"Tyre name with size"	"H or S"

Driver Priority	Total for the entire rally	Taken from: Soft / Hard(*)	Extra if shakedown undertaken
P1 & P2	XX	Hard = XX Soft = XX	XX
P3 drivers of 4WD cars Non priority drivers of 4WD cars with WRC / S2000-Rally / R5 / R4	XX	Hard = XX Soft = XX	xx
All other 4WD	XX	Free	XX
P3 drivers of 2WD cars & non_priority drivers of 2WD cars	XX	Free	xx

(\*) For gravel rallies, only one compound will be available.

Tyre for the Junior WRC (where applicable):

Tyre Manufacturer	Tyre	Compound	
"Tyre Manufacturer's name"	"Tyre name with size"	"H or S or H & S"	
Driver Priority	Total for the entire rally	Taken from: Soft /	Extra if shakedown
	,	Hard	undertaken

- 7.2 Tyres for use on reconnaissance (if different from Art. 25.2)
- 7.3 National laws or special requirements (if any)

# 8. Fuel

- 8.1 Ordering procedure and price per litre
- 8.2 Closing date for ordering FIA fuel
- 8.3 Dispensing method for non-priority drivers (tank connections required)

# 9. Reconnaissance

- 9.1 Procedure for registration
- 9.2 Specific and/or national restrictions speed limit on the special stages

# 10. Administrative Checks

- 10.1 Documents to be presented:
  - Competitor's licence
  - Driver's and Co-driver's competition licences
  - Driver's and Co-driver's valid driving licence
  - Driver's and Co-driver's passports or identification
  - ASN authorisation, for all foreign competitors
  - Completion of all details on the entry form
  - Car insurance cover certificate
  - Car insurance registration papers
- 10.2 Timetable

# 11. Scrutineering, Sealing and Marking

- 11.1 Scrutineering venue and timetable
- 11.2 Mud flaps (Appendix J Article 252.7.7)
- 11.3 Windows/Nets (Appendix J Article 253.11)
- 11.4 Driver's safety equipment
- 11.5 Noise level

- 11.6 Special national requirements
- 11.7 Installation of Safety Tracking System

# 12. Other procedures

- 12.1 Ceremonial start procedure and order
- 12.2 Finish procedure (if different from WRC Appendix IV) including Junior WRC (where applicable)
- 12.3 Permitted early check-in
- 12.4 Super special stage procedure and running order (if applicable)
- 12.5 Any special procedures / activities including the organisers' promotional activities
- 12.6 Official time used during the rally
- 12.7 Re-start after retirement Rally 2 (if applicable), including Junior WRC (where applicable)

#### 13. Identification of Officials

# 14. Prizes

# 15. Final Checks and Protests

- 15.1 Final checks who is required to attend from teams and location
- 15.2 Protest fees
- 15.3 Appeal fees

# Appendix 1 Itinerary

# Appendix 2 Reconnaissance schedule

- **Appendix 3** Names and photographs of CRO's and their itinerary
- **Appendix 4** Decals and positioning of supplementary advertising
- **Appendix 5** Extracts from FIA Appendix L relating to overalls, helmets and any other safety requirements.

# Appendices 6, 7, etc.

Items are at the organisers' discretion.

# 2. BULLETINS

Bulletins are defined in Article 2.1 of these regulations. They may be issued either:

Up to the commencement of scrutineering with the approval of the FIA. Exceptionally, the organiser may modify the rally itinerary or the reconnaissance programme in relation to that approved at the time the Visa was issued, in which case the FIA must be informed.

# Or

By the stewards throughout the competition. However, bulletins detailing modifications to the rally itinerary or to the time of posting the Provisional Final Classification may be issued by the clerk of the course.

Bulletins must be numbered and dated.

They shall be printed on yellow paper and posted on the official notice board(s) and on the rally website.

The competitors (or crew members) must confirm receipt of any bulletin by signature, unless this is materially impossible during the running of the rally.

It is strongly recommended to notify competitors electronically of the publication of any bulletin issued before or during the rally.

# 3. RALLY GUIDES 1 & 2

# Rally Guide 1

Published on the official website of each rally at least 4 months before the start of the rally. The concept is to provide potential competitors with sufficient information to enter the rally and make travel bookings and hotel reservations.

Notification (by e-mail) of the publication of RG1 should be sent to:

- WRC Manufacturers and Manufacturer Teams
- Competitors from previous years (optional)
- FIA
- WRC Promoter
- FIA delegates
- Support series representatives (if applicable)
- Tyre manufacturers
- Fuel supplier
- FIA Timing & Tracking supplier
- Others on request

# Rally Guide 2

The concept is to have all rally paperwork in one electronic or printed document whether for media, officials or competitors. Any new and/or supplementary information from Rally Guide 1 should be clearly identified.

Published as an electronic document and distributed immediately after the close of entries (4 weeks before the start of the rally) to the list as for RG1 plus:

- All competitors
- All permanent FIA-accredited media

\* Full detail in Appendix II-1

CONT	ENT	RG 1	SR *	RG 2
Art.	Headings and Subheadings	(4 months before	(2 months before	(1 month before
		rally)	rally)	rally)
1	Introduction / welcome			
	Introduction from top officials, chairman, etc	X	-	X
	"This document has no regulatory power – for information only"	X	-	Х
2	Contact details			
	a) Permanent organisation contact details	X	X	-
	Postal and visitors' addresses, phone and fax	X	X	-
	E-mail and internet addresses	X	X	-
	Key contacts	X	X	-
	b) Rally HQ contact details	-	X	-
	Address, phone and fax	-	X	-
	Rally office opening hours	-	X	-
	c) Media contact details	X	-	-
3	Programme and critical deadlines			
	a) Schedule before the rally week SR & RG2 must quote identical	X	X	Х
	times.	X	X	Х
	b) Schedule during the rally week SR & RG2 must quote identical			
	times.			
4	Entry details			
	Titles for which the rally counts	X	X	-
	List of entry fees	X	X	-
	Entry packages for non-FIA registered teams	-	X	Χ
5	Service park(s) and Remote Service Zones if applicable			
	Information about the service park(s), etc. (only brief, location etc. in	X	-	Х
	RG1)	X	-	Х
	Facilities at service park		-	Х
	Service park content – see list at the end of this Appendix			Χ
	Environmental requirements			
6	Two-way radio			
	Application procedure	X	-	-
	Contact details to person / authority in charge	X	-	Х
7	Fuel / Tyres			
	Information on requirements /availability	_	X	-

Γ	8	Import of vehicles and spare parts			
		National laws / customs clearance / agents	X	-	_

Art.	Headings and Subheadings	RG 1	SR *	RG 2
9	Helicopters			
	Registration procedure / information on hire companies	Χ	-	Х
10	Hospitality arrangements	<u> </u>		
	Contact details for person / company in charge of hospitality	Χ	-	X
	arrangements			
11	Hotel / accommodation reservation			
	List of hotels or reservation services	Χ	-	X
	Contact details for reservations	Χ	-	X
12	Reconnaissance			
	GPS tracking collection & return point	-	Х	-
13	Scrutineering, sealing and marking			
	Date, place and time-windows (individual times in bulletin)	-	X	-
	Preparations to be made before the car is brought to scrutineering	-	X	-
	Collection / return points for FIA safety tracking system	-	X	-
	Final scrutineering	-	X	-
14	Shakedown			
	General info & times (location, stage length, distance to service park, etc.	-	X	X
	in RG2)			
	General info & times (location, stage length, distance to service park,			X
	etc.)			
15	Start procedure			
	Programme and instructions	-	Х	-
16	Finish Procedure (incl. WRC Academy where applicable)			
	Programme and instructions	-	Х	-
17	PR activities			
	Rally shows etc.	-	-	Х
18	Media			
	Contact before the rally	X	-	X
	Accreditation procedure / criteria and deadline	Χ	-	X
	Accreditation desk – location and opening hours	-	X	X
	Media room – location and opening hours	-	X	X
	FIA Press Conferences – time and location	-	Х	X
	Teams' media contacts	-	-	X
	Expected media coverage (TV & radio, times, channels and frequencies)	-	-	Х
19	Medical and Safety Service			
	Emergency number	-	-	X
	Telephone numbers for:	-	-	X
	- Hospitals in the area	-	-	X
	- Police	-	-	X
	- Towing service	-	-	X
	- Pharmacies	-	-	X
20	List of useful facts and services			
	Climate	-	-	X
	Time zone	-	-	X
	Currency	-	-	X
	Hire car companies	Χ	-	X
	Airline companies and airports	Χ	-	-
	Copy service	-	-	X
	Mobile phone (rental and service)	-	-	X
	Security companies	-	-	X
	Taxis	-	-	X

APPENDICES			
Note: Format of Appendices is at the discretion of the organiser.	RG 1	SR	RG 2
Headings			
Itineraries			
All Sections	-	X	X
Itinerary compared with previous years	_	-	X
Recce schedule	-	Х	Х
Maps (A4 format)			
Overview maps	X	-	X
Special stage maps and recce maps	-	-	(optional)
Shakedown map	-	-	X
Relevant cities / towns (showing HQ, service park, hospitals, etc.)	-	-	X
Road books or regional maps, town maps, diagrams to explain how to travel:  From airport to SP (or road connections)		_	X
Between HQ and service park	_	_	x
Between service park and shakedown	_	_	X
Between service park and scrutineering	_	_	X
Between service park and remote / additional refuel zones (if any)	-	-	X
Between service park and remote service zone (if any)	-	-	X
Between service park and tyre fitting zone (if any)	-	-	X
Between service park and light fitting zone (if any)	-	-	X
Between HQ and media centre (if applicable)	-	-	X
Drawings and layouts			
Scrutineering & noise check area	-	-	X
Remote Service Zone (if applicable)	-	-	X
Starting area	-	-	X
Finish area	-	-	X
Service Park drawing	-	-	X

# Organisers may consider use of forms for the following:

Hotel / accommodation reservation

Service park facilities

Media accreditation

Helicopter registration

Recce registration

Additional material order

Two-way radio form (if applicable)

Customs clearance form (if applicable)

# **Check list for Service Park plans:**

- Area for WRC Manufacturers and WRC Teams
- Area for other competitors (P2, P3, non-priority)
- Area for tyre manufacturers
- Area for TV production company
- TC in / TC out (with numbers)
- Parc fermé (flexi-service / Rally 2)
- Technical zone
- Tyre marking zone
- Refuel area (if not remote)
- Environmental requirements
- Service vehicles in and out of SP with traffic circulation routes
- Position for emergency service, fire brigade, medical centre, etc.
- Auxiliary parking areas
- Press and VIP parking areas
- Parking area for officials
- Spectator parking
- Rally office / information centre
- Public toilets
- Water supply
- Rubbish area(s)
- Helicopter pad

# 4. ITINERARY - EXAMPLES OF LAYOUT OF ITINERARY OF WRC RALLY

# 1 - SSS TO START THE RALLY

Start	(Section 1)			Th	ursday 2	28 June 201	4
тс	LOCATION	SS dist.	Liaison dist.	Total dist.	Target time	First car due	
0	Start - (Anytown Pavilion)					18:15	
RZ	Refuel - FIA Fuel						
1	Distance to next refuel	(2.06)	(24.98)	(27.04)			
1		-	10.49	10.49	00:25	18:40	
SS1	SSS Trotting Track 1	2.06	-	-	-	19:00	(
1A	Parc fermé <b>IN</b>	_	14.49	16.55	0:30	19:30	
	Ov	ernight regr	oup			•	
Re-S	tart (Sections 2,3,4)				Friday 2	29 June 201	4
тс	LOCATION	SS dist.	Liaison dist.	Total dist.	Target time	First car due	L
1B	Parc fermé <b>OUT</b> - Service <b>IN</b>	-	0.00	0.00	0:30	06:00	
	Service A - Anytown Pavilion	(2.06)	(24.98)	(27.04)	0:15		
1C	Service – OUT	-	-	-	-	06:15	
	Refuel –FIA Fuel						
RZ	Reluel –FIA Fuel						

# **NOTES**

- Boxes showing visits to service park and remote service zones should have a thick black surround and, when printed in colour, a light blue infill shade.
- Boxes showing regroups or other TC activities should have a thin black surround and no infill shade.
- Boxes showing any refuel should have a thin black surround and a yellow infill shade.
- Boxes showing section distances before an overnight regroup and End of Rally total figures should have a thin black surround and a light grey infill shade.
- All visits to the service park carry a letter A, B, C, etc.
- TC 0 is always the start of the competitive element of the rally. A 'stand-alone' Ceremonial Start is not considered as TC 0.
- Note section numbers in right hand margin.

# 2 - TYPICAL SERVICE DURING A DAY

SS10	Vesuvius 1	22.80				11:40	A no
10A	Regroup & Technical Zone IN		50.68	73.48	01:25	13:05	Coction
10B	Regroup OUT - Service IN				00:15	13:20	ú
	Service E (Football Stadium)	(72.59)	(161.06)	(233.65)	(00:30)		
10C	Service <b>OUT</b>					13:50	L

# **NOTES**

In the example, technical checks are carried out within the REGROUP (Article 2.14). When there is no regroup involved, there should be a 3-minute Technical Zone before the service park entrance.

# 3 - REMOTE SERVICE & REFUEL

tart	(Sections 1,2)			Friday 26 October 2014		
гс	LOCATION	SS dist.	Liaison dist.	Total dist.	Target time	First car due
0	Start – Skrunda	(0.00)	(0.00)	(0.00)		06:00
7	Refuel – City (FIA Fuel)					
	Distance to next refuel	(0.00)	(136.00)	(136.00)		
4	Remote Refuel (FIA fuel)		[136.00]			
	Distance to next refuel	(65.15)	(61.46)	(126.61)		
		-	165.00	165.00	03:22	09:22
S1	Talsi 1	32.14	-	-	-	09:25
2		-	3.17	35.31	0:38	10:03
2	Pampal 1	5.13	-	-	-	10:06
		-	5.79	10.92	0:15	10:21
3	Roja 1	27.88	-	-	-	10:24
	Remote Refuel (FIA fuel)		[23.50]			
	Distance to next refuel	(0.00)	(57.03)	(57.03)		
	Regroup & Technical Zone - IN	-	53.50	81.38	1:33	11:57
3	Regroup & Technical Zone - <b>OUT</b> / Service - <b>IN</b>	-	0.03	0.03	0:10	12:07
	Remote Service A - Dundaga	(65.15)	(227.49)	(292.64)	0:15	
С	Remote Service – <b>OUT</b>	-	-	-	-	12:22
Z	Remote Refuel (FIA fuel)		[27.00]			
ļ.	Distance to next refuel	(65.15)	(61.46)	(126.61)		

# **NOTES**

- RZ2 identifies the zone as being for FIA fuel users only.
- See Article 59.1.2 about the number of RZ's per day.

# 4 - TYPICAL FLEXI-SERVICE BEFORE AN OVERNIGHT REGROUP

SS13	Vesuvius 2	22.80				16:35
13A	Parc Fermé & Technical Zone IN		50.68	73.48	1:25	18:00
13B	Parc Fermé <b>OUT</b> - Flexi Service <b>IN</b>				0:10 (min.)	
	Flexi Service F (Football Stadium)	(72.59)	(161.06)	(233.65)	(00:45)	
13C	Flexi Service <b>OUT</b> - Parc Fermé <b>IN</b>					
	All cars must be returned to Parc Fermé no	later than				21:00
	Saturday totals	145.18	322.12	467.30		

# **NOTES**

The flexi-service facility is used principally by priority driver teams who have a restricted number of mechanics. The method of calculating the flexi-service window in which all cars must be returned to parc fermé is:

The scheduled due time of the last competitor at Service IN + 30' maximum lateness + 45' service time + 15' safety net'. Consider the requirement for FIA fuel availability, especially for competitors 're-entering' the rally, and the refuel schedule after the overnight regroup.

The special procedures for P1 and P2 drivers as stipulated in Article 51.2 of these Regulations must be observed.

# 5 - TYPICAL END OF RALLY

	Sunday totals	79.97	188.53	268.50			
	Podium					14:00	
18C	Service OUT - Finish - Holding IN					13:43	
	Service J (Football Stadium)	(79.97)	(188.53)	(268.50)	(00:10)		Š
18B	Regroup OUT - Service IN				00:03	13:33	Section
18A	Regroup & Technical Zone IN		65.13	81.38	1:25*	13:30	
SS18	Roja 2 (Power Stage)	16.25				12:05	စ
18		-	14.12	14.12	0:17	12:02	
17B	Regroup <b>OUT</b>					11:45	

TOTALS OF THE RALLY							
	SS	Liaison	Total	%**			
Friday 26 October Sections 1, 2	136.21	292.98	429.19	31.7%			
Saturday 27 October Sections 3, 4, 5	145.18	322.12	467.30	31.1%			
Sunday 28 October Section 6	79.97	188.53	268.50	29.8%			
Total - 18 SS	361.36	803.63	1164.99	31.0%			

 $<sup>^{\</sup>star}$  Allow for extra time in road section for any TV presentation at end of stage.  $^{\star\star}$  % = the percentage of the total distance of special stages.

A table as above should conclude the final itinerary page.

# 5. ROAD BOOK

#### **CONTENT & DESIGN**

- The road book must be distributed at least 4 weeks before the start of the rally.
- Headings shall be in English and/or the national language (optional).
- There may be one book for the entire rally or a different book for each appropriate Section, which is recommended. If different books are used, there should be an easy method of distinction.
- The itinerary for the entire rally must appear in each road book.
- A page of all the symbols used must appear in the front of the road book.
- When a rally route is duplicated (i.e. 2 identical loops) organisers are encouraged to economise by printing one common set of route instructions. In this case, each page heading must include the different TC's, stage and section numbers. Clear reference must be made to 'return to page X' for the second passage.
- Repeated plans of service park layouts for each visit are not necessary. However plans are important when there is a change of TC location. Each road book should include at least one SP plan.
- Layout plans of Remote Service, Tyre and/or Light Fitting Zones and er Remote Refuel points should be included, if applicable.
- Inclusion of route instructions for shakedown, 'return to start' loop (if any) and road sections from/to the service park, are recommended.
- Alternative routes may be included as a section at the end of the road book.
- Instructions for tripmeter calibration may be included.
- The time allowed for each section should be expressed in hours and minutes.
- Other requirements:
  - Retirement form
  - Enquiry form
  - Accident procedure (see WRC Article 40.2.7).
- The road book shall be A5 size and bound on the left side with a metal or other suitably strong binding capable of 360° opening.
- Printing should be double-sided, with a paper of thickness of 90 gsm or greater.
- Printing shall be on white paper. There is no requirement to use colour to distinguish between special stages and road sections, this being achieved by a shading of the "Direction" column (see example). Alternative routes may use paper of a different colour.
- Individual stage maps shall include:
  - A scale
  - The direction North
  - Reconnaissance route
  - Alternate route
  - Location of start/finish and all emergency vehicle points.
- A new page is required for the start of each road section or special stage. A new page from the stop point after a special stage is not necessary, this being a continuation on the same road section (see example).
- Where a road section is followed by a special stage, the diagram illustrating the start of the special stage must also be shown at the end of the road section as Box 1.

- When the partial distance between two junctions is less than 200 metres, the horizontal line between the boxes is not needed EXCEPT between TC and SS start.
- The thick vertical line between the "Direction" and "Information" columns shall be in-filled in black where the road surface is gravel and left blank (white) where the surface is tarmac or sealed.
- The number of the special stage shall be placed on the side of the page to enable easy location of the stage. When printing is double-sided this number should be on the outside edge i.e. opposite the bound edge of the page. The number must appear only on pages relating to the special stage.
- All of the emergency vehicle and ambulance points must be indicated by the appropriate symbols.
- The GPS location of the start and finish of each special stage and of the regroups and service parks must be shown. This shall be expressed in the form of degrees, minutes AND DECIMALS of minutes i.e.: 139° 36.379'.
- There shall be no more than 6 instructions per page.
- Photographs or diagrams of control locations may be included.
- Road numbers shall be included where relevant.
- A variation in the thickness of the direction arrow should be used to indicate a major / minor road, not the direction to be taken.

# OTHER USEFUL INFORMATION

- A tripmeter point on long junction drawings, such as roundabouts, is recommended.
- On road sections, the junctions to or from another SS should be identified.
- List of hospitals / medical centres.
- Telephone numbers for rally HQ and emergency services.
- Road book SS box numbers placed on the route.
- A competitor's time record page.
- Advice of the partial distance to the next junction at the base of each page (especially when junctions are in rapid succession).

# 6. STANDARD FIA TIME CARDS

#### **GENERAL**

- A separate time card must be issued at least for each section of the rally.
- The target time for covering the distance between two consecutive time controls must appear on the time card.
- Hours and minutes must always be shown as: 00.01 24.00; only the minutes which have elapsed will be counted.
- Time cards are issued and collected at the end of each section. Used time cards then become available for the results teams to check.
- An organiser may propose to the FIA the use of an Electronic Time Card in place of a written system. The use of such a system must be approved by the FIA before use.

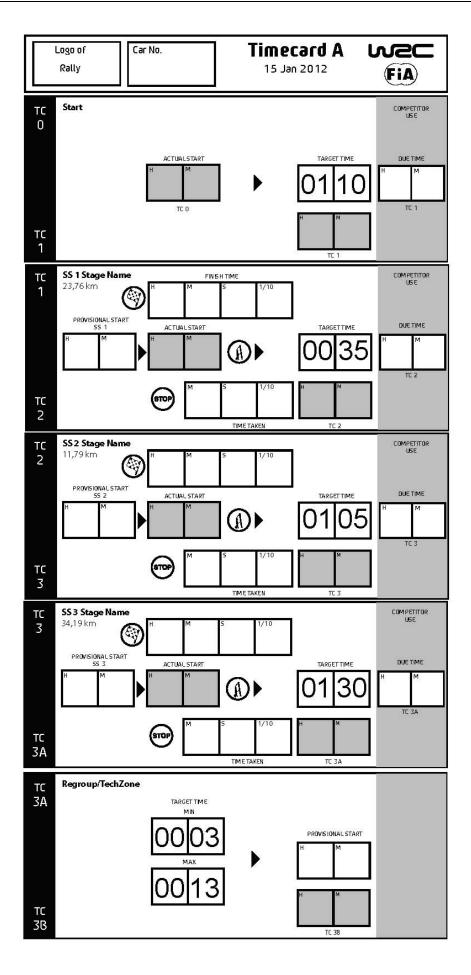
# **DESIGN**

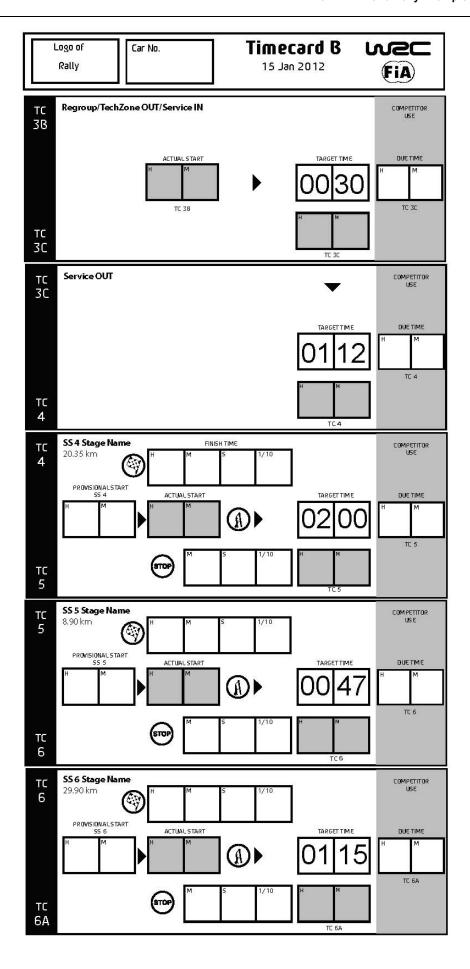
- See the following sample.
- The centre column is for completion by officials and the right hand column for completion by competitors.
- Previous car No is optional. It is used by several rallies for safety checking. If this box is used it should be placed under the 'provisional start time' box.
- Size: 9.9 cm x 21 cm (to print 3 time cards from an A4 sheet) or 11 cm x 18.5 cm
- Boxes size: 1 cm
- The card should be at least 300 gsm card or 270 µm polyester paper (for poor weather conditions). Note that polyester paper, although waterproof, cannot be easily folded. An alternative is to produce a time card with a cover – i.e. a card of 22 x 18.5 cm folded, which has a cover to protect the written area.
- When many TC's are involved, reverse-side printing or use of a side-by-side (and folded inwards) design may be used.
- The printing colour is free. For example, an organiser may use a sponsor's colour, a different colour for each section or simply grey and black.

67/92

Application from: 01/01/2014

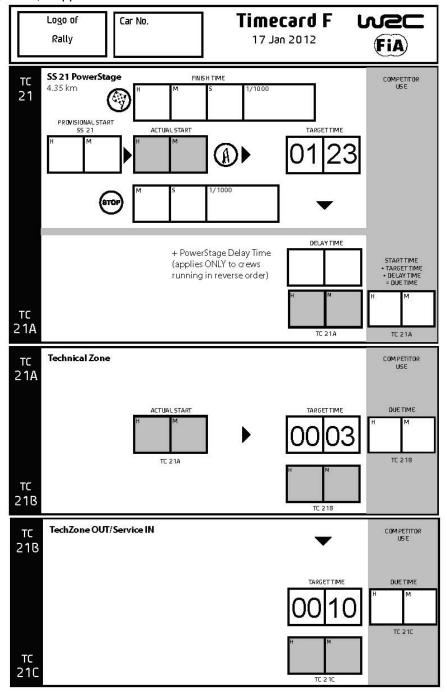
Published on: 10/12/2013

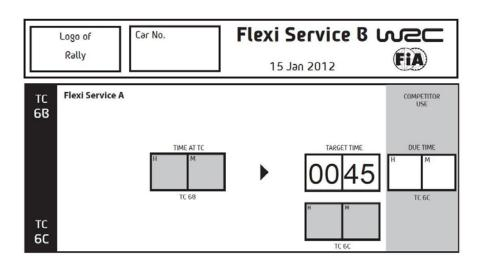


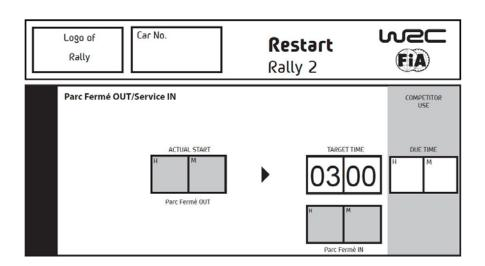


On the sheet below:

"Power Stage Delay Time, if applicable"







# 7. STANDARD ENTRY FORM (FOR NON-REGISTERED DRIVERS ONLY)

RALLY/
ASN
LOGO

# Name of the Rally

FIA Championship LOGO

חועו			

INDIVIDUAL LINTET I ORIVI				
	COMPETITOR	FIRST DRIVER	CO - DRIVER	
Competitor name				
Surname				
First (given) name				
Date of birth				
Nationality (as passport)				
Postal address				
Passport number				
Address for correspondence (1, 2 or 3)	1.	2.	3.	
Telephone N° (business)				
Telephone N° (private)				
Mobile Tel. N°				
Fax N°				
E-mail address				
E-mail address during rally				
Competition licence N°				
Issuing ASN				
Driving licence N°				
Country of issue				

DETAILS OF THE CAR			
Make	Registration No.		
Model	Cubic capacity (cc)		
Year of manufacture	Chassis N°		
Group / Class	Engine N°		
Homologation N°	Predominant colour		
Country of registration	Tech. Passport N°		

TYPE OF ENTRY		
Trade/Legal etc.		
Private/Amateur		
Organisers' proposed advertising accepted:	Yes / No	

# **ENTRY FEES**

(For this entry form to be valid, it must be accompanied by the appropriate entry fees, a receipt for the full amount paid to the competitor's ASN, a banker's draft or details of a bank transfer, etc.)

ENTRY FEES	PRIVATE/AMATEUR	OTHERS	CLOSING DATE
Reduced rate	€000.000	€000.000	10.00 hrs 30 SEPTEMBER
Normal rate	€000.000	€000.000	10.00 hrs 15 OCTOBER

# SEEDING INFORMATION (to be completed by competitor)

#### **Driver's record:**

	Year	Rally	Car	Group	O/A Position	Class Position	N° of Finishers
International							
Inte							
National							
Other							

### **DECLARATION OF INDEMNITY**

(Text variable depending on national laws and regulations in force)

#### **ACKNOWLEDGEMENT AND AGREEMENT**

By my signature, I declare that all the information contained on the entry form is correct and that I acknowledge and agree in full to the terms and conditions of the above indemnity and that I accept all the terms and conditions relating to my participation in this rally.

(Wording variable depending on national laws and regulations in force)

ASN Stamp *	Signature of Competitor		Signature of 1 <sup>st</sup> driver	Signature of Co- driver
	 	_		

Date\_\_\_\_\_

**Note:** Competitors entered and wishing to score points in the Manufacturers' Championship, WRC 2 or WRC 3 Championship, must use a dedicated standard entry form available from the rally organiser.

<sup>\*</sup>Or letter from the competitor's ASN authorising and approving the entry

#### 8. ENTRY LISTS

#### **STEP 1: DRAFT ENTRY LIST**

Upon the close of entries as in WRC Art. 22.2, the organiser shall send a Draft Entry List in numerical order by priority group to the FIA for checking, prior to publication on the organiser's website. The FIA shall then reply with any comments. After acceptance by the FIA, the Entry List may be published.

This Draft Entry List shall include:

- The allocated competition number
- The Competitor's full name (not nationality)
- Driver's/Co-driver's names and their nationalities
- The make and model of the car entered
- The class of the car entered
- The driver's FIA priority status. The order of non-priority drivers is left to the organiser.

#### **STEP 2: START LIST**

As described in WRC Art. 45.3 and Appendix VIII for the Junior WRC (if applicable).

#### 9. START LISTS & RESULTS AT THE RALLY

#### Introduction:

Start lists and results can be posted earlier than the times mentioned in the supplementary regulations or in a bulletin. However, the times mentioned on the lists MUST ALWAYS be as mentioned in the supplementary regulations or in a bulletin. If the publication of any 'timed' list is delayed, the clerk of the course shall publish a communication with the new scheduled time for posting (see also WRC Art. 54.2).

#### **CEREMONIAL START & SECTION 1**

#### Start list for the Ceremonial Start

- Produced after administrative checks and scrutineering.
- Signed by the clerk of the course after approval by the Stewards and published at the time mentioned in the supplementary regulations.
- Gives start times (or at least intervals between cars) for all competitors.

<u>or</u>

#### Start list for Section 1 (no SSS) or Start list for Section 2

- Produced after administrative checks and scrutineering.
- Signed by the clerk of the course after approval by the Stewards and published at the time mentioned in the supplementary regulations.
- Gives start times for all competitors.
- Footnote denotes 'Subject to re-scrutineering' (for all retired cars restarting under WRC Art. 47.2.1) only for Section 2, if applicable.

#### SECTIONS OF THE RALLY BEFORE AN OVERNIGHT REGROUP

#### **Unofficial classification after final SS** (not including SSS)

- Produced for examination by the Stewards unsigned.

#### Start list for the section after an overnight regroup

- Proposed by the clerk of the course. Stewards may reposition according to WRC Art. 45.1.
- Signed by the clerk of the course and published at the time mentioned in the supplementary regulations.
- Includes retired crews who have not declared withdrawal from the rally if re-start possibility is permitted by the rally supplementary regulations (WRC Art. 46.1.1).
- Footnote denotes 'Subject to rescrutineering for all retired cars restarting under WRC Art. 47.2.1', if applicable.

#### Partial Unofficial Classification after the section before an overnight regroup

- Signed by the clerk of the course and issued.
- Produced when all penalties are known.

#### FINAL SECTION OF THE RALLY

#### **Provisional Final Classification**

- Includes all competitors who have completed the sections after the last overnight regroup (WRC Art. 46.1.4)
- Signed by the clerk of the course after approval by the Stewards and published at the time mentioned in the supplementary regulations (WRC Art. 28)
- 'Subject to the results of final scrutineering' (for the whole classification)
- 'Subject to the results of routine fuel analysis for the following cars....' (should fuel results not be available at the rally)
- 'Subject to Stewards' Decision N°... For Car N°...'
- 'Subject to the results of a complete engine inspection for car N°....'
- 'Subject to the results of the anti-doping tests for the following drivers/co-drivers......'
- Provisional Final Classification of the Power Stage
- Approved and signed by the stewards, then published after expiry of the protest time following the publication of the Provisional Final Classification

\_

#### Official Final Classification

- Approved and signed by the stewards, then published after expiry of the protest time following the publication of the Provisional Final Classification
- 'Subject to the results of routine fuel analysis for the following cars....' (should fuel results not be available at the rally)
- 'Subject to further checks to be carried out by the FIA for car N°....'
- 'Subject to the result of the appeal lodged by the competitor of car N°...'
- 'Subject to the results of a complete engine inspection for car N°...'
- 'Subject to the results of the anti-doping tests for the following crews...'

#### Official Final Classification of the Power Stage

- Approved and signed by the stewards, then published after expiry of the protest time following the publication of the Provisional Final Classification

#### Where applicable:

Provisional Final Classification of the FIA Junior WRC Championship Official Final Classification of the FIA Junior WRC Championship

#### 10. MEDIA SAFETY BOOK

Rally Guide 2 contains a large media section and replaces the previous 'Media Guide'. There is, however, need for a safety guide specifically for the visual media. The minimum recommended content of this book is listed below. The Media Safety Book should be distributed to the FIA Accredited Media 2 weeks before the start of the rally.

In order to best prepare this book, the organiser should:

- 1) Invite an FIA photographer and/or a cameraman from the Championship Promoter to inspect the special stages together with the National Press Officer and the Safety Officer as soon as the rally route is decided. It is recommended that a local photographer only be used if he/she is an experienced professional or an FIA Credential Holder.
- 2) Identify within each stage a number of safe areas ('photo areas') for use by photographers and TV crews. Where possible, there must be dedicated tabard media parking as close as possible to these locations, as well as at stage ends. Where access is not possible, due to restricted space and/or safety concerns, this must be clearly communicated in the Media Safety Book.
- 3) These 'photo areas' should be described on paper and accompanied by a photograph depicting the resulting image. There should be diagrams for each location indicating in detail:
  - The SS number and length
  - The SS road closing time for tabard media
  - · The SS starting time for the first car
  - The road book reference and GPS reference
  - The specific zone of the photo areas
  - The spectator areas
  - The tabard media parking
  - The access roads
  - The distance, on the SS road, of the photo areas from the SS start/finish.
  - The safety taping
- 4) All the proposed diagrams should be approved by the FIA Safety delegate.
- 5) The approved diagrams will form one section of the Media Safety Book.
- 6) The book should also include:
  - The written description of which areas tabard holders may access and what kind of actions they may perform. At minimum, this section must be produced in English and the local language.
  - Example:
    - They should be allowed to walk immediately in front of the spectator tape / marker boundary, to walk from one point of the stage to another and/or cross the stage during the intervals between the passage of the rally cars, always in accordance with marshals' safety instructions. In addition, tabard media may be permitted to exit the special stages between the running of repeated stages, in the direction of the rally route. This will be permitted only when identified in the Media Safety Book and only after the stage commander has announced the opening of the road after the first passage of rally cars.
    - The specific photo areas, for the use of tabard holders only, must be properly taped, signed and with restricted access. Media marshals, especially briefed on media needs, duties and rights, should be identifiable at the photo areas.
  - The overview maps of all stages with reserved roads, intersection roads, closure points, photo areas, tabard media parking.
  - A complete sample of all authorised passes, tabards (permanent and rally by rally) and media and tabard media car passes.
  - The identification and handling of the media (Media Safety & Identification), as stated in the Appendices of the FIA Media Facilities and Operations Guide.

Organisers should take into account different levels of preparation required at each photo area, in accordance with local circumstances and the quantity of tabard media likely to be in attendance.

The FIA Media delegate is available to help the organisers in the production of the Media Safety Book, which should then be distributed to all tabard holders and to all stage commanders, safety and security personnel.

#### APPENDIX III

#### SAFETY

The following is extracted from Appendix H (Recommendations for the supervision of the road and emergency services) to the FIA International Sporting Code as a guide for the benefit of rally organisers. The complete text may be viewed in Appendix H.

# ARTICLE 5 OF APPENDIX H: RALLIES (1<sup>ST</sup> CATEGORY)

#### **CONTENTS**

- 5.1 GENERAL
- 5.2 SAFETY PLAN AND ADMINISTRATIVE OBLIGATIONS
- 5.3 DESCRIPTION OF THE ELEMENTS OF THE MEDICAL AND RESCUE SERVICE
- 5.4 SAFETY OF THE PUBLIC
- 5.5 SAFETY OF THE COMPETING CREWS
- 5.6 ACCIDENT REPORTING

#### 5.1 GENERAL

The following recommendations should be respected, but need not be included in the Supplementary Regulations of the rally.

Each organiser is permitted to introduce additional elements with a view to improving the safety of the public and the crews.

The Clerk of the Course shall be ultimately responsible for applying these recommendations.

The presence of FIA Safety and Medical Delegates is obligatory for rallies counting towards the FIA World Rally Championship.

FIA Safety and/or Medical Delegates may be appointed for any other FIA Championship; in that case, their duties and authority shall be as specified in the FIA World Rally Championship (hereinafter WRC) sporting regulations and Supplement 8.

#### 5.2 SAFETY PLAN AND ADMINISTRATIVE PROCEDURES

#### 5.2.1 A safety plan must be drawn up and include:

- The location of the Rally Headquarters (Rally Control);
- The names of the various people in charge:
  - · Clerk of the Course,
  - Deputy Clerks of the Course,
- Chief medical officer (FIA approval required for World Championship rallies in accordance with Supplement 2),
- · Chief Safety officer,
- Safety officers in each special stage.
- The addresses and telephone numbers of the various safety services:
  - · Police,
  - · Hospitals,
  - · Emergency medical services,
  - Fire-fighting services,
  - · Breakdown services,
- Red Cross (or equivalent).
- The full itinerary with detailed road sections.
- The safety plan for each special stage, which should list all key officials, emergency services for that stage, telephone numbers, etc., plus a detailed map of the special stage.
- The organisers and the Clerk of the Course should make provision for an alternative route for each special stage, to be used in the event of cancellation (see 5.4.2.6).
- For WRC rallies, see also the WRC regulations specifying deadlines for the submission to the FIA of the safety plan and medical questionnaire and arrangements with the designated hospitals.

### 5.2.2 The safety plan specifically addresses issues in each of the following areas:

- safety of the public,
- safety of the competing crews,

- safety of the officials of the rally.

and includes:

- details of where the rescue services are stationed,
- instructions for intervention,
- evacuation routes.
- the hospitals which have been contacted and which would be used in the event of an emergency.

# 5.2.3 In the event of a mass or repeated accident exceeding the capabilities of the medical service on site, contact should be made beforehand with the person in charge of the emergency plan drawn up according to the legal provisions of the country concerned.

The hospitals selected should be contacted in writing, no less than 15 days before the rally, requesting that the emergency services be placed on standby.

#### 5.2.4 Chief Safety Officer

A Chief Safety Officer will be appointed in the regulations of the rally. He will belong to the organising committee and will take part in the devising of the safety plan.

During the rally he will be in permanent communication with rally control, the Chief Medical Officer and the start of each special stage (by telephone or radio).

He will be responsible for the implementation and enforcement of the safety plan.

#### 5.2.5 Special Stage Safety Officer

Each special stage will have a safety officer who will assist the Chief Safety Officer.

The special stage safety officer ensures that the special stage is inspected and certified in conformity with the safety plan prior to the passage of the zero car.

#### 5.2.6 Officials and marshals

Organisers should ensure that, in performing their duties, officials are not required to place themselves in danger.

It is the organiser's responsibility to ensure that officials are adequately trained in this regard.

The personnel should wear identifying tabards. The recommended colours are:

Safety Marshals: Orange

Safety Officer: Orange with white stripe and text
 Post Chief: Blue with white stripe and text

Media: GreenStage Commander: Red with text

Competitor Relations Officer: Red jacket or red tabard

• Medical: White

Radio: Yellow with blue mark

• Scrutineer: Black

#### 5.3 DESCRIPTION OF THE ELEMENTS OF THE MEDICAL AND RESCUE SERVICES

#### 5.3.1 General

The medical and rescue services provided should comply with the prescriptions contained within this chapter. They must also fulfil the legal requirements in force in each country concerned. These prescriptions apply to all international rallies. For the WRC, the prescriptions indicated below are strictly mandatory and may on no account be of a conditional nature. These prescriptions do not apply to private testing.

On the occasion of any international rally, the FIA has the power to check the organisation of the medical services at any time.

Technical medical information and essential practical instructions are provided in a recapitulative table at the end of this Appendix.

#### 5.3.2 Personnel

#### **At Rally Control**

#### A Chief Medical Officer or his assistant:

Both must be approved by the ASN and be placed under the authority of the Clerk of the Course. Their names must appear in the Supplementary Regulations of the rally.

The Chief Medical Officer is responsible for the recruitment, implementation, operation and running of the rescue services and evacuation. Consequently, all the medical and paramedical personnel, including those recruited directly or indirectly by the ASN, are concerned by his decisions.

Save in exceptional circumstances, during the running of a rally, the Chief Medical Officer remains at rally control in order to facilitate dialogue and collaboration with the Clerk of the Course in the event of an accident. He may be replaced temporarily by an assistant whose name must appear in the Supplementary Regulations

of the rally concerned. In all cases, it should be possible to contact him. The organisers are obliged to provide him with all the material and administrative means necessary for the performance of his duties. Before the rally:

The Chief Medical Officer is responsible for the medical part of the Safety Plan, or for the Medical Safety Plan, as are the Clerk of the Course and the Safety Officer.

He must go into all the special stages well ahead of the rally, with the Safety Officer and/or the Clerk of the Course, in a car similar to the medical intervention car to establish the right position for the start and intermediate points, and to make sure that all the medical and safety facilities will be correctly positioned in accordance with the regulations.

He must confirm the viability and quality of the ambulances, the medical helicopter and fire vehicles.

He must check meticulously that the equipment and supplies in the medical and rescue cars are in perfect working order.

He must check that none of the drugs are past their use-by date.

He is responsible for the capacity and the quality of the hospitals designated to cover the rally. He must therefore choose no more than one or two hospitals, if possible, which would be used for drivers and codrivers. These hospitals may be granted FIA approval and be a reference point for future national, regional and FIA rallies.

During the rally:

Each evening he must examine all drivers and co-drivers who had an accident during the day, even if no medical intervention was necessary, to be sure that they can start the next day (as the Technical Delegate does for the cars to be able to run in Super Rally).

#### After the rally:

During the two weeks following the rally, the Chief Medical Officer must send the FIA, for the attention of the Medical Delegate and the Medical Commission, a report on all the medical interventions on drivers, officials and spectators. This report must explain the circumstances of the incident or accident, the timing of the interventions, the initial medical status, the treatment and the medical follow-up.

### Particular measures for the WRC:

The provisions listed above are obligatory.

In addition, the Chief Medical Officer must be approved by the FIA. The procedure and the conditions for qualification are stipulated in Supplement 2.

He is obliged to attend the biennial Chief Medical Officers' seminar. Except in cases of force majeure, any absence will result in the withdrawal of the FIA's approval.

Any doctors planning to apply for the position of Chief Medical Officer are strongly encouraged to attend the above-mentioned seminar.

The Chief Medical Officer must ensure that the medical and paramedical staff involved are trained in extrication.

He must have a good written and spoken command of the English language.

The appointment of an Assistant Chief Medical Officer is mandatory. He assists the Chief Medical Officer and is delegated for certain missions, or may even replace him. He, too, must have a good command of the English language.

#### For medical intervention vehicles and treatment/resuscitation units:

- doctors proficient in resuscitation and experienced in the pre-hospital treatment of accident victims;
- **paramedics** whose proficiency in cardiovascular and respiratory resuscitation and the practice of intubation is proven by an official diploma awarded in the country in which they practise (they may replace the doctors at the intermediate points of the special stages, and only at those points, and on condition that any casualty is examined by a doctor proficient in resuscitation before being transferred to a hospital);
- drivers, who may be members of these teams;
- personnel trained in casualty extrication.

Particular **measures** for the WRC:

At each medical point, at least one member of staff must have a good command of the English language.

An FIA Medical Delegate, whose role is defined in Supplement 8, is required in every case.

#### 5.3.3 Intervention vehicles

Their mission is to bring to the scene of the accident:

- on the one hand, the appropriate medical rescue;
- on the other hand, the necessary technical equipment.

#### Two solutions are recommended:

#### 1) Two separate vehicles, one for the "medical" team, one for the "technical" team.

The medical intervention vehicle transporting:

- a medical team in conformity with Article 5.3.2.
- medical equipment in conformity with Supplement 3.

The technical intervention vehicle transporting:

- a technical team trained in the procedures and techniques for extricating casualties with equipment in conformity with Supplement 3:
- two 4 kg fire extinguishers with trained operator,
- suitable communications equipment to maintain contact with Rally HQ,
- a warning siren,
- suitable identification,
- a kit of basic rescue equipment determined by the Chief Medical Officer in collaboration with the chief scrutineer, based on Supplements 7 (Extrication) and 3 (Disincarceration).

### 2) A mixed vehicle, combining "technical" and "medical".

This carries on board:

- all the equipment foreseen for technical intervention;
- the medical personnel (at least 3 people trained in extrication and the handling of technical equipment) and equipment foreseen for medical intervention.

A stretcher should be carried on board at least one of the vehicles mentioned above.

The vehicles should be suitable for the terrain and capable of moving rapidly in the special stage. The number of vehicles is determined according to the nature, length and difficulty of the special stage concerned.

For the intervention cars, a safety rollbar may be recommended according to the nature of the terrain, and all the members of the team are also advised to wear a helmet.

In all cases, the resuscitation doctor stationed at the start of the special stage (or, at an intermediate point, the paramedic skilled in resuscitation) should be the first to arrive at the scene of the accident.

#### 5.3.4 Ambulance equipped for resuscitation

Ambulance equipped for treating vital distress, whether neurological, respiratory or circulatory. The crew comprises a driver, a doctor proficient in resuscitation and/or a paramedic who may be the driver.

#### Particular measures for the WRC (recommended in other cases):

Its equipment must be in conformity with Supplement 4, Article 2, Part B.

#### 5.3.5 Treatment/Resuscitation unit

#### Particular measures for the WRC (recommended in other cases):

A resuscitation unit in the form of a temporary or permanent construction, designed for use in the service park and equipped in accordance with Supplement 4; two beds are necessary and sufficient. The unit must be capable of rendering immediate care to a critically ill or injured patient. It must also be able to render care for general medical problems.

A doctor proficient in resuscitation and experienced in the pre-hospital treatment of accident victims is assigned to each unit.

#### 5.3.6 Evacuation ambulance

An ambulance, complying with the regulations of the country concerned, equipped for transporting casualties, with or without a doctor on board. For transporting a casualty requiring resuscitation, the presence of a doctor proficient in that discipline would be necessary.

#### 5.3.7 Medically equipped helicopter

When provided for, it should meet the requirements specified by the aviation authorities of the country concerned and be equipped with a fixed stretcher.

#### Particular measures for the WRC:

It is mandatory for all rounds of the WRC.

For the medical equipment, see Supplement 5.

In all cases, the doctor taking part in the evacuation should be proficient in resuscitation. He may be assisted by a proficient paramedic. Where applicable, the helicopter should be equipped for missions in rugged terrain. It should be reserved exclusively for the rally throughout the duration of the rally.

Organisers' attention is drawn to the FIA guidelines: "The organisation of helicopters for flight safety" and Article 5.5.3 d) below.

#### 5.3.8 Means of communication

The Chief Medical Officer must be able to communicate with all the members of his team, either through the general radio network or through a dedicated network radio channel.

#### 5.4 SAFETY OF THE PUBLIC

A major priority of the safety plan is to ensure the safety of the general public including spectators.

With the possible exception of 5.4.1, the following non-exhaustive measures should be applied for all international rallies of the 1<sup>st</sup> category.

#### 5.4.1 Educational film (recommended for all rallies)

- 30-second duration;
- with commentary by a leading driver or drivers, in the language(s) applicable to the country of the rally;
- should not show accidents:
- should be broadcast several times.

#### 5.4.2 Control of Spectators

- a) Measures should be taken as described in Article 5.4.5 to warn spectators and, where necessary, ensure that any who are in dangerous places are removed from those areas.
- **b)** Any dangerous areas should be identified in the safety plan. The organisers, with the assistance of the public order authorities where necessary, should identify and delimit danger zones in conformity with the safety plan, well before the arrival of the public.
- c) The Clerk of the Course should take into consideration the recommendations of the Chief Safety Officer, as well as the crews of the zero cars (and of the FIA Safety and Medical Delegates if present), in order to ensure that a special stage is cancelled if dangerous conditions exist.
- **d)** When large numbers of spectators are expected for a special stage or a super special stage, they should be protected by special safety equipment such as tyre walls, straw-bale walls, etc.
- **e)** The public should be prevented from moving along the route of the special stage whilst the stage is open for competition (after the zero car and before the sweeper car).
- f) Safety instructions should be distributed to the public along the special stage and also at all access points.
- **g)** Adequate numbers of marshals or public order authorities (police, militaryÊetc.) should be present to ensure public safety during the special stage.
- h) Marshals should wear a clearly identifiable jacket as recommended in Article 5.2.6.
- i) Special stages should be situated and scheduled to allow the safe movement of spectators between them.

#### 5.4.3 Refuelling and Servicing

Where refuelling or servicing will take place, the organisers should ensure that adequate precautions are taken to keep the public at a suitable distance from potentially dangerous activities.

#### 5.4.4 Zero Cars and Sweeper Cars

- a) The organisers' zero cars should have a panel 36 cm x 50 cm on the bonnet and the two front doors, bearing the word SAFETY (or SECURITE) with a number 000, 00 or 0.
- b) Each zero car should be equipped with a warning roof light and a siren.
- c) Zero cars should not be driven by any FIA priority driver (1<sup>st</sup> /2<sup>nd</sup> or A/B), or by a driver who has retired from the rally.
- d) The drivers and co-drivers of the zero cars must have considerable rally experience, enabling them to drive in complete safety at moderate speeds, and should be able to give the Clerk of the Course full information and comments concerning the conditions along the route. Zero cars should also check time clocks and the marshals' familiarity with time card procedures.
- e) A course car ("Sweeper Car") should pass through each special stage after the last competitor. These cars should carry a panel a panel 36 cm x 50 cm on the bonnet and the two front doors, showing a chequered flag.

#### 5.4.5 Information

Information addressed mainly to the public will be issued by various means:

- written, spoken and televised media,
- posters,
- distribution of leaflets,
- passage of a vehicle (course information car), equipped with a loudspeaker, along the route to inform the spectators (recommended 45 minutes to 1 hour before the start of the first car ). The car may be replaced by a helicopter equipped with loudspeakers. This operation may be repeated several times if necessary.

#### 5.4.6 Medical services

Medical services for the public are necessary when there are enclosures managed by the organiser. Even if the medical service intended for the public is organised by a different body, it remains under the supervision of the Chief Medical Officer.

#### 5.5 SAFETY OF THE COMPETING CREWS

#### 5.5.1 Deployment of the safety services

- a) At the start of each special stage (including shakedowns where applicable):
  - one or more medical intervention vehicles should, at each post, be stationed close to the technical intervention (disincarceration, fire-fighting, etc.) vehicles;
  - one ambulance equipped for resuscitation,
  - possibly an evacuation ambulance,

#### Particular measures for the WRC:

The above measures are obligatory.

- one doctor proficient in resuscitation, experienced in the pre-hospital treatment of accident victims and trained in extrication.
- one or even two paramedic(s) trained in extrication,
- two 4 kg fire extinguishers with trained operator,
- suitable communications equipment to maintain contact with HQ.

These vehicles should be stationed after the start point, in sight of and at a maximum distance of 150 metres from it. The start point itself should be modified if this proves necessary to allow the correct positioning of these vehicles.

- **b)** At the intermediate points on the route (see below):
  - one or more medical intervention vehicles,
  - one evacuation ambulance.
  - one doctor proficient in resuscitation and trained in extrication, or possibly one paramedic proficient in resuscitation and trained in extrication,
  - suitable communications equipment to maintain contact with HQ.

The number of intermediate points is determined by the nature, length and difficulty of the special stage concerned. They are necessary in any case if the length of the stage is 15 km or more, and the distance between two medical points should never exceed that limit. They should always be associated with a radio point.

The number and positioning of the intermediate points should be assessed on the basis of the recommended time taken to drive from the stage start to the first point, between any following consecutive points, and from the last point to the finish, which should not be more than 10 minutes in the intervention vehicles used for the rally.

Furthermore, if the nature of the terrain, the weather conditions or particular circumstances so require, this distance may be amended on the joint proposal of the Chief Medical Officer and the Chief Safety Officer (FIA Medical Delegate and FIA Safety Delegate in the case of FIA World Championship rallies) when approving the safety plan.

Both at the starts and at the intermediate points, the intervention vehicles should have direct access onto the route of the special stage and must be positioned in a secure zone.

- c) At the stop point of each special stage:
  - two (minimum) 4 kg fire extinguishers with operator(s).

#### Particular measures for the WRC:

A fire fighting vehicle will be situated at the end of the special stage when the stage is longer than 35 km.

- **d)** In the service park (obligatory for WRC rallies) or a central location less than 15 km by road from the special stages concerned:
  - one breakdown vehicle.
  - suitable communications equipment to maintain contact with HQ.
  - a treatment/resuscitation unit in conformity with Article 5.3.5;
  - an evacuation ambulance.

No special stage of a rally may start, or resume after an interruption, unless the initial medical service is present. Replacements should be provided for.

#### 5.5.2 Dispatching of the rescue service

**5.5.2.1** All rescue operations requiring the dispatching of a medical vehicle are initiated by the Clerk of the Course in consultation with the Chief Medical Officer and with information to the stage director. Any evacuation by land or air to the selected hospitals shall be carried out using the routes determined in advance (see Articles 5.2.2 and 5.5.3 a).

**5.5.2.2** At the scene of an accident, the organisation and directing of the medical intervention are carried out only by the doctor from the intervention vehicle concerned (possibly the qualified paramedic in the case of a vehicle from an

intermediate point). The medical personnel must be familiar with and trained in the correct use of equipment stored on board their medical intervention vehicle, as well as in the extrication of casualties.

#### Particular measures for the WRC:

The above provisions pertaining to the medical personnel are obligatory.

#### 5.5.3 Evacuation

- **a)** An evacuation route should be planned for each special stage and clearly shown in the safety plan (by map or diagram).
- b) The emergency services of all hospitals near the route should be on standby (see Article 5.2).
- **c)** Whether the evacuation is carried out by road or air, any serious casualty whose condition requires intensive care should be accompanied to the hospital by a doctor proficient in resuscitation.
- d) If evacuation by helicopter is foreseen, the following parameters should be respected:
  - when weather conditions prevent the use of a helicopter, on the joint decision of the Clerk of the Course and the Chief Safety Officer, a special stage may be interrupted or cancelled if the transfer time by ambulance to the selected hospital is greater than the time deemed appropriate after consultation with the Chief Medical Officer:
  - the presence of a helicopter does not remove the obligation to plan land evacuation with, for a casualty needing intensive care during transport, the presence of a doctor proficient in resuscitation, possibly assisted by a proficient paramedic;
  - the evacuation time by helicopter or by ambulance should not exceed around 60 minutes. See also Article 5.3.7.

#### Particular measures for the WRC:

All the measures mentioned in Article 5.5.3 are mandatory.

### 5.5.4 Supervision of the road and signalling

#### 5.5.4.1 Marking of Special Stages

Roads and access ways leading to stages must be closed to traffic. This should be done in the following manner:

- **a)** Major or through roads, or any road along which traffic may be expected, to be blocked and manned by a marshal, police or other authority.
- **b)** Short no-through roads (e.g. to farms, etc.) to be blocked or taped off, with a notice affixed to the barrier or tape advising of the running of the rally and the danger of entry.

It shall be the responsibility of the zero cars to check that the appropriate closure method is in place and to immediately advise the rally HQ (rally control) of any omissions, for rectification prior to the commencement of the special stage.

- **5.5.4.2** Marshal posts will be positioned along the course so as to:
  - keep the spectators out of prohibited areas by means of boards, barrier or ropes, whistles and loudspeakers;
  - as far as possible, warn crews of any obstructions on the route of the special stage.
- **5.5.4.3** Should the use of yellow flags be required, the following procedure is to be adopted:
  - a) A yellow flag must be available at each stage radio point (situated at intervals of approximately 5 km).
  - b) The yellow flag will be displayed to crews only on the instruction of the Clerk of the Course and only at the radio points.
    - The flags may only be displayed by a marshal wearing a distinctive jacket as recommended in Article 5.2.6 above, and on which the radio point symbol is marked. The time of deployment of the flag will be recorded and notified to the stewards by the Clerk of the Course.
  - c) During reconnaissance, a sign bearing the symbol specified in point 5.5.4.4 below must be displayed at the location of each radio point. This sign may be smaller but must be clearly visible to crews performing reconnaissance in order that the location may be noted in their pace notes.
  - d) On passing a displayed yellow flag, the driver must immediately reduce speed, maintain this reduced speed until the end of the special stage, and follow the instructions of any marshals or safety car drivers he/she encounters. Flags will be displayed at all radio points preceding the incident. Failure to comply with this rule will entail a penalty at the discretion of the stewards.
  - e) No flag other than the yellow flag may be deployed in a special stage.
  - f) Different signalling systems (e.g. flashing lights) may be used in super special stages. Full details must be included in the Supplementary Regulations.
- **5.5.4.4** A radio network (set up approximately every 5 km), unique to each special stage, should be established to allow the vehicles to be tracked and the running of the rally to be supervised.

Each radio point shall be identified in the Road Book and by a sign at least 70 cm in diameter, bearing the radio point symbol, a black spark on a blue background.

Any ambulance within a stage shall be located at a radio point. An additional sign (red or green cross on a blue background) should be located beneath the radio point sign at this point.

In addition there should be warning signs 100 m to 200 m prior to the SOS radio and medical points, with the same designs as above but on a yellow background.

- 5.5.4.5 The tracking of vehicles on the special stage must be carried out either at rally HQ (rally control) or by the special stage safety officer. Some form of tracking chart should be used, either on the special stage by the special stage safety officer or at rally HQ. Each organiser must establish, and show in the safety plan, this procedure for tracking vehicles and must also list the procedures to be followed in the event of a missing competitor.
- 5.5.4.6 In the case of incidents concerning spectator safety and control, the marshals must cooperate with the public services as laid down in the overall emergency plan, by reporting to rally HQ any incidents or accidents and allowing the security service to make use of the means of communication at the post.

#### 5.5.5 SOS / OK Signs - Competitor safety

- a) Each competing car must carry a red reflective triangle which, in the event of the car stopping in a special stage, must be placed in a conspicuous position by a member of the crew at least 50 metres before the car's position, in order to warn following drivers. Any crew failing to comply may be subject to a penalty at the discretion of the stewards.
  - This triangle must be set in place even if the stopped car is off the road.
- b) The Road Books shall contain a page setting out the accident procedure, which should include instructions in case of an accident involving a member of the public.
- c) The procedure, recommended, for the display of "SOS" or "OK" signs by competitors having had an accident is given in the FIA WRC and Regional Championship regulations.
- d) Any crew retiring from a rally must report such retirement to the organisers as soon as possible, save in a case of force majeure. Any crew failing to comply may be subject to a penalty at the stewards' discretion.

#### **ACCIDENT REPORTING** 5.6

#### 5.6.1 Accident involving a member of the public

If a driver taking part in a rally is involved in an accident in which a member of the public sustains physical injury, the driver concerned must report this as specified in the Road Book.

The laws of the country in which the rally is conducted must also be complied with in relation to procedures at accidents.

#### 5.6.2 **Accident investigations**

Any accident involving a fatality or serious injury must be reported to the National Sporting Authority, which is required to inform the FIA accordingly.

85/92

Application from: 01/01/2014

#### **APPENDIX IV**

#### **PODIUM CEREMONY**

#### 1. REQUIREMENTS

- **1.1** The finish ramp and podium ceremony shall take place within 1 hour of the arrival of the first car in to final service. The timetable of the first car arriving in to final service shall be subject to agreement between the FIA and the Organiser.
- **1.2** The organiser shall establish a finish holding area to ensure the crews transit the ramp in the correct order. Media and personnel holding the appropriate pass must be permitted access to this area.
- **1.3** The organiser must appoint an official (Master of Ceremonies) responsible for the procedure, which must be rehearsed beforehand. The name of the official responsible, and the scheduled rehearsal time must be notified to the FIA Media Delegate prior to the rally.
- 1.4 The finish ramp must incorporate an arch, clearly displaying the name and logo of the rally and branding in accordance with the instructions available from the FIA. A photographers' tower must be placed in front of the ramp, located and set up as per the FIA Media Facilities and Operations Guide. The route leading to and departing from the ramp must be barriered with metal fencing to prevent public access.
- 1.5 The ramp arch should not obstruct the opening of car doors or the crews' exit from the vehicle when it is correctly positioned with the car nose dropped onto the ramp exit.
- 1.6 Behind or at the side of the podium shall be placed flag poles from which shall fly, from left to right when viewed from the photographers' tower, the ASN flag (optional), the national flag of the host country, the FIA flag (all flying continuously), and the national flags of the Priority 3 winner(s), the winning manufacturer, and the national flags of the first three drivers from the overall classification. Additional national flags of other competitors may be displayed at the organiser's discretion (flying continuously).
- 1.7 The organiser must provide an 'Olympic-style' box podium for use by the third, second and winning crews in the overall classification only, positioned so as to allow photographers/TV crews to take pictures from the photographers' tower (as per the FIA Media Facilities and Operations Guide). If the podium has to be moved into position during the ceremony, location points should be marked on the ground beforehand.
- 1.8 Only one prize (cup or trophy) per person may be awarded, one to each crew member and one to the representative of the winning manufacturer. Before purchase of cups and trophies the design must be approved by the FIA Media Delegate. The organiser is responsible for ensuring that those presenting the awards approach from the side of the podium and move away promptly.
- **1.9** A maximum of six persons may present the prizes. Other than these persons, only the official in charge of procedures will be allowed in the area of the ramp and podium. Clear written instructions, including guidelines for dress code, must be issued to each person presenting an award.
- 1.10 There should be an adjacent parking area (or the final Parc Fermé) for the three winning cars in the overall classification and the winning Priority 3 crew(s), and an undercover waiting area for the crews, in case of poor weather.
- 1.11 The organiser must provide transportation for a minimum of 12 drivers/co-drivers (WRC and Priority 3), one comptetitor's representative and the FIA Media Delegate, from the finish area to the press room for the final FIA Press Conference.
- **1.12** Teams involved in the podium ceremony and those required to present their cars at final scrutineering must have a representative available to take their car to parc fermé or final scrutineering.
- **1.13** It is the responsibility of the organiser to inform competitors of the finish procedure.
- **1.14** There must be a reserved area on one side of the ramp, outside the confines of the ramp and podium area, for the winning team(s) to be able to attend the finish.

#### 2. PROCEDURE (to be controlled by the official responsible for the ceremony)

#### Summary - Procedure

The ideal running order is as follows, but amendments can be made to this procedure in order to ensure the podium ceremony is executed as quickly as possible after the Power Stage and final service. Amendments should be discussed with the FIA Media Delegate.

Highest national crew  $\rightarrow$  P3 winner/s  $\rightarrow$  Team to join winning crew, if requested and approved  $\rightarrow$  Finishers 10<sup>th</sup> to 4<sup>th</sup>  $\rightarrow$  3<sup>rd</sup>  $\rightarrow$  2<sup>nd</sup>  $\rightarrow$  1<sup>st</sup>  $\rightarrow$  Champagne spray (if not F1 style podium)  $\rightarrow$  Team to join winning crew, if requested

Overall top three crews called  $\rightarrow$  Presentations  $\rightarrow$  Presentation to the Competitor  $\rightarrow$  Anthems & flags  $\rightarrow$  Champagne spray  $\rightarrow$  Transport to FIA Press Conference (top 3, Manufacturer, P3 winner(s))

- An organiser is encouraged to arrange pre-finish ceremony entertainment and to have a public address system and mega TV screens showing images from the rally.
- There must be no more than two VIPs on the ramp at any one time. 2.2
- From the finish holding area (fenced and controlled with access permitted only to media and personnel 2.3 holding the appropriate pass) the schedule shall be as follows:
- 2.4 Provided the timetable allows, the highest-placed national crew drives to the top of the ramp and parks with the car nose dropped onto the exit side. The crew climbs out and the driver is interviewed. The crew receives any award, departs and drives the car to Parc Fermé or final scrutineering.
- 2.5 The Priority 3 winner drives to the top of the ramp and parks with the car nose dropped onto the exit side. The crew climbs out, the driver is interviewed and receives any award. The crew then gets on to the bonnet where they receive two pre-opened bottles of champagne (if not F1 style podium where champagne is sprayed on a different podium), which are sprayed for the benefit of photographers and TV crews (no less than 20"). The crew may be joined by team personnel (maximum 30"), if agreed by the FIA Media Delegate in advance. The crew returns to the car and drives directly to the parking area or parc fermé (if adjacent). The winning Priority 3 crew then returns to the finish area on foot and awaits transportation to the press room for the final FIA Press Conference (same procedure for two P3 winners)
  Crews positioned in the order 10<sup>th</sup> through to 4th in the overall classification drive to the top of the ramp,
- 2.6 open doors, climb out, receive any award and then drive directly to parc fermé or final scrutineering.
- 2.7 Third in the overall classification drives to the top of the ramp and parks with the nose of the car dropped onto the exit side. The crew gets out and stands either side of the car with the doors open and the driver is interviewed. The crew then drive off the ramp to the parking area or parc fermé (if adjacent), where the team representative takes care of the car. Crew returns to the waiting area on foot.
- Second in the overall classification same procedure as third overall. 2.8
- 2.9 The winning crew drives to the top of the ramp and parks with the nose of the car dropped onto the exit side. Crew gets out, close doors and are interviewed by the official. The crew then climbs onto the bonnet and receives two pre-opened bottles of champagne which are sprayed (if not F1 style podium where champagne is sprayed on a different podium) for the benefit of photographers and TV crews (no less than 20"). The crew may be joined by team personnel (maximum 30"), if agreed with the FIA Media Delegate in advance. Team personnel leave and the car remains on the ramp until the closure of the podium ceremony.
- 2.10 If not already positioned, the podium is moved into position at ground level, in front of the ramp and winning
- The winning crews are then called from the waiting area to stand behind the appropriate level of the podium.
- **2.12** Political dignitaries and/or sponsors (maximum of six) are invited to present the awards.
- 2.13 Crews invited to ascend to their places in order of third, second and winner. Starting with the third placed crew, the presenters make the award presentations individually crew by crew, finishing with the winners. Presenters immediately move back out of the view of photographers and TV crews.
- 2.14 After each crew has received their awards, a representative of the winning competitor is invited to join the ceremony. The trophy is presented while standing in front of the winning crew, then the representative moves to one side.
- 2.15 Anthems of the winning driver (according to passport) and manufacturer (according to country of car homologation) are played. As the winning driver's anthem is played, the flags of the nations of the three first drivers are hoisted as per standard Olympic protocol.
  - Crews are not permitted to wear hats during the anthems. Sunglasses must not be worn. Immediately after, when the nationality of the winning manufacturer is different from that of the driver, the national anthem of the manufacturer is played while its flag is raised. Where the driver and manufacturer are the same nationality, the anthem need only be played once and all flags are raised simultaneously. The raising of the flags should take exactly the same time as the playing of the anthem. After the anthems, there should be an additional spray with six bottles of pre-opened champagne.
- Crews depart for transportation to the press room for the final FIA Press Conference.
- The winning car is driven to parc fermé by a team representative. 2.17
- The winning Priority 3 crew(s), the top three crews in the overall classification, the representative from the winning manufacturer and the FIA Media Delegate are taken to the press room for the final FIA Press Conference. Access to this transport should be free from spectators.
- 2.19 Other winning cars are then taken by technicians to parc fermé or final scrutineering under escort of the
- 2.20 All other crews cross the ramp in due time / order, with emphasis given to crews at the organiser's discretion.

# 2014 Sporting Regulations APPENDIX V Homologation of tyres

#### The following applies to:

- FIA World Rally Championship
- FIA Regional Rally Championships
- FIA International Series (Rally)

## List of Homologated tarmac tyres:

- The list of homologated tyres is available on the FIA website, under the Regulations section.

At least two weeks before the start of a rally, the tyre supplier must present to the FIA a drawing (or drawings) of the tread pattern(s) to be used in a rally in order to obtain the FIA homologation.

#### A / TARMAC TYRE REGULATIONS

#### 1. WRC cars in the World Rally Championship:

- For WRC cars in the World Rally Championship, tyres must comply with Article 60.2 of the FIA WORLD RALLY CHAMPIONSHIP regulations (List n°2 ONLY).

#### 2. Other cars:

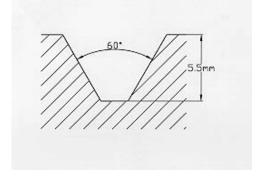
Homologation (tread pattern and size):

In order to be homologated, tarmac tyres must comply with the following:

- Tyre homologation (tread pattern and size): for each size, only one tread pattern will be homologated for each tyre manufacturer (including WRC tyres List n°1).
- The homologation of a new tread pattern will cancel and replace the previously homologated tread pattern.
- 2.1 All Tyres proposed must meet all applicable legal requirements to be used for motor sport competition.
- 2.2 Tread pattern must be moulded.
- 2.3 Control Area:

	Length x Width	Surface	17% rate
9"	170 x 140	23800	4046
8.5"	161 x 140	22540	3832
8"	148 x 140	20720	3522
7.5"	142 x 140	19880	3380
7"	133 x 140	18620	3165
6.5"	124 x 140	17360	2951

2.4 In the control area, the surface taken up by grooves at least 5.5 mm deep, with a maximum angle of 60° between the blocks in section (diagram) and 2 mm wide, must occupy at least 17% of the total surface.



- 2.5 In the control area, the surface taken up by grooves at least 1.8 mm deep, with a maximum angle of 60° between the blocks in section (diagram) and 2 mm wide, must occupy at least 21.5% of the total surface.
- 2.6 Minimum weight of the tyre = 9.5 kg
- 2.7 In the control area, the sum of the width of the grooves encountered by a radial line must be at least 16 mm.
- 2.8 The bridge blocks and sipes must be considered as part of the tread pattern if they are less than 2 mm.
- 2.9 At least 2 circumferential lines / Minimum total width of circumferential lines = 12 mm.
- 2.10 At all times during the rally, the tread depth of the tyres fitted on the car must not be less than 1.6 mm over at least three quarters of the tread pattern. The tyre manufacturer <u>must</u> provide visible control marks.
- 2.11 Each tyre must have a specific permanent moulded barcode number supplied by an approved FIA barcode supplier.

## **B. / TARMAC TYRE REGULATIONS**

#### **SNOW TYRES**

- SNOW tyres do not require tyre homologation (except WRC list n°1 and list n°2): grooving rate must be more than 25% (see paragraph A Art. 2.3).
- If studded tyres are allowed, regulations will be specified in the supplementary regulations of the rally.

#### C. / GRAVEL TYRE REGULATIONS

- Gravel tyres do not require tyre homologation (except WRC list n°1 and list n°2): grooving rate must be more than 25% (see paragraph A Art. 2.3).

# **APPENDIX VI**

# STANDARD ENTRY FEES, PACKAGE AND PERMANENT FIA PASSES

Fees for:	Manufacturer Teams	WRC Teams		Additional car(s) serviced in the Manufacturer area by a Manufacturer or WRC Team <sup>(1)</sup>	Support Championships (WRC 2 & WRC 3)	Tyre Manufacturers
Number of cars	2 cars	2 cars	1 car	unlimited	1 car	
Status	P1	P1	P1	P1	P3	
Registration fee	€311,510	€43,620	€21,810	-	WRC 2: €5,000 WRC 3: €2,500	
Rally Entry fee	€36,345	€13,255	€6,625	€6,625	€3,895	€6,625
Required to carry optional advertising	No	No	No	Yes, unless additional fee is paid	Yes, unless additional fee is paid	
Vehicle Plates:						
VIP (or guest)     plates (²)	10	8	4	2	1	2
Service plates ( <sup>2</sup> )	6	3	2	1	1	6
Auxiliary plates     (²)	12	6	2	2	2	8
Route Note car plates (WRC Art.11.4.1)	2	2	1	1 (for WRC car only)	-	End of stage access only
Services: (2)						
Area in Service Park ( <sup>3</sup> )	45 m x 20 m	30 m x 20 m	20 m x 20 m	10m x 20m	100 m2	Working area 65 m x 20 m Hospitality area 10 m x 20 m
Toilets at team area	2	1	1	-	-	1
WLAN or similar network	1	1	1	-	-	1
Water connection     waste removal	Centrally managed by the rally org				niser.	
Helicopter plate (non-commercial use only)	1	-	-	-	-	-
Printed material and Passes : (2)						
Regulations	10 (10)	6 (6)	3 (3)	2 (2)	2 (2)	2 (2)
Road book sets	12 (6)	6 (3)	3 (2)	3 (1)	3	5
<ul> <li>Route maps</li> </ul>	12 (6)	8 (3)	5 (2)	5 (1)	5	5
<ul> <li>Programmes</li> </ul>	12	8	4	4	5	5
Safety Plan (CD)	1	-	-	-	-	-
Team Passes	50	20	10	10	6	15
Guest Passes     Dermanant FIA	60	30	15	7	2	7
Permanent FIA Passes :						
Priority	3	2	1	-	-	3
<ul> <li>Media/PR</li> </ul>	4	2	1	-	-	3

All fees exclude local VAT.

<sup>( ) =</sup> the number of copies to be mailed/couriered to Team Manager from the total figure.

(¹) = subject to available space and the agreement of the organiser and WRC Promoter

(²) = minimum requirements – additional resources subject to negotiation between the competitor and Rally Organiser.

<sup>(3) =</sup> all space allocations in WRC Team area subject to approval by the WRC Promoter

# **APPENDIX VII**

# START LIGHT SEQUENCE

# **START PROCEDURE**

#### Countdown:

30 seconds to GO - red zone and red light

10 seconds to GO - 1 (short) beep + red zone and red light

5 seconds to GO - 1 (short) beep every sec + yellow zone and yellow light flashing

"GO" Signal: Green light + Start beep

After "GO" Signal: 20 seconds free start + green zone and green light



# **APPENDIX IX**

#### WRC RIGHTS

Any competitor entering any rally counting towards one of the FIA Rally Championships governed by these Sporting Regulations acknowledges and agrees that all rights, title and interest in connection with the corresponding FIA Rally Championship, including without limitation all copyrights, database rights, and any and all related rights and neighbouring rights, audio-visual rights, domain name rights, trade name and trademark rights including "FIA", "World Rally", "World Rally Championship", "WRC" and "FIA World Rally Championship" (and any translation or permutation thereof), together with any associated goodwill vested therein are the exclusive property of the FIA. Any use of such rights by the competitor other than for the purposes agreed by the FIA (and/or its nominee) in writing is not permitted.

Any competitor entering any rally counting towards one of the FIA Rally Championships governed by these Sporting Regulations acknowledges and agrees that the FIA (or its nominee) may create and use any recording or replication of the competitor taking part in rallies of the corresponding FIA Championship (including the image, logo, livery, colours, name, word mark and likeness of the competitor's team, car, uniforms, driver(s) and team members, as well as the name and logos of team sponsors present within competitor's livery) in any form without any need for consent, licence or payment, for any and all purposes (including marketing, advertising and public relations activities as well as any other forms of commercial messaging) that are in the interest of promoting the corresponding FIA Rally Championship. Such use shall be extended to any broadcaster, media partner, championship sponsor or licensee at the FIA's (or its nominee's) sole discretion. Such use shall include (but not be limited to) audiovisual recordings, photographs, all forms of editorial coverage, information guides, promotional items, interactive games and any item featuring the competitor alongside 2 other participants in the corresponding FIA Rally Championship. The FIA (or its nominee) shall ensure that such use shall always provide a fair, impartial and accurate representation of the competitor and not imply or suggest the competitor's endorsement of a product or service. The FIA (or its nominee) shall make reasonable efforts to adhere to relevant branding guidelines as may be issued by the competitor.